





# Aspo year 2021

#### **ASPO GROUP**

Aspo in brief	4
CEO's review	6
Strategy	8
BUSINESSES	
ESL Shipping	12
Telko	14
Leipurin	16
Kauko	18
SUSTAINABILITY	
Aspo's Sustainability Report	19
Environmental sustainability	23
Personnel	27
Governance	30
Sustainability tables	37
GOVERNANCE	
Corporate Governance	46
Board of Directors	54
Group Executive Committee	56
Subsidiaries' Boards of Directors	58
FINANCIAL STATEMENTS AND	
MANAGEMENT REPORT	59
INFORMATION FOR INVESTORS	143

Sustainable value creation

# **ASPO**

Aspo produces value by owning and developing its businesses responsibly in the long term. The target of the owned businesses is to be the market leaders in their respective fields. The businesses are responsible for their operations, customer relationships and their development, aiming to reach a leading position in sustainability. Aspo supports the success and growth of its businesses through its best capabilities. Aspo Group has business operations in 18 different countries, and it employs approximately 950 professionals.

# Net sales MEUR

**573.3** 

**36.9** 

Operating profit MEUR

944

Personnel

ESL ShippingTelko

Leipurin

The proportion of the western market in Aspo's net sales is 73% and continuosly growing

**OPERATING PROFIT** 

MEUR

PERSONNEL

SHARE OF GROUP'S

NET SALES, %

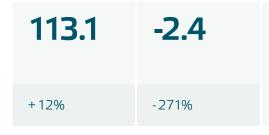
			+ 253%		
TELKO materia neighb is effici	s a leading expert and supplier of plastic raw als and industrial chemicals in Finland and poring areas. Telko's competitive advantage ient logistics, technical customer service and d deliveries directly to customer's production.	268.8	20.4	321	47%

NET SALES

MEUR

#### **LEIPURIN**®

Leipurin is a unique provider of comprehensive solutions in bakery, confectionery product and foodservice markets.



270



# Towards a new Aspo through record-high results



We are seeking an annual operating profit of 8%, and set a new target of an annual increase of 5–10% in net sales.

The year 2021 was exceptionally good for Aspo. The Group's net sales increased, reaching the pre-pandemic level, and operational profitability strengthened significantly supported by the positive general economic development. Despite the availability issues and disruptions in supply chains due to the coronavirus pandemic, we exceeded our previously set financial targets, and our comparable operating profit was record-high, driven especially by the strong development of ESL Shipping and Telko. Return on equity was above the 20% target level throughout the year.

#### **TOWARDS A COMPOUNDER PROFILE**

Aspo produces value by owning and developing its businesses responsibly in the long term. In December 2021, we published Aspo's revised strategy and its new ambitious financial targets. We aim for an annual operating profit of 8%, and set a new target of an annual increase of 5–10% in net sales. Targets for return on equity and gearing remained unchanged. The targeted growth is based not only on organic growth, but also on acquisitions and the strategic shift towards a compounder profile. Here, acquisitions are a key part of value creation, and the aim is to create growth and a steady income flow through them. Aspo will continue to pay growing dividends, while ensuring that this does not decelerate the implementation of the strategy.

#### RESPONSIBILITY GUIDES ASPO'S **BUSINESS OPERATIONS**

Responsibility is an integral part of Aspo's management system, and we have defined key environmental, social and corporate governance (ESG) themes for Aspo and its businesses. Aspo's current and potential new businesses aim to be pioneers in responsibility in their respective fields and, to support our responsibility com-

# SHARPENED STRATEGIES FOR ASPO'S BUSINESSES

In ESL Shipping's field, demand was high in all vessel categories and customer segments. According to its strategy, the company focuses on the handysize and coaster categories with the aim of strengthening its leading position as an industry partner. ESL Shipping will build a series of new highly energy-efficient electric hybrid vessels. As part of the investment, the company is investigating the possibility to lighten the balance sheet and improve profit by also engaging external investors by following the ship pooling structure. ESL Shipping's goal is to lead the way in technological solutions, responsibility, service quality, and new operating models.

In Telko's field, the strong increase in demand led to rising prices and also to availability issues. Telko's organic growth will be accelerated through structural changes. The Mentum acquisition was completed during the year, which will strengthen Telko's position in the Baltic countries. Telko will continue to focus on the value added product segment.

The pandemic had a negative impact on Leipurin's operations through such factors as restrictions. Leipurin is seeking better profitability through a separate development program aimed to modernize and harmonize the company's management system by developing its commercial ability

and the management of the supply chain. According to its revised strategy, Leipurin aims to expand its bakery business and strengthen its market position in the food industry.

For the Kauko business and Vulganus Oy, part of Leipurin, we will explore strategic options, and they have been defined as businesses outside Aspo's core operations.

#### **FOCUS ON SAFETY AND PEOPLE**

Throughout Aspo's history, bold changes and focus on people have been key characteristics of the company's operations. We will continue to foster this tradition. I would like to give my sincere thanks to Aspo's skilled employees, and our customers and partners for your hard work to ensure successful business during these exceptional circumstances. Together we can produce value – responsibly and in the long term.

I have followed the tragic events in Ukraine in shock, as the situation escalated into war as a result of the Russian military offensive. Of Aspo's businesses, Telko and Leipurin have a total of 60 employees in Ukraine, and our top priority has been to do everything we can to help our Ukrainian employees and their loved ones. Aspo's management closely monitors the development of the crisis and is actively working to mitigate its effects.

#### Rolf Jansson

Group CEO

# ASPO'S FINANCIAL TARGETS Operating profit 8% previously 6% Annual increase in net sales 5-10% new target Return on equity > 20% Net gearing < 130%

# Towards a compounder profile

Aspo produces value by owning and developing its businesses responsibly in the long term. The common goal of the owned businesses is to be the market leaders in their respective fields. The subsidiaries are responsible for their operations, customer relationships and their development, aiming to reach a leading position in sustainability in their own field. Aspo supports the success and growth of its businesses through appropriate capabilities.

Throughout Aspo's over 90-year history, courage and people have been the defining characteristics of operations. The Group is continuously investigating new possibilities for structural changes that increase the shareholder value. Such measures, which aim to produce more value, may include the acquisition or sale of companies or business functions, the listing of business functions or other market operations. Aspo Group has business operations in 18 different countries, and it employs approximately 950 professionals.

#### A DEVELOPING AND RESPONSIBLE OWNER

Aspo published its revised strategy in December 2021. Aspo aims to achieve sustainable long-term growth by re-investing received profit in productive applications and by taking steps towards a compounder profile. Here, corporate arrangements are a key part of value creation, and

the aim is to create growth and an income flow through them.

Aspo enables growth for the businesses it owns, and aims to improve their profitability and returns by developing them and ensuring steady cash flows. The goal is to assume an even more active role in structural changes – both in growth investments in the current businesses and in acquisitions. Aspo focuses especially on B-to-B industrial services, and its key clusters include logistics and trade. Investment objects are investigated systematically, and key criteria include financial results, location and growth, sustainability, people and culture, and Aspo's opportunities to have an impact on business.

The value of subsidiaries is increased both organically and through acquisitions. Typically, Aspo owns its business operations in their entirety. As an owner, it is responsible for the procurement and allocation of capital and for investments by subsidiaries. Aspo's structure also enables larger investments, which individual businesses might not be able to afford. In recent years, the largest investments have been made in shipping company operations. Telko has also completed smaller acquisitions in the Baltic and Nordic regions, and it has strengthened its position in these market areas.

#### **SUSTAINABILITY AS PART OF ASPO**

Sustainability is a key factor in guiding Aspo's management system and the process of investigating new investment objects. Aspo's businesses aim to be pioneers in sustainability in their respective fields. In support of sustainability commitments, Aspo defined new ESG targets for key parts of the Group and businesses in 2021. The key target is to reduce the emission intensity,  $\rm CO_2e$  (tn) per net sales (EUR thousand), by 30% by 2025. The current level (2020) is 0.44, while the target level (2025) is 0.30.

## ASPO'S FINANCIAL TARGETS AND FOCUSED BUSINESS PORTFOLIO

In December 2021, Aspo published new long-term financial targets:

Operating profit: 8% (previously 6%)

Annual increase in net sales: 5–10% (new target)

Return on equity: more than 20%

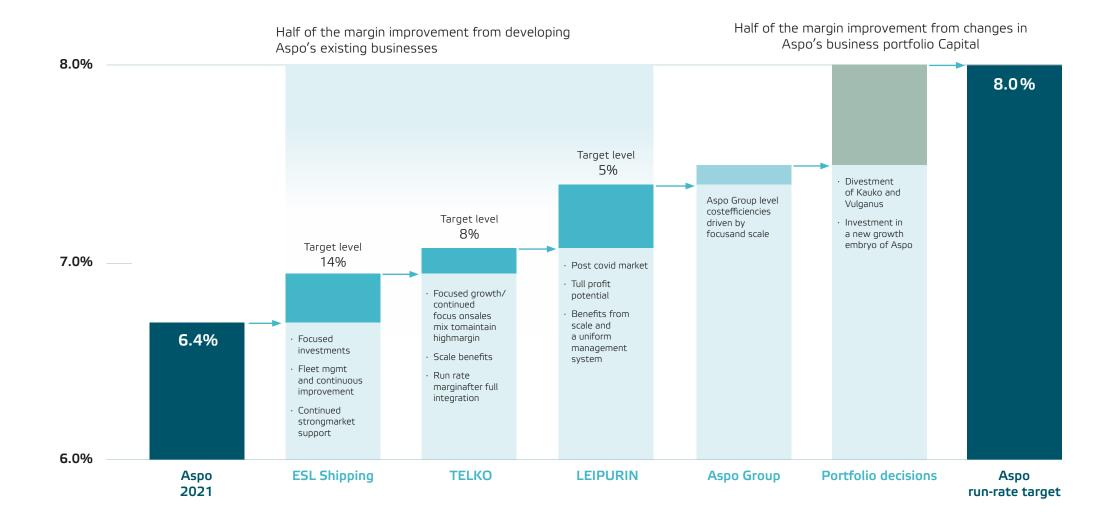
Gearing: less than 130%

The increased operating profit rate target is supported by the development of Aspo's businesses and changes in the business portfolio. The targeted growth is based not only on organic growth, but also onacquisitions and the strategic shift towards a compounder profile.

ASPO YEAR 2021 BUSINESSES SUSTAINABILITY GOVERNANCE MANAGEMENT REPORT FINANCIAL STATEMENTS INVESTOR INFORMATION ASPO'S YEAR 2021

#### BRIDGE TO REACH THE NEW EBIT TARGET LEVEL

Simulated based on outcomes of different growth and profit improvement scenarios. Shows magnitude of the different opportunity areas and how they contribute to Aspo Group level ebit-%.



Telko's organic growth will be accelerated through acquisitions, and the new target for its operating profit is 8% (previously 6%). Telko will continue to focus on the value added product segment.

**Leipurin** is seeking better profitability through a separate development program aimed to modernize and harmonize the company's management system by developing its commercial ability and the management of the supply chain. The operating profit target remains unchanged at 5%. According to its revised strategy, Leipurin aims to expand its bakery business and strengthen its market position in the food industry. Growth supports the operating profit target.

For the **Kauko** business and Vulganus Oy, part of Leipurin, we will explore strategic options, and they have been defined as businesses outside Aspo's core operations.

#### A STRONG CASH FLOW ENABLES THE **EFFECTIVE USE OF CAPITAL MARKETS**

The Group's capital efficiency is also tightly linked to the fulfillment of Aspo's strategy. Aspo has diversified its operational risks, and its high debt management capacity, supported by its strong cash flow, enables the effective use of capital markets. While interest rates have remained low, Aspo has used debt financing to accelerate its growth.

As part of its strategy, Aspo also takes care of its capital structure so that the Group can develop its businesses with no predefined schedules. Aspo must always have sufficient resources for operations and structural arrangements that produce more value.

#### **DIVIDEND POLICY**

Aspo's goal is to annually increase the amount of dividends, while leaving room for strategic investments. Dividends will be paid annually in two installments.

\*The Board of Directors proposes to the Annual Shareholders' Meeting of Aspo Plc to be held on April 6, 2022, that EUR 0.23 (0.35) per share be distributed in dividends for the 2021 financial year. In addition, the Board of Directors proposes that the Annual Shareholders' Meeting authorizes the Board of Directors to decide on another dividend distribution in the maximum amount of EUR 0.22 per share at a later time.





#### ASPO'S SUSTAINABLE VALUE CREATION MODEL

Aspo aims to achieve sustainable long-term growth by re-investing earned profits in profitable investment objects. Aspo supports the success and growth of its businesses through its best experts and capital.

Quality and client experience · Secure supplier · Trusted partner ·

**VALUE FOR CLIENTS** 

- · Profitable business
- Stock prize development
- Divided

VALUE FOR THE **ENVIRONMENT** 

- · Lowering carbon intensity
- · Environmentally-friendly technology
- Recycling and waste management









Stable and inspiring workplace · Equal opportunities for all

**VALUE FOR** THE PERSONNEL **VALUE FOR** SOCIETY

- · Financial security
- · Economic growth
- · Significant taxpayer

#### **BUSINESS MODEL**

**VALUE FOR** 

**INVESTORS** 

Aspo acts as a growth enabler for its businesses and aims to achieve sustainable long-term growth by re-investing earned profits in profitable investment objects. Sustainability drives the identification of new investment objects as an integral part of Aspo's management system.

- · Technological development
- Climate change and renewable energy
- Energy storage
- Digitalization
- · Material efficiency

#### **SOCIAL CAPITAL**

- · Investor relations
- · Stakeholder relations
- · Employer brand
- Partnerships

#### FINANCIAL CAPITAL

- · Net sales
- · Operating profit
- · Cash flow

#### NATURAL CAPITAL

- · Energy
- · Raw material

#### HUMAN

- · Personnel
- · Intellectual capital and know-how

# The leading carrier of dry bulk cargoes in the Baltic Sea region

**BUSINESSES** 

ESL Shipping's competitive edge is based on its ability to responsibly secure product and raw material transportation for industries and energy production year-round, even in difficult weather conditions. Its significant customer groups include the steel, energy and forest industries, and the food production chain. The shipping company also loads and unloads large ocean liners at sea as a special service.

ESL Shipping's vessels mainly operate in contract traffic in the Baltic Sea and in Northern Europe. Transportation operations in the Baltic North Seas are mostly based on long-term customer agreements and established customer relationships.

#### **ENVIRONMENTAL INVESTMENTS** IN VESSELS TO CONTINUE

To provide flexible and reliable services for customers, a sufficiently large and interchangeable fleet is required. At the end of 2021, ESL Shipping had 51 vessel units in use, with a deadweight tonnage of more than 473,000 tonnes. Of these vessels, 24 were wholly owned, two were minority owned, and the remaining 25 were time chartered.

To strengthen its position in the smaller vessel category, ESL Shipping's subsidiary AtoB@C ordered six next-generation electric hybrid vessels in September. The total value

of the investment is approximately EUR 70 million. More information on the vessels is provided on the next page.

During the year, the shipping company continued its environmental investments in its current fleet by docking a record number of vessels. During dockage, a ballast water treatment system was installed in all vessels, and cranes and cargo holds were maintained in addition to carrying out other technical repairs.

While the coronavirus pandemic had a smaller impact on the market situation, various restrictions on societal activities affected the shipping company's operations throughout the year. During the pandemic, special focus was placed on the success of crew changes.

#### EMISSIONS TO BE REDUCED BY 50% BY 2030

A key goal in ESL Shipping's sustainability strategy is to be a forerunner in sustainable shipping. The shipping company's target is to lead the way in technological solutions, sustainability and service quality. The most important target is to reduce the carbon intensity by 50% per ton mile by 2030 and enable carbon neutral operations by 2050.

The shipping company's roadmap for fossil-free shipping consists of three parts. Vessels and powertrain solutions, designed to be as efficient as possible, play a key part. They enable the use of various fossil-free fuel mix-

#### **KEY FIGURES**

Net sales MEUR	Operating profit MEUR	Personnel
191.4	26.8	355

tures and, for example, the use of batteries in lowering peak shaving.

Reducing emissions in shipping calls for the production of renewable fuels on an industrial scale, as their availability is very limited at present. As a result, the shipping company is preparing long-term cooperation with leading energy suppliers to offer sea transportation with even lower carbon emissions in the future.

Customers who share the common vision of low emission shipping make up the third element. The Virtual Arrival trial is a good example of this. Launched in the summer, it aims to further reduce emissions on the route between Luleå and Oxelösund (read more at page 26).

In Northern Europe, there is considerable growth in interest among customers in environmentally friendly maritime transport that produces as low carbon emissions as possible. The shipping company has significant long-term partnerships both in smaller and larger vessel categories. In addition to cargo transportation alone, these include the comprehensive planning of logistics with customers. These partnerships enable the combination of outgoing and incoming transportation for customers, which produces benefits for both parties.

# AtoB@C ordered six electric hybrid vessels

To strengthen its position in the smaller vessel category, ESL Shipping's subsidiary AtoB@C ordered six next-generation electric hybrid vessels in September 2021 from Chowgule and Company Private Limited, an Indian shipyard. These new vessels of ice class 1A are top of the line in terms of their cargo capacity, technology and innovation.

The greenhouse gas emissions of the new vessels, including  ${\rm CO}_2$  per transported unit of cargo, will be more than 50% lower than those of current vessels, which makes them the most energy-efficient in the world in their size category. The vessels' batteries, shore-side electricity solutions and electric hybrid operation enable fully emission-free and practically noiseless visits to ports. The total value of the investment is approximately EUR 70 million, and its cash flows will mainly be divided between 2023 and 2024. AtoB@C Shipping has the option to expand the order by several vessels.

The shipping company has been closely engaged in the design of the vessels and customized the vessels according to customer needs. Special attention has been paid to cargo bay arrangements and energy efficiency.

Jarmo Kuronen, who was selected as the project manager, has been involved in nearly all of the shipping company's building projects since the mid-1990s. Most recently, he supervised the building of Viikki and Haaga in China.





"We are very satisfied with this investment in new energyefficient vessels. Together with the shipbuilder Chowgule and AtoB@C Shipping, we are making sea transportation even more ecological"

**Mikki Koskinen,** Managing Director of ESL Shipping and Chairman of AtoB@C Shipping's Board of Directors



"Every building project has its own challenges. When building ships of this size, the weight of components must be addressed in detail at every stage of the project to maximize the vessels' cargo carrying capacity"

Jarmo Kuronen, Project Manager

# Leading expert in and supplier of lubricants, industrial chemicals and plastic raw materials

**BUSINESSES** 

The key target is to help the whole value chain to reduce the emission intensity. A roadmap will also be prepared for Telko's own indirect Scope 3 by 2023. For years, good governance has given Telko a competitive edge, especially in eastern markets. The goal is to reach the gold level of the EcoVadis sustainability certificate by 2023 and the platinum level by 2025 at the latest.

#### **RECORD-HIGH PROFITABILITY IN 2021**

Telko is a leading expert in and supplier of plastic raw

materials, industrial chemicals and lubricants. The com-

pany operates as a sustainable partner in the value chain,

bringing well-known international principals and customers

together. Its competitive edge is based on strong techni-

cal support, efficient logistics and local expert service both

in the east and the west. Telko has companies in Finland,

Belarus, Ukraine, Kazakhstan, Uzbekistan and China.

the Baltic countries, Scandinavia, Poland, Romania, Russia,

The significant increase in Telko's net sales in 2021 drove the company's operating profit to a record-high level. While demand remained high in all business operations, the difficult situation in availability continued to restrict the development of volumes. Prices remained high but quite stable throughout the year. In 2021, Telko continued to implement its strategy and improve its profitability. The development of profitability has been based on more efficient procurement activities and investments in technical products that produce more added value.

In 2021, Telko defined business-specific sustainability targets that are in line with Aspo's corresponding targets.

## INVESTMENTS IN GROWTH AND HIGH VALUE ADDED PRODUCTS

At the end of 2021, Aspo announced that Telko would acquire all shares of Mentum AS, which is an Estonian strategic partner of Castrol. It distributes high-quality lubricants for the automotive, industrial, and marine businesses in the Baltic region. The transaction will increase Telko's annual net sales by roughly 10 million Euros.

Telko strictly complies with all environmental and safety regulations and invests heavily in environmentally friendly, alternative plastic raw materials. The industry that uses plastic raw materials is looking for alternatives to traditional raw materials and is working to find more environmentally friendly solutions. The largest raw material producers

#### **KEY FIGURES**


Net sales MEUR	Operating profit MEUR	Personnel
<b>268.8</b> + 19.5%	<b>20.4</b> +62%	321

invest heavily in bio-based or biodegradable materials in their product development.

#### **UNCERTAINTY IN THE OUTLOOK**

There are significant uncertainties in Telko's near-term outlook. The war in Ukraine and its consequences are complicating Telko's business. The true extent and duration of the effects will not be known until later. Availability and logistics problems affecting the raw material market are expected to continue at least during the first half of the year. This is reflected above all in the challenges facing Asian imports, but also in the continuing bottlenecks in intra-European logistics chains. Certain Telko customer groups suffer from production difficulties due to the availability issues of raw materials and components independent of Telko. This has an indirect effect on the demand for Telko's products.

Demand for the products is expected to remain good on a general level. The high price of energy and crude oil keep the price level of raw materials high for their part. In line with its strategy, Telko strives for finding acquisition targets in the Western markets that will accelerate to meet the strategic targets set for Telko.



BUSINESS CASE

# Telko's employees are engaged and proud of their work



"Our sales team consists of very experienced sales professionals, so guidance and support are always available for sure. Our way of working is well described by equality, and we want to be together as a team more. We have an excellent spirit of working together to achieve our common goals."

#### Teemu Mikkola Business Line Director, Industrial Lubricants

#### STARTING POINT

During 2021, Telko renewed its organizational structure completely to be a stronger partner for its customers and principals, and to give stronger and more unified support to its employees. Country organizations were disbanded, and international business lines and support functions supporting them were created.

An annual employee survey was conducted in June 2021. The survey confirmed that Telko's employees are committed and proud of their work, even during the changes. The People Power rating of the personnel survey was AAA. The result is excellent. The response rate to the survey was good, 84%.

#### WHAT DID WE DO?

Above all, Telko is an expert organization. Telko has no factories or production. Our ability to create added value is based entirely on the people of Telko and their professional skills. That is why it is critical for Telko to enable passionate doing and invest in the competence development. Significantly improved financial result and positive feedback from our employees confirm that we are on the right track.

The survey shows that the people in Telko feel that the working atmosphere is relaxed and positive. Our employees experience is that we genuinely care about their well-being and competence. The key strengths of Telko's managers are fairness, listening to our employees and a positive attitude towards new ideas. Our employees find their work meaningful and feel that they are valued and treated equally.

The results are strong and consistent across all our operations and in all countries we operate. In Finland, we have also received recognition for this. In 2021, we achieved the award for the Most Inspiring Workplaces in Finland, which shows both the great dedication of the employees and the development of the company's operations.

There is also always room for improvement. In the future, we will pay more attention to the stress caused by work and changes, and how our people recover from that, even though the workload is considered to be reasonable. According to the survey, our personnel has adapted well to the changes caused by the pandemic.

#### **HOW DO WE PROCEED FROM HERE?**

Telko's competitive edge comes from our skilled, motivated and committed personnel. To succeed, it is critical that every Telko employee understands our strategy, and their own role in implementing it. As a result, the organization is quite self-guided. We actively support and encourage employees at all levels to develop and hold on to their expertise. The development of competence and leadership are always in line with Telko's values and our business needs and goals. Defining these development needs is part of Telko's key People processes and practices.

**BUSINESSES** 

# Towards full potential

Leipurin is a wholesaler specializing in bakery, food industry and foodservice solutions. Leipurin's business operations consist of selling raw materials and machinery to bakeries and other food industry. The solutions offered by the bakery business comprise raw materials, recipes, product range development, training, and foodservice and food businesses. Leipurin uses leading international producers and manufacturers as its raw material and machinery supply partners. Leipurin's operations have been divided into three market areas: Finland, the Baltic region, and East.

#### LEIPURIN'S STRATEGY SHARPENED

During the second quarter of 2021, Leipurin launched a profitability program focused on sustainability and a goaldriven approach, modernizing commercial operations, developing category management, benefits of scale, and evaluating and identifying structural scenarios to advance growth. Leipurin's strategy was sharpened in 2021. Growth is sought from the emerging markets for plantbased food products and by concentrating more strongly on the bakery business, which is part of Leipurin's core

competence. The aim is to make the food industry another cornerstone for Leipurin's growth.

During 2021, Leipurin defined new sustainability targets that are in line with Aspo's sustainability themes. The five pillars of Leipurin's sustainability cover the entire food chain, from nature and fields all the way to consumers' tables.

#### THE SECOND YEAR TROUBLED BY THE PANDEMIC

Leipurin has produced stable net sales throughout its history and various economic cycles, but the coronavirus pandemic reduced demand in the Baltic region and in eastern markets in 2021. The restrictions imposed on bakeries and the food sector had a significant negative impact on Leipurin's all operations. Despite the unstable markets, Leipurin was able to maintain a high operating capacity during the pandemic, and there were no significant disruptions in the supply chain. Signs of market recovery started to appear towards the end of the year, and Leipurin continues to maintain a strong position in the markets of industrial bakeries in Finland, Russia and the Baltic region.

#### **KEY FIGURES**

Net sales MEUR	Operating profit MEUR	Personnel
113.1	-2.4	270

#### MARKETS EXPECTED TO RECOVER

Coronavirus restrictions vary in Leipurin's operating countries. The markets and the situation involving Leipurin's customers are expected to return to normal if restrictions are lifted favorably in the future. While demand in domestic markets will recover, the impact of the lack of tourism will have a negative impact in the Baltic region and Finland, in particular. The impact of the pandemic and extreme weather conditions on global supply chains will be emphasized, affecting the availability of certain raw materials and general delivery times. Raw material prices are increasing rapidly.

This report describes the situation at the end of 2021. The impact of the crisis in Ukraine on Leipurin's business is not assessed here.

# Vegan products continued their rapid growth



#### POPULARITY OF VEGAN PRODUCTS ON THE RISE

Half of the most popular Leipurin new products are suitable for vegan diets. This figure is in line with a broader market trend, of which the Kehittyvä Elintarvike magazine published our trend article in the fall. Consumer behavior has changed, and consumers' demand for plant-based products is often driven by a healthy and diversified diet and environmental issues. According to Finnish Bread Information's consumer survey, as many as 30% of all Finns have replaced animal-based products with products made from oats.

Customers' purchasing behavior and changes in consumer markets inspire us food industry companies and act as drivers of development. We have analyzed the past year's logistics and sales data: What new products did Leipurin's corporate customers order the most in 2021.

#### THE MOST POPULAR NEW LEIPURIN PRODUCTS IN 2021




**Sprouted grains**, also having a visible role in the Leipurin webinar in February 2021, found their way to the list of popular products. Sprouted grains can be added directly to dough, they maintain their nutritional values, and they taste delicious. Uotilan Leipomo is one of the bakeries that have agilely developed new bakery products and made them available to consumers in the markets. Superi 100% Kaura and Superi 100% Ruis oat and rye bread products include sprouted oat and rye grains.



The vegan shortcrust pastry has increased in popularity.

**Ease and delicious taste** are strongly rising themes. The list of the most popular products includes easy-to-use frozen products, such as Pielisen piirakka pies, pretzels, gluten-free products and packaging that offers ease to customers and improves product safety.

# A specialist in demanding work environments



Kauko is a specialist in demanding work environments, building smart device, application and service packages that ensure effective and seamless daily activities for employees, also in challenging working conditions. Together with the best companies in different fields, Kauko develops new sustainable ways of working for top professionals. Kauko makes devices, applications and services speak the language of goal-driven and efficient work.

#### ASPO SEEKS A NEW OWNER FOR KAUKO

Aspo has defined Kauko as a non-core business for Aspo. Kauko is fairly limited in size compared to Aspo's key businesses.

Kauko's goodwill underwent impairment testing during the strategy process, and strategy figures were found to generate lower cash flow than previously estimated. This can be explained by Kauko's low profitability following the peak in 2020, which was driven by business operations associated with the coronavirus pandemic. In Q3, an impairment loss of EUR 3.4 million was recognized on Kauko's goodwill. At Aspo, Kauko was reported as part of the Telko segment until Q3/2021. In 2021 financial statements Kauko is reported as a discontinued operation.

# Aspo sustainability report 2021

Socially, financially and environmentally sustainable business is a requirement for creating long-term value. A responsibly led growing company can create jobs, tax revenues and wellbeing.



# Sustainable value creation

During 2021, Aspo completed a large-scale process to set sustainability targets for each business.









In 2020, Aspo's Board of Directors set an ambitious goal, according to which Aspo's businesses aim to be forerunners in sustainability in their respective sectors. Sustainability is also a key factor in guiding Aspo's management system and the process of investigating new investment objects.

Aspo's different businesses partly have highly different focus areas in their sustainability. ESL Shipping has actively reduced its environmental footprint by minimizing its fleet's emissions and energy consumption. Product safety is essential for Telko, which acts as a link between industrial customers and international raw material manufacturers. The operations of Leipurin focus on product safety, and the reduction of waste and wastage.

During 2021, Aspo completed a large-scale process to set sustainability targets for each business. Because the Aspo's businesses differ from one another, fairly significantly in places, the target setting process included exhaustive business-specific materiality assessments, stakeholder interviews and benchmark analyses.







The UN's Sustainable Development Goals that have been defined to be the most significant for Aspo and as goals on which Aspo can have the most impact.

Aspo and its businesses share the following sustainability commitments:

- Growing business while lowering pressure to the environment
- Improving the Aspo experience for people in our value chain
- Driving sound governance practices at all levels

To support these sustainability commitments, Aspo defined new environmental, social and corporate governance (ESG) targets for significant parts of sustainability in the Group and its businesses, and published them at the Aspo Capital Markets Day in December 2021. In addition to this Sustainability Report, ESL Shipping, Telko and Leipurin will also publish their own sustainability reports during 2022, reviewing the long-term targets of each business in more detail and discussing their progress in sustainability in 2021.

In addition to setting the sustainability targets, Aspo started, during 2021, to investigate the impact of the EU's classification system for environmentally sustainable economic activities (EU taxonomy) on the Group's businesses and reporting practices. The percentage of Aspo's operations eligible for the EU taxonomy from net sales, investments, and operating expenses is presented in the tables of this report.

Since 2018, Aspo has been a member of the UN's Global Compact initiative, and the Group's operations are steered by the ten Global Compact principles related to human rights, working life principles, the environment and the prevention of corruption. Every year, Aspo reports the fulfillment of the Global Compact principles as part of this account of non-financial information in accordance with the requirements set out in the Finnish Accounting Act and EU Directive 2014/95/EU. The Board of Directors of Aspo approves and signs this information annually when approving the financial statements.

This Sustainability Report also describes in more detail how Aspo's new sustainability targets are linked to the UN's Sustainable Development Goals (SDGs) that aim to eradicate extreme poverty and promote sustainable development, while taking into account the environment, economy and people, equally and globally.

#### CONTINUOUS DEVELOPMENT **OF SUSTAINABILITY**

The implementation and development of Aspo's sustainability program will continue on many fronts in 2022: for example, we will prepare a new sustainability policy as part of Aspo's management system, further strengthen the integration of sustainability into decision making at Aspo and in its businesses, develop reporting and monitoring tools for our sustainability targets, and continue the investigations related to the EU taxonomy. We will also engage in closer cooperation with Aspo's portfolio companies with regard to our sustainability goals. The ESG targets will also become part of remuneration at Aspo in 2022.

Helsinki, February 16, 2022

Aspo Plc

**Board of Directors** 

CEO

#### SUSTAINABILITY

# Aspo Group key sustainability themes

OUR AMBITION	Aspo portfolio companies aim to be sustainability forerunners in their industries						
OUR COMMITMENTS/ KEY FOCUS AREAS	lowerin	g our ss while g pressure to vironment			govern	sound ance es at all	
	(CO)	To reduce emission intensity		Ensuring employee safety		Sound governance practices	
MATERIAL THEMES FOR ALL BUSINESSES	-	Driving sustainable innovations		Improving the employee, customer and principal experience		Thorough risk management	
		Improving recycling and waste management	<b>₩</b>	Enhancing product and service quality	**	Continuous development of the Sustainability program	

# Aiming to reduce emission intensity

For Aspo, environmental responsibility means choices and concrete actions for the good of the environment in all its businesses. Growing our business while lowering pressure to the environment, is the key theme related to Aspo's environmental responsibility.



#### LOWERING CARBON INTENSITY

CO₂e (tn) / Net sales (t€)

Target 2025	Total 2021	2020	Notable	SDG
0.30	0.42	0.44	In 2021, carbon intensity improved due to the growth of the businesses and operational efficiency of ESL Shipping.	13 ather

#### **DRIVING SUSTAINABLE INNOVATIONS**

Business specific development of sustainable innovations.



#### IMPROVING RECYCLING AND WASTE MANAGEMENT

Business-specific targets have been set for recycling and waste management.



Actions and choices are supported by the shared sustainability targets set by the Group for all subsidiaries, in addition to which significant sustainability goals have been set for each business. The key goal related to the Group's environmental responsibility is to reduce the emission intensity, CO<sub>2</sub>e (tn) per net sales (EUR thousand), by 30% by 2025. In 2021, the emission intensity improved, being 0.42 (0.44 in 2020). This positive trend resulted particularly from the growing businesses and ESL Shipping's operational efficiency and transport structure.

# INVESTMENTS FOR THE GOOD OF THE ENVIRONMENT

In 2021, ESL Shipping announced its plans to build a series of six highly energy efficient electric hybrid vessels to strengthen its leading position in the sector. The new vessels of ice class 1A will be top of the line in terms of their cargo capacity, technology and innovation. The greenhouse gas emissions of the new vessels, including  $\rm CO_2$  per transported unit of cargo, will be more than 50% lower than those of current vessels, which makes them the most efficient in the world in their size category. The vessels' batteries, shore-side electricity solutions and hybrid operations enable wholly emission- and noise-free visits to ports. The vessels can also arrive at and depart from ports with electric power alone. ESL Shipping's long-term goal is to halve its carbon dioxide emissions per transportation unit by the end of the decade.

In Northern Europe, there continues to be considerable growth in interest among customers in environmentally friendly maritime transport that produces as low carbon emissions as possible. In addition to ESL Shipping's investments in new highly environmentally friendly vessels, the

ESL Shipping is preparing long-term cooperation with leading energy suppliers to offer sea transportation with even lower carbon emissions in the future.

shipping company is preparing long-term cooperation with leading energy suppliers to provide sea transportation with even lower carbon emissions, and even fossil-free transportation, in the future.

In 2021, the installation of the ballast water treatment systems required by new environmental regulations on ESL Shipping's vessels continued, and it will also continue in 2022. The purpose of these treatment systems is to prevent alien plant and animal species from accessing new living environments through ballast water. After the dockages planned for 2022, all vessels owned by ESL Shipping

will be equipped with ballast systems that meet new environmental regulations.

#### IMPACT ON THE WHOLE SUPPLY CHAIN

The largest environmental impact of Leipurin and Telko, which operate in the fields of trade and logistics, come from elsewhere in the supply chain. As defined by Aspo's Board of Directors, the goal of these companies is to be the best and the most responsible partners for their customers and principals in their respective fields and to reduce emissions in the entire supply chain through their expertise. In the next few years, we aim to understand the environmental impact of our entire supply chain even better.

Telko is playing its part in improving the circular economy involving plastics and is providing its customers with environmentally sustainable solutions. For example, Telko was the first Finnish distributor to receive the ISCC Plus certificate. ISCC Plus is a certificate granted for bio-based plastics. Accordingly, Telko can provide plastic raw materials produced in line with mass balance principles for its customers.

The goal of Leipurin is to reduce its environmental footprint especially by minimizing food waste and the volume of waste. Food waste comes from the disposal of product batches that have expired in warehouses, packages broken due to improper handling and the delivery of incorrect product batches to customers. Leipurin has significantly reduced its waste in recent years. This has been possible, for example, by improving the efficiency of procure-

ment activities and holding monthly meetings between procurement, sales and quality. These helped to accelerate the storage turnover rate. In addition, the utilization of waste has been increased by raising the amount of waste used as feed and recycled waste.

#### FOCUS ON THE MANAGEMENT OF ENVIRONMENTAL RISKS

Aspo has classified environmental damage resulting from its operations and especially from fuel processing in the shipping company's operations and the practices of its partners, for example, in the transport and storage of chemicals as significant risks associated with the environment. Changing regulations, such as stricter environmental laws, any changes in energy policies and the development of fuel taxation, can also have a significant impact on operating conditions and costs. Aspo actively monitors the regulatory situation and aims to develop its operations cost-effectively and at the correct time so that it can keep any investment needs resulting from changing regulations under control. The investigation of the EU's classification system for environmentally sustainable economic activities (EU taxonomy) on the Group's businesses and reporting practices started in 2021 and will continue in 2022.

Aspo prepares for and controls risks through productive environmental management. For example, ESL Shipping has its own environmental management system, certified by ISO 140001. In 2021, ESL Shipping registered three (2020: 3) minor oil spills. As a result of these incidents, roughly 50 liters of oil were released into the environment. These were handled properly and resulted in no consequences from the authorities.

In order to address environmental aspects in supply chains, Aspo has prepared the Supplier Code of Conduct. Aspo's reputation as a sustainable conglomerate that attends to its environmental impact is an important competitive factor for Aspo. After all, environmental issues are valuable to customers and other stakeholders.

# Virtual Arrival reduces emissions in shipping



Due to charterparty clauses used commonly in sea transportation, ships have normally sailed at their service speed to arrive at their destination port so that the counting of the unloading time defined in the charterparty can start.

To reduce transportation emissions, ESL Shipping, steel producer SSAB and the Port of Oxelösund started the Virtual Arrival trial on the route between Luleå and Oxelösund last summer. The experiences of Virtual Arrival have been positive, and the trial has resulted in reductions in consumption and emissions.

The idea of Virtual Arrival is to reduce a ship's speed if it is known that its berth at the port will not be available upon arrival. Regardless of the actual arrival time, a ship's position in the port's line-up is determined based on the arrival time calculated using the normal service speed.

In addition to environmental benefits, Virtual Arrival provides ports with better opportunities to set more reliable schedules and use resources more effectively. When schedules are better known, workday planning on board ships will be easier as well.




"We are glad that the pilot phase has already generated a lot of interest among other customers as well. We hope to expand the use of Virtual Arrival, as it benefits all parties and we can reduce emissions simply by changing existing practices.

#### Kirsi Ylärinne

Operations Director, ESL Shipping

### Personnel and customers at the core

Throughout its long history, major transformations and focus on people have been key characteristics of Aspo's operations. The engagement of employees and wellbeing at work comprise one of the most significant areas of sustainability in Aspo Group.



#### **ENSURING EMPLOYEE SAFETY**

Lost Time Injury Frequency Rate (LTIFR)

Target 2022	2021	2020	Note	SDG
7.0	8.8	8.5	Accident rates are low. Each individual accident significantly affects the LTIFR figure.	3 AND WELL-STAND

#### IMPROVING THE EMPLOYEE, CUSTOMER AND PRINCIPAL EXPERIENCE

Employee satisfaction is measured by the People Power index

Target 2022	2021	Note	SDG
AA+	AA+	Aspo was recognized as one of the most inspiring work- places in Finland in 2021 in Eezy Flow's People Power survey.	8 DECEMBER AND DECEMBER

#### PRODUCT AND SERVICE QUALITY

Business-specific targets have been set to ensure the quality of products and services. The net promoter score is used in each business.



Aspo is committed to respecting internationally accepted human rights as defined in the Universal Declaration of Human Rights and the UN Guiding Principles on Business and Human Rights. We reject any discrimination based on education, competence, position, personality, way of life, work experience, ethnic origin, religion, gender, sexual orientation, age, nationality, abilities or other qualities.

The most significant social risks are associated with occupational safety and health, and the availability and commitment of the personnel. At Aspo, work environments range from cargo vessels to chemical warehouses, and specific focus is placed on safety guidelines and training in different businesses. The goal is that there are zero occupational accidents.

The purpose of occupational safety and health is to maintain the physical and psychological working ability of the personnel and thus their high quality of life. In Finland, occupational safety and health matters are handled at a Group level by the occupational safety and health committee. The committee had two meetings in 2021 (two meetings in 2020). In addition, meetings were held in different work locations. Each ESL Shipping vessel has an occupational safety and health committee which covers the entire crew and meets four times a year. During 2021, ESL Shipping discovered one incident (two incidents in 2020) where the shipping company's substance abuse policy was violated. This incident did not endanger maritime safety, and the company reacted to the violation by taking appropriate action as required by the company's safety policy and collective agreement. To ensure safety, ESL Shipping monitors any substance abuse by its employees through unannounced control tests. In 2021, these tests showed no violations.

In the spring of 2021, a tragic accident took place on board an ESL Shipping's vessel, with one crew member passing away due to injuries inflicted while maintaining cargo bay doors. The causes of the accident were carefully assessed. In order to develop the safety culture further, co-operation was initiated with an external partner. In the new model, the trainer tours the vessels to ensure that they are operating in accordance with the safety management system, while providing safety training and refresher courses for the crew. In addition, AtoB@C Shipping hired its own quality inspector. The inspector's task is to visit the vessels regularly and to ensure that they meet the requirements, including those relating to safety culture and technical quality. With regular inspections, the chances of tackling potential problems, including on time-chartered ships, are now significantly better.

#### THE CORONAVIRUS PANDEMIC CONTINUED TO CHANGE THE WORK ENVIRONMENT

In 2021, the global coronavirus pandemic continued to have a significant impact on Aspo's operations in all its locations, and protecting the health of the personnel and other stakeholders remained the Group's top priority. Apart from ESL Shipping's maritime crew, almost all of the Group's employees have mainly worked remotely since the first stages of the pandemic. The transition to remote working and the adoption of new tools and ways of working went very smoothly. The coronavirus pandemic continued to have a particularly significant impact on crew changes, maintenance and spare parts deliveries on ESL Shipping's vessels due to insufficient flight connections and various travel restrictions. Preventive measures for protecting crew members' health security, including advance testing and guarantine arrangements, continued throughout the year.

Aspo regularly assesses the satisfaction of employees with their own tasks, the quality of management, and Aspo as an employer by conducting an annual atmosphere survey. In 2021, Aspo started to use the People Power index, a new method of measuring job satisfaction, and it was included in the Group's sustainability goals. The entire Group achieved the targeted AA+ rating in 2021 which indicates that job satisfaction has remained very high despite the challenges caused by the pandemic in the working environment.

In addition to employees, Aspo Group also monitors the satisfaction of other stakeholders actively, and it has set business-specific goals to ensure the quality of products and services. The net promoter score will be introduced in all businesses.

# Sustainability and work safety at Leipurin



Leipurin has defined five cornerstones of sustainability, one of which is caring about people. It includes the following areas: occupational healthcare, work safety and wellbeing at work; diversity and engagement; and caring about people throughout the food chain.

In 2021, Leipurin focused on the fundamentals in its operations. To protect the safety of its employees in all operating countries, Leipurin adopted a whole new way of monitoring and reporting safety observations and accidents. Leipurin's management team will monitor the development of the situation on a monthly basis and will increase safety awareness. We will make sure that we can learn from one another and take action before anything happens. Our goal is to constantly improve safety awareness. In 2021, Leipurin's Lost Time Injury Frequency (LTIF) improved significantly from 2020. No accidents leading to absences (LTIF-1) took place in 2021. There were three accidents that did not result in any absences (LTIF-2). In

2020, the corresponding figures were one (LTIF-1) and four (LTIF-2).

In 2021, Leipurin also conducted a new personnel survey to obtain a new benchmark for evaluating employees' engagement, motivation and experiences of fairness. The survey results showed that Leipurin is at a good level and above the global standard. Our People Power index is AA+, also above the general standard. We are also satisfied that the claims receiving the highest scores were "our company supports wellbeing" and "our company treats employees fairly and equally". On the basis of the survey, all of Leipurin's operating countries and units prepared their own action plans. The fulfilment of the plans will be monitored actively, and the next personnel survey will be conducted in 2022.

The coronavirus pandemic set particular challenges in 2021, causing numerous restrictions and affecting work safety and engagement. Separate special regulations have

been prepared in every Leipurin operating country, and they have been revised according to country-specific restrictions. In 2021, the majority of our employees mainly worked from home. Supervisors maintained contact with their employees and monitored the wellbeing of their team members through Teams and by email and telephone. In Finland, Leipurin established a team to develop a hybrid work model for the personnel, and the results of its work were used in all our operating countries.

Leipurin applies zero tolerance to human rights violations in its operations and in its supply chain. In addition, Leipurin contributes to the development of the entire food chain by making healthy products that are also better for the environment. Our webinars are a good example of a dialogue on healthy options with our suppliers and customers.

# A responsible partner and employer

Good governance is a key part of sustainability at Aspo. Aspo's Code of Conduct defines a common set of rules for sustainable business in all the Group's businesses.



#### **SOUND GOVERNANCE PRACTICES**

% of Aspo's personnel who completed the Code of Conduct & Compliance trainings

Target 2022	2021	2020	Note	SDG
98%	88%	94%	Code of Conduct & Compliance trainings to be renewed in 2022.	8 DECOMPLICATION

#### THOROUGH RISK MANAGEMENT

Further development of systematic risk management process together with portfolio companies

#### CONTINOUS DEVELOPMENT OF THE SUSTAINABILITY PROGRAM

Integration of ESG targets to personnel incentive system groupwide in 2022

Aspo's Code of Conduct, and HR management and development principles guide the Group's operations as a responsible employer. Aspo respects the freedom of association of employees and complies with local laws in each operating country. In emerging markets, in particular, Aspo aims to lead the way and spread sustainable operating methods.

Each of Aspo's businesses is committed to complying with key agreements and regulations in their respective sectors. For example, Telko complies, in all its operations, with the EU's REACH regulations that maximize chemical safety, as well as the ethical and business principles of FECC, the European Association of Chemical Distributors.

As an international company, Aspo also operates in countries in which corruption is common. According to Transparency International, these include Russia and Ukraine. Aspo's

Code of Conduct absolutely prohibits corruption and bribery in all their forms. Aspo's Compliance and Code of Conduct training includes anti-corruption issues and provides guidance for identifying any suspicious situations and practices considered unethical. In 2021, 89% of the Group's employees completed Code of Conduct training and 88% completed Compliance training. Aspo's goal is that all of the Group's personnel complete the training every year. Aspo's businesses are also monitoring sector-specific regulations and Telko, for example, uses more detailed guidelines for bribery, and it complies with the FECC's Code of Conduct. In addition, ESL Shipping and Telko apply risk assessments to their suppliers. Leipurin's objective is, through its new quality management system, to further

clarify its supplier criteria related to anti-corruption and anti-bribery.

The key tool in the prevention of corruption and bribery is the responsible management of the supply chain. To ensure appropriate operating methods, Aspo's businesses monitor compliance with the Supplier Code of Conduct in various ways. For example, specific responsibility audits have been conducted at Telko since 2019. Warehouse audits conducted in partners' facilities are also part of Telko's toolkit to verify the compliance of its supply chain with regulations. In addition to on-site audits, a larger group of suppliers is monitored through self-assessment. Significant numbers of the partners of ESL Shipping, Telko and Leipurin are important international companies, with which each of these businesses have been engaged


in long-term cooperation and which have their own stabilized processes for the responsible management of supply chains. Aspo's Internal Audit and Legal Affairs departments also conduct audits within all businesses in accordance with annual plans.

ASPO'S YEAR 2021

Since 2020, Aspo has been using a fully anonymous whistleblowing channel maintained by an external party. The system makes the processing of reported cases more effective and guarantees the anonymous and encrypted exchange of messages with the person who reported each case. Through the service, employees can express their concerns over anything that is non-compliant with Aspo Group's values or Code of Conduct and may have serious consequences for our organization or individuals. Reports are forwarded to the whistleblowing channel team, led by

#### SUSTAINABILITY TO FORM AN INTEGRAL PART OF OUR ACQUISITION PROCESS AND OWNERSHIP AGENDA

	TARGET MAPPING	ACQUISITION PROCESS	OWNERSHIP
OUR APPROACH	We evaluate potential targets based on financial performance and strategic fit  Sustainability forms an integral part of the strategic fit –evaluation	We deepen our understanding of the financial performance and strategic direction Sustainability is evaluated both in terms of evaluating  Target performance across Aspo's key sustainability themes  Impact on Aspo's opportunity to reach set KPI targets The evaluation may result in us not investing in a company	We develop a sustainability strategy, incl. priority areas, together with the acquired company  We set targets, define key actions, and monitor results – we provide active support from the group where needed  We are committed to progress reporting to Aspo board and shareholders



the Group's Director of Legal Affairs. Reports are processed in accordance with a fixed process and forwarded to Aspo's Board of Directors, which will also process them if necessary. Employees are notified of the whistleblowing channel, for example, in conjunction with Code of Conduct training. A total of nine reports were submitted through the whistleblowing channel in 2021. These reports were processed and responded to in accordance with Aspo Group's processes. The reports were mainly related to minor violations of internal policies. No new cases of fraud were discovered in Aspo's businesses in the investigations conducted, and no confirmed violations related to corruption or bribery were reported through Aspo's whistleblowing channel. In 2019, misuse was suspected in relation to cargo prices of transportation services used by Leipurin in Lithuania, and the legal action taken in 2020 as a result of the case is still in progress.

Aspo also has a broad impact on the communities in which it operates. For example, ESL Shipping is a significant organizer of maritime transport and plays a key role in Finland's emergency supply, because maritime transport accounts for 80% of Finland's imports and 90% of its exports. In the event of a crisis, vessels operating under the Finnish flag safeguard connections to other countries.

Sustainability plays a significant part in structural arrangements and in identifying potential targets for business acquisitions. In Aspo's strategy, corporate arrangements are a key part of value creation, and the aim is to create growth and an income flow through them. Sustainability is a key factor in quiding Aspo's management system and the process of investigating new investment objects.

In 2021, Nasdaq designated Aspo as a Nasdaq ESG Transparency Partner. The recognition is given to companies that communicate ESG themes related to sustainability transparently to their customers and investors.

The development of sustainability is a never-ending process, and we will continue to advance Aspo's sustainability program on many fronts in 2022. For example, we will prepare a new sustainability policy as part of Aspo's management system, further strengthen the integration of sustainability into decision making at Aspo and in its businesses, develop reporting and monitoring tools for our sustainability goals, and continue the investigations related to the EU taxonomy. In addition, we will engage in closer cooperation with Aspo's portfolio companies with regard to our sustainability goals and integrate the ESG goals as part of remuneration at Aspo.

Aspo Group aims to operate reliably and consistently in all countries. Besides service capabilities, Telko has worked several years to establish high level of compliance processes in all Eastern organizations. Especially in Eastern market, this has brought competitive edge against Telko's competitors. Telko has become one of the leading companies in distribution also in Central Asian markets. Telko's team has great commitment and capabilities to support customers in their product development. Telko's partners, who trust Telko to distribute their world-class products, rely on our sales, technical service and supply chain operations run by professionals trained in compliance.



"We at Telko are proud of high standards and processes of compliance which strengthen our relationships towards our Partners and Customers."

#### Petteri Martikainen

Vice President of Plastics, Telko Oy



"TELKO is a key partner for Avient with a long history of fruitful collaboration. We value especially their uncompromising dedication towards sustainability which for us is a key decision criteria when choosing partners."

#### Michael Thiessenhusen

Director of Sales & Regional Key Accounts Europe, Avient

Telko East is constantly developing its compliance system using the best legal and compliance practices on the market. One of the key components of Telko compliance system is thorough KYC (Know Your Counterparty) check of 100 % of our counterparties based on the risk-oriented approach.

# Implementation of KYC Policy in Telko East aims to achieve, among others, the following purposes:

- Strengthen the Company's reputation by applying best practices when working with Counterparties and ensuring transparency in the selection of Counterparties by the Company;
- Strengthening the Company's reputation by applying best practices when working with Counterparties and ensuring transparency in the selection of Counterparties by the Company;
- Preventing tax risks for the Company, including those related to the rejection by tax authorities of input VAT credit due to the failure to exercise due diligence and selection of bad faith Counterparty

Telko East thoroughly checks all counterparties on all possible sanctions risks using modern and effective tools – Dow Jones Risk & Compliance System. No transactions are allowed before sanctions risk due diligence is finished. Moreover, thousands of Telko's existing counterparties are automatically screened 24/7 on all possible sanctions risks which may suddenly arise due to constantly changing sanctions regimes in the modern world.

Aspo's businesses aim to be forerunners in sustainability in their respective sectors. Because Aspo's businesses differ from one another, fairly significantly in places, each business has set their own long-term sustainability targets. ESL Shipping, Telko and Leipurin will also publish their own sustainability reports during 2022, reviewing the long-term targets of each business in more detail and discussing their progress in sustainability work in 2021.

#### ESL SHIPPING

	Growing our business while lowering the pressure to the environment	Improving the Aspo experience for people in our value chain	Driving sound governance practices at all levels
GOALS	<ul> <li>-50% of CO<sub>2</sub> by 2030,</li> <li>Net zero operations by 2050</li> <li>We work with the ports to minimise the amount of grey water and hold washing water to the sea</li> <li>We commit to Science Based Targets Initiative by the end of 2023</li> </ul>	<ul> <li>We provide a safe and healthy place to work</li> <li>We provide first-class service to our customers</li> <li>We treat everyone equally</li> </ul>	<ul> <li>We conduct ethically in line with applicable law and standards and expect the same from our counterparties</li> <li>Incorporation of climate change mitigation into the incentive system for personnel and management</li> </ul>
SELECTED KPIS & TARGETS	Scope 1 CO <sub>2</sub> -emissions in total 2050: Net zero CO <sub>2</sub> emission operations  Scope 1 CO <sub>2</sub> -emissions per ton-mile 2030: 50% lower carbon intensity per ton-mile compared to 2008 and respective vessel class  Percentage of grey water pumped to shore reception facility Target 2025: 50%  Target 2030: 100%	LTIFR Includes all incidents, per 1,000,000 working hours Target: Zero	Percentage of employees who have completed Compliance and Code of Conduct training  Target: 100%

#### • TELKO

	Growing our business while lowering the pressure to the environment	Improving the Aspo experience for people in our value chain	Driving sound governance practices at all levels
GOALS	Lowering carbon intensity  Driving sustainable innovations  Improving recycling and waste management	Ensuring employee safety Improving the employee, customer and principal experience	Sound governance practices  Continuous development of the Sustainability program
SELECTED KPIS & TARGETS	Scope 3: create a road map and KPIs for reducing $\mathrm{CO}_2$ emissions in Telko transports by 2023   Create targets and KPIs for hand print improvement by 2025   KPI: Raw material waste %   Target: under industry average	Lost time incident rate  Target: zero  Employee satisfaction survey  Target: maintaining AA+  Customer Satisfaction, NPS  Target: continuous improvement	<ul> <li>Completion of Code of Conduct &amp; Compliance training</li> <li>Target: 100% of employees with min. 3 months employment complete training yearly</li> <li>EcoVadis score.</li> <li>Target: EcoVadis gold level by 2023 and Platinum level by 2025</li> </ul>

#### • LEIPURIN

	Growing our business while lowering the pressure to the environment	Improving the Aspo experience for people in our value chain	Driving sound governance practices at all levels
GOALS	<ul> <li>Reducing Scope 1 &amp; 2 emissions in our operations</li> <li>Supporting our supply chain in reducing their emissions: develop system for Scope 3 emission monitoring</li> <li>Increasing material efficiency and reducing waste</li> </ul>	<ul> <li>Maintaining high quality and product safety</li> <li>Ensuring a responsible supply chain</li> <li>Protecting biodiversity</li> <li>Caring for all the people in the food chain</li> <li>Diversity &amp; inclusion</li> <li>Health, safety and well-being at work</li> </ul>	<ul> <li>Creating and upholding systematic sustainability management</li> <li>Strong corporate governance and stakeholder relations</li> </ul>
SELECTED KPIS & TARGETS	<ul> <li>Mapping, measurement and target setting done in 2022</li> <li>20% less travel and daily commuting in 2022</li> <li>Scrap under 1% of sales value in 2022</li> <li>Leipurin branded palm-oil products 100% certified in 2022</li> </ul>	<ul> <li>Zero accidents</li> <li>People Power AA+</li> <li>Net Promoter Score in use</li> </ul>	<ul> <li>Risk countries approach implemented in 2022</li> <li>Established new way of sustainability governance in 2022</li> </ul>

**SUSTAINABILITY** 

ESL Shipping	Taxonomy eligible, %	Non-eligible, %
Turnover	100	0
Capital expenditure	100	0
Operating expenditure	100	0
Telko	Taxonomy eligible, %	Non-eligible, %
Turnover	0	100
Capital expenditure	0	100
Operating expenditure	0	100
Leipurin	Taxonomy eligible, %	Non-eligible, %
Turnover	•	100
	0	100
Capital expenditure	0	100

EU taxonomy is the classification system for environmentally sustainable activities in the EU. The taxonomy defines economic measures that substantially contribute to the environmental objectives: climate change mitigation and adaptation, sustainable use and protection of water and marine resources, transition to circular economy, pollution prevention and control and the protection and restoration of biodiversity and ecosystems. The aim of the taxonomy is to scale up sustainable investment and to promote the green transition. The taxonomy will increase the transparency of business activities for investors. The Taxonomy Climate Delegated Act includes activities that have the greatest potential to contribute to climate change mitigation. To be taxonomy aligned, an economic activity needs to contribute at least to one of the environmental objectives and do not significantly harm any of the other objectives.

In their reporting for 2021, businesses are required to disclose the proportion of Taxonomy-eligible economic activities in their turnover, capital expenditure and operating expenditure. Taxonomy-eligible activities currently include those in the scope of the Climate Delegated Act.

The reporting period is the calendar year 2021. In principle, the reporting covers the entire Aspo Group. Any exceptions have been stated in conjunction with the indicators. The personnel figures given in the sustainability report include all permanent employees, including long-term absentees. The personnel figures also include the temporary maritime crew of Ato-B@C Shipping, a subsidiary of ESL Shipping, but only with regard to vessels owned by the company. In the financial statements, the personnel figures only include Aspo Group's own employees, not temporary external workers. Additionally, the personnel figures only include active employees.

#### THE USE OF ENERGY AND EMISSIONS

ESL Shipping <sup>2</sup>	2021	2020	2019	2018	2017
Purchased energy <sup>1</sup> , Mwh	322.10	243.40	117.57	105.23	129.7
Total use of fuel, Mwh	898,551	838,743	892,250	597,300	347,830
tCO <sub>2</sub> <sup>2</sup>	237,621	220,122	237,296	160,988	93,224
g-CO <sub>2</sub> per ton mile <sup>3</sup>	15.74	15.48	15.47	13.1	10.75
tSO <sub>x</sub> <sup>2</sup>	98.36	56.44	179.27	128.9	95.3
mg-SO <sub>x</sub> per ton mile <sup>3</sup>	5.93	3.97	11.69	10.49	10.99

Telko⁴	2021	2020	2019	2018	2017
Purchased energy <sup>1</sup> , Mwh	1172.0	768.5	1093	1,059.5	1,118.7
tCO <sub>2</sub> <sup>2</sup>	340.1	215.8	306.9	337.20	428

Leipurin	2021	2020	2019	2018	2017
Purchased energy <sup>1</sup> , Mwh	3,212.8	4,148.0	3,394.8	4,240.6	3,429.0
tCO <sub>2</sub> <sup>2</sup>	965.4	1,124.0	1,154.2	1,441.0	1,374.0

Kauko	2021	2020	2019	2018	2017
Purchased energy <sup>1</sup> , Mwh	37.91	117.84	146.54	125.00	144.9
tCO <sub>2</sub> <sup>2</sup>	9.35	21.41	24.68	23.00	29.5
Other operations	2021	2020	2019	2018	2017

Other operations	2021	2020	2019	2018	2017
Purchased energy <sup>1</sup> , Mwh	180.9	182.7	150.3	177.1	210.9
tCO <sub>2</sub> <sup>2</sup>	27.2	27.5	23.7	25.60	32.7

Aspo Group	2021	2020	2019	2018	2017
tCO <sub>2</sub> <sup>2</sup>	238,963	221,511	238,805	161,350	93,714
Net sales	573,300	500,700	587,700	540,900	502,400
Aspo Group carbon intensity	0.42	0.44	0.41	0.30	0.19

 $<sup>^1</sup>$  Purchased energy mainly measured, if not possible to measure the figures are estimated.  $^2$  The figures include Raahe from 2020 onwards. Tug Charlie's use of shore-side electricity increases energy consumption from 2020 onwards.

Figures corrected retrospectively for 2018.
 The figures cover Telko's main countries of operation Finland, Poland, Russia, Ukraine, Sweden and Denmark.

## LTIF AND SICK LEAVES

LTIFR-21

Kauko

Sick leaves, %2

Sick leaves, %2

ESL Shipping – Office <sup>2</sup>	2021	2020	2019	2018	2017
LTIFR-2 <sup>1</sup>	8.1	2.7			
Sick leaves, % <sup>2</sup>	0.7	0.8	1.4	0.5	0.9
ESL Shipping – Marine personnel	2021	2020	2019	2018	2017
LTIFR-2 <sup>1</sup>	22.3	21.4	22.1	21.1	8.9
Sick leaves, % <sup>2</sup>	3.7	4.6	4.0	3.9	3.0
AtoB@C Shipping – Marine personnel <sup>3</sup>	2021	2020	2019	2018	2017
LTIFR-2 <sup>1</sup>	10.9	0	0	0	0
Sick leaves, % <sup>2</sup>	0.3	0			
Telko	2021	2020	2019	2018	2017
LTIFR-1 <sup>1</sup>	0	0	4	41	13
LTIFR-2 <sup>1</sup>	0	0			
Sick leaves, % <sup>2</sup>	1.2	1.2	1.4	1.1	1.4
Leipurin	2021	2020	2019	2018	2017
LTIFR-1 <sup>1</sup>	2	7	8	10	48

6.3

3.5

2021

1.5

10.3

2020

0.3

2

4.0

2019

0.3

1.7

2018

1.6

1.9

2017

0.9

Other operations	2021	2020	2019	2018	2017
LTIFR-1 <sup>1</sup>	0	0	0	0	29
LTIFR-2 <sup>1</sup>	0				
Sick leaves, % <sup>2</sup>	0.3	0.3	1.6	0.7	1.1

Aspo Group	2021	2020	2019	2018	2017
LTIFR-2 <sup>1</sup>	8.8	8.5			

Lost-time injury frequency (LTIF) is presented per 1,000,000 working hours.
LTIFR-1/Injuries resulting in absence at least one full day per million person-hours
LTIFR-2/ All injuries that require medical treatment and/or alternative work
 Sick-leave absence ratio is calculated: (sick days/total work days)\*100. For AtoB@C Shipping's marine personnel in Sweden, the sick leave % is calculated only for days at sea.
 Information on sick leave is not available for AtoB@C Shipping marine personnel.

## • NUMBER OF PERSONNEL BY GEOGRAPHICAL AREA, DECEMBER 31

ESL Shipping <sup>1</sup>	2021	2020	2019	2018	2017
Finland	276	275	262	262	236
Scandinavia	79	79	74	69	-
Baltic countries	-	-	-	-	-
Russia, other CIS countries and Ukraine	-	-	-	-	
Other countries	-	1	1	1	
Total	355	355	337	332	236

Telko	2021	2020	2019	2018	2017
Finland	50	49	52	50	64
Scandinavia	38	37	24	27	23
Baltic countries	54	34	36	33	31
Russia, other CIS countries and Ukraine	155	140	162	161	169
Other countries	24	25	25	25	32
Total	321	285	299	296	319

Leipurin	2021	2020	2019	2018	2017
Finland	76	73	80	100	108
Scandinavia	-	-	-	_	-
Baltic countries	47	49	50	49	50
Russia, other CIS countries and Ukraine	147	141	167	171	212
Other countries	-	-	-	10	14
Total	270	263	297	330	384

Kauko	2021	2020	2019	2018	2017
Finland	21	21	30	33	47
Scandinavia	-	-	-	-	_
Baltic countries	-	-	-	-	_
Russia, other CIS countries and Ukraine	-	_	_	_	_
Other countries	1	1	1	1	13
Total	22	22	31	34	60

ASPO'S YEAR 2021

Other operations	2021	2020	2019	2018	2017
Finland	36	32	27	25	26
Scandinavia	-	_	-	_	_
Baltic countries	-	_	_	_	_
Russia, other CIS countries and Ukraine	-	_	-	_	-
Other countries	-	_	_	-	_
Total	36	32	27	25	26

2021	2020	2019	2018	2017
459	450	451	470	481
57	116	98	96	23
101	83	86	82	81
302	281	329	332	381
25	27	27	37	59
944	957	991	1017	1025
	459 57 101 302 25	459     450       57     116       101     83       302     281       25     27	459     450     451       57     116     98       101     83     86       302     281     329       25     27     27	459     450     451     470       57     116     98     96       101     83     86     82       302     281     329     332       25     27     27     37

 $<sup>^{1}</sup>$  ESL Shipping's marine personnel of the subsidiary AtoB@C Shipping reported for the vessels owned.

## NUMBER OF PERSONNEL BY CATEGORY, DECEMBER 31

ESL Shipping <sup>1</sup>	2021	2020	2019	2018	2017
Office staff	43	41	38	35	21
Supervisors	7	8	3	-	3
Management	7	6	7	8	3
Non-office staff	2	2	2	3	6
Total	59	57	50	46	33

2021	2020	2019	2018	2017
15	15	22	24	47
2	2	1	5	3
1	1	3	-	4
4	4	5	5	6
22	22	31	34	60
_	15 2 1 4	15 15 2 2 1 1 4 4	15 15 22 2 2 1 1 1 3 4 4 5	15     15     22     24       2     2     1     5       1     1     3     -       4     4     5     5

Telko	2021	2020	2019	2018	2017
Office staff	265	233	250	250	256
Supervisors	26	25	19	17	18
Management	24	20	24	20	25
Non-office staff	6	7	6	9	20
Total	321	285	299	296	319

Other operations	2021	2020	2019	2018	2017
Office staff	28	26	22	19	19
Supervisors	2	2	2	3	2
Management	6	4	3	3	4
Non-office staff	0	0	0	0	1
Total	36	32	27	25	26

Leipurin	2021	2020	2019	2018	2017
Office staff	190	182	206	211	272
Supervisors	35	37	40	38	20
Management	17	16	19	20	26
Non-office staff	28	28	32	61	66
Total	270	263	297	330	384

Aspo Group <sup>1</sup>	2021	2020	2019	2018	2017
Office staff	541	497	538	539	615
Supervisors	72	74	65	63	46
Management	55	47	56	51	62
Non-office staff	40	41	45	78	99
Total	708	659	704	731	822

<sup>&</sup>lt;sup>1</sup> Excluding marine personnel.

ESL Shipping	2021	2020	2019	2018	2017
Amount of personnel	295	355	337	332	236
Full-time contract <sup>1</sup>	59	56	50	45	33
Part-time contract <sup>1</sup>	0	1	=	1	_

<sup>&</sup>lt;sup>1</sup> Excluding marine personnel.

Telko	2021	2020	2019	2018	2017
Amount of personnel	321	285	299	296	319
Full-time contract	315	278	293	290	313
Part-time contract	6	7	6	6	6

Leipurin	2021	2020	2019	2018	2017
Amount of personnel	270	263	297	330	384
Full-time contract	264	260	293	316	364
Part-time contract	6	3	4	14	20

Kauko	2021	2020	2019	2018	2017
Amount of personnel	22	22	31	34	60
Full-time contract	22	22	31	34	60
Part-time contract	0	0	-	-	-

Other operations	2021	2020	2019	2018	2017
Amount of personnel	36	32	27	25	26
Full-time contract	35	30	26	22	23
Part-time contract	1	2	1	3	3

ESL Shipping	2021	2020	2019	2018	2017
Women	40	40	36	35	21
Men	255	315	301	297	215
Total	295	355	337	332	236
Telko	2021	2020	2019	2018	2017
Women	168	151	164	160	162
Men	153	134	135	136	157
Total	321	285	299	296	319
Leipurin	2021	2020	2019	2018	2017
Women	154	149	166	198	228
Men	116	114	131	132	156
Total	270	263	297	330	384
Kauko	2021	2020	2019	2018	2017
Women	3	3	5	7	14
Men	19	19	26	27	46
Total	22	22	31	34	60

Other operations	2021	2020	2019	2018	2017
Women	18	18	16	14	13
Men	18	14	11	11	13
Total	36	32	27	25	26
The Boards of Aspo and segments	2021	2020	2019	2018	2017
Women	6	6	7	5	8
Men	8	9	9	10	11
Total	14	15	16	15	19
Aspo Group	2021	2020	2019	2018	2017
Women	383	367	394	419	446
Men	561	605	613	613	598
Total	944	972	1007	1032	1044

## ■ AGE DISTRIBUTION, DECEMBER 31

ESL Shipping	2021	2020	2019	2018	2017
> 24	5	5	12	9	15
25–39	124	132	119	103	82
40-54	140	141	127	107	96
55 <	86	77	79	56	43
Total	355	355	337	275	236

Kauko	2021	2020	2019	2018	2017
> 24	0	0	0	1	2
25–39	4	4	6	6	13
40-54	11	10	16	19	35
55 <	7	8	9	8	10
Total	22	22	31	34	60

Telko	2021	2020	2019	2018	2017
> 24	3	3	8	6	9
25-39	144	131	140	137	157
40-54	131	116	117	119	123
55 <	43	35	34	34	30
Total	321	285	299	296	319

Other operations	2021	2020	2019	2018	2017
> 24	0	1	1	0	0
25–39	16	13	6	6	6
40-54	11	9	10	10	10
55 <	9	9	10	9	10
Total	36	32	27	25	26

Leipurin	2021	2020	2019	2018	2017
> 24	8	1	3	17	20
25–39	97	105	129	154	173
40-54	122	121	132	126	141
55 <	43	36	33	33	50
Total	270	263	297	330	384

Aspo Group	2021	2020	2019	2018	2017
> 24	15	10	24	33	46
25–39	375	385	400	406	431
40-54	394	397	402	381	405
55 <	160	165	165	140	143
Total	944	957	991	960	1025

ESL Shipping	2021	2020	2019	2018
Average age of employees	44	45	45	44
Telko	2021	2020	2019	2018
Average age of employees	41	42	41	40
Leipurin	2021	2020	2019	2018
Average age of employees	42	43	41	39
Kauko	2021	2020	2019	2018
Average age of employees	48	48	47	48
Other operations	2021	2020	2019	2018
Average age of employees	49	43	47	47
Acce Cross	2024	7070	7010	2010
Aspo Group	2021	2020	2019	2018
Average age of employees	42	44	44	44

## EMPLOYEE TURNOVER RATE

ESL Shipping	2021	2020	2019	2018	2017
turnover rate, ground staff	8	9	16	16	15
Telko	2021	2020	2019	2018	2017
turnover rate	17	8	20	14	13
Leipurin	2021	2020	2019	2018	2017
turnover rate	17	10	26	26	18
Kauko	2021	2020	2019	2018	2017
turnover rate	5	0	31	41	16
Other operations	2021	2020	2019	2018	2017
turnover rate	13	19	39	18	8
Aspo Group	2021	2020	2019	2018	2017
turnover rate	15	9	23	21	15

Average turnover, %

	2021	rating
ESL Shipping	79.8	AA+
Telko	82.2	AAA
Leipurin	80	AA+
Kauko	72.4	AA
Other operations	76.4	AA+

In 2021, Aspo introduced People Power personnel survey, which aims to identify the organisation's strengths and areas for development in terms of its own work, the community work community and the entire organization. Excluding marine personnel.

## **■ EMPLOYEE SATISFACTION INDEX (SCALE 1–5)**

	2021	2020	2019	2018
Business segment	-	4.02	3.94	4.18
Own unit		4.22	4.08	4.24
My work		4.23	4.19	4.22
My superior	-	4.15	4.10	4.16

In 2021, Aspo introduced People Power personnel survey, which replaced the previous method.

## CODE OF CONDUCT AND COMPLIANCE -TRAINING 2021

	Compliance	%	Code of Conduct	%	persons
ESL Shipping	58	98.3	58	98.3	59
Telko	278	92.7	275	91.7	300
Leipurin	214	79.3	226	83.7	270
Kauko	22	100.0	22	100.0	22
Other operations	29	80.6	30	83.3	36
Aspo Group	601	87.5	611	88.9	687

Family leave and other long absences have been excluded. Excluding marine personnel.

## WASTE - LEIPURIN

tons	2021	2020	2019	2018	2017
Utilized	18.02	218.50	271.33	88.78	75.7
share of total sales <sup>1</sup>	0.16	2.16	2.34	0.73	0.62
Landfill	70.19	118.47	152.27	298.36	300.74
share of total sales <sup>1</sup>	0.62	1.17	1.32	2.46	2.45
Energy	21.33	55.14	22.87	42.49	54.38
share of total sales¹	0.19	0.55	0.2	0.35	0.44

<sup>&</sup>lt;sup>1</sup> Share of total sales reported waste ton per EUR million.

## Corporate governance statement

Aspo Plc is a Finnish publicly listed company. Its objective is to increase the shareholder value responsibly in the long term by leading and developing the businesses it owns.

#### **GOVERNING PRINCIPLES**

Aspo's decision-making and administration comply with the Finnish Limited Liability Companies Act, securities market legislation, other regulations concerning public companies, Aspo Plc's Articles of Association, and the rules and regulations of Nasdag Helsinki Ltd. Aspo follows the Finnish Corporate Governance Code, effective from January 1, 2020, which is available on the Securities Market Association's website www.cgfinland.fi.

## **GROUP STRUCTURE**

Aspo Group's parent company, Aspo Plc, is a Finnish public company domiciled in Helsinki. The main responsibility for Aspo Group's administration and operations lies with Aspo Plc's governing bodies, which are the Annual Shareholders' Meeting, the Board of Directors and the CEO. The highest decision-making power is exercised by the shareholders at

the Annual Shareholders' Meeting. The Board of Directors and the CEO are responsible for the management of Aspo Group. The Board's Audit Committee and Remuneration Committee support its work. The Group Executive Committee assists the CEO in managing the Group.

Aspo develops its group structure and businesses responsibly and in the long term. Aspo Plc's task is to own, lead and develop the operations of its subsidiaries and other Group companies, centrally administer the Group companies, take care of issues related to financing and strategic planning, and plan and implement financially expedient investments. Aspo supports the success and growth of its businesses through appropriate capabilities.

The Group's operational business is carried out in the Group companies, ESL Shipping Ltd, Leipurin Plc, Telko Ltd, and Kauko Ltd, and in their subsidiaries in Finland and abroad.

#### SHAREHOLDERS' MEETING

The Annual Shareholders' Meeting is arranged every year on a date set by the Board of Directors, and it deals with the issues that are the Annual Shareholders' Meeting's responsibility as outlined in the Articles of Association, the proposals of the Shareholders' Nomination Board and the Board of Directors, and other proposals to the Annual Shareholders' Meeting. The Annual Shareholders' Meeting, for instance, confirms the financial statements, elects the Board members and the auditor, and decides on profit distribution and the remuneration of the Board members and the auditor.

When required, an Extraordinary Shareholders' Meeting is convened. The Board of Directors is also obliged to convene an extraordinary shareholders' meeting if an auditor or shareholders with a total of at least 10% of all shares so demand in writing in order for a given matter to be dealt with.

According to the Companies Act, the shareholders are entitled to have a matter falling within the competence of the Annual Shareholders' Meeting dealt with by the Annual Shareholders' Meeting if the shareholder so demands in writing from the Board of Directors well in advance, so that the matter can be included in the notice of the meetina.

The Board of Aspo Plc convenes the Annual Shareholders' Meetings. The notice of meeting is published in a stock exchange release and on the company's homepages not earlier than two months and not later than twenty-one (21) days prior to the meeting, but at least nine (9) days prior to the record date for the Shareholders' Meeting. In addition, the Board of Directors may, at their discretion, decide to announce the Annual Shareholders' Meeting in one or several newspapers. In addition, the following information is published on the company's website 21 days before the Shareholders' Meeting at the latest:

- Total number of shares and voting rights by share class on the date of the notice of meeting
- Documents to be presented to the Shareholders' Meeting
- Decision proposal of the Board of Directors or some other competent body
- Any issue that is included in the agenda of the Shareholders' Meeting but for which no decision is proposed

The resolutions of the Annual Shareholders' Meeting are published after the meeting in a stock exchange release. The minutes of the Annual Shareholders' Meeting with the voting results and appendices related to the decisions are published on the company's website within two weeks of the Shareholders' Meeting.

#### SHAREHOLDERS' NOMINATION BOARD

Aspo has a permanent Shareholders' Nomination Board that prepares proposals to the Annual Shareholders' Meeting for the election and remuneration of the members of the Board of Directors and the remuneration of the Board committees. The Shareholders' Nomination Board of Aspo consists of the representatives of the four largest shareholders. In addition, the Chairperson of Aspo's Board of

Directors acts as an expert member of the Nomination Board.

The following representatives of the largest shareholders were members of the Nomination Board which prepared proposals for the Annual Shareholders' Meeting of 2022: Roberto Lencioni, Chairman (Vehmas family, including AEV Capital Holding Oy); Gustav Nyberg (Nyberg family, including Oy Havsudden Ab); Annika Ekman (Ilmarinen Mutual Pension Insurance Company); and Pekka Pajamo (Varma Mutual Pension Insurance Company). In addition, Heikki Westerlund, Chair of Aspo's Board of Directors, has acted as an expert member of the Nomination Board.

In 2021, the Shareholders' Nomination Board convened four times. The participation rate was 100%.

#### **BOARD OF DIRECTORS**

The Board of Directors sees to the administration of Aspo and the appropriate organization of its operations. The Board of Directors has established an Audit Committee and Remuneration Committee to support its work. When required, the Board of Directors can establish other permanent or temporary committees.

According to the Articles of Association, Aspo Plc's Board of Directors comprises no fewer than five and no more than eight members. The number of members of the Board is determined at the Shareholders' Meeting, where its members are also elected. The members of the Board of Directors elects a Chairperson and a Vice Chairperson from among its members. In the 2021 Annual Shareholders' Meeting, six Board members were elected. The term

of the members ends at the conclusion of the next Annual Shareholder's Meeting following the election.

The Board constitutes a quorum when more than half of the members, including either the Chairperson or Vice Chairperson, are present. The Board of Directors seeks to make unanimous decisions, but the matters are put to a vote when required. The decisions are made by a majority of votes. In the event of a tie, the Chairperson shall have the casting vote.

The Board of Directors convenes at regular intervals, and also whenever necessary.

The duties and responsibilities of the Board of Directors are set out in the Articles of Association, the Finnish Limited Liability Companies Act, and other applicable legislation. The particular duty of the Board of Directors is to promote the interests of the shareholders and the company, among other things, by taking care of strategic policy decisions and appropriate organization of the business and administration. The Board of Directors is also responsible for ensuring that the supervision of the company's accounting and asset management has been appropriately organized. The Board of Directors processes and decides on all matters concerning the company's operations that are most important for the company. The Board of Directors has competence in all matters that are not handled by other administrative bodies pursuant to law or the Articles of Association.

Aspo Plc's Board of Directors has confirmed written standing orders which state that the matters to be handled by the Board include, but are not limited to:

- Aspo Group's strategic policies and divisional strategies
- Group structure
- Matters to be presented to Shareholders' Meetings
- Interim reports and consolidated financial statements
- Group business plans, budgets and investments
- Expanding and scaling back operations, acquisitions/ divestments of companies or operations
- Group risk management, insurance and treasury policies
- Group environmental policy
- Management remuneration and incentive plans
- Appointment of the CEO
- Monitoring the financial and financing situation of Aspo Group

The Board carries out an annual self-evaluation of its operations and working methods.

In 2021, the Board of Directors arranged 15 meetings. The participation rate was 98%.

The majority of the Board of Directors are independent of the company and its major shareholders.

#### Board committees

The Board of Directors may establish committees or other permanent or temporary bodies to carry out the tasks it orders in compliance with its rules of procedure. The Board of Directors elects the members of the committee and appoints its Chair. The Board of Directors confirms the rules of procedure for each committee, specifying the key tasks and operating principles of the committee concerned. The majority of members of each committee must

#### ATTENDANCE AT THE MEETINGS BY MEMBERS OF THE BOARD AND ITS COMMITTEE MEMBERS IN 2021

				Attendance	
	Board member since	Committee membership	Board	Audit Committee	Remuneration Committee
Allam Patricia*	2021	Audit Commitee	10/11	4/4	
Kaario Mammu	2012	Audit Committee (Chair)	14/15	5/5	2/2
Laine Mikael	2016	Audit Committee	15/15	5/5	
Pöyry Salla	2016	Remuneration Committee	15/15		6/6
Vehmas Tatu	2018	Remuneration and Audit Committee	15/15	5/5	6/6
Westerlund Heikki**	2020	Remuneration Committee (Chair)	15/15	1/1	6/6
Nyberg Gustav***	2008	Remuneration Committee	4/4		2/2

<sup>\*</sup> Member of the Board and Audit Committee since April 8, 2021.

be independent of the company, and at least one member has to be independent of the company's main shareholders. The members of committees must have the competence required for the range of tasks handled by the committee concerned.

#### **Audit Committee**

The Audit Committee is tasked with preparing issues related to the company's financial reporting and control. The Audit Committee does not have independent decision-making authority, but the Board makes the decisions on the basis of preparations by the committee. The Audit Committee consists of the chairperson and at least two members, who the Board appoints from among the Board members for

one year at a time. In 2021, Mammu Kaario acted as the Chair of the Audit Committee, and Patricia Allam, Mikael Laine and Tatu Vehmas acted as committee members.

The tasks of the Audit Committee are:

- Monitoring the financial statements process
- Control of the financial reporting process
- Assessment of the use and presentation of alternative key indicators
- Monitoring the effectiveness of internal control, internal audit and risk management systems
- Review of the internal audit's plans and reports
- Dealing with the plans and reports of the company's compliance function

<sup>\*\*</sup> Chair of the Board and Remuneration Committee since April 8, 2021, member of the Audit Committee until April 8, 2021

<sup>\*\*\*</sup> Chair of the Board and Audit Committee until April 8, 2021.

- Dealing with the report issued by the company regarding its corporate governance statement and the report issued regarding non-financial information
- Monitoring the statutory audit of the financial statements and consolidated financial statements
- Assessing the independence of the audit firm
- Assessing the auxiliary services offered by the audit firm
- Preparing the decision on the election of the auditor
- Other contacts with the auditor in addition to the tasks required by regulation
- Definition of the principles concerning the monitoring and assessment of related party transactions

The Audit Committee convenes regularly at least twice a year. In 2021, the Audit Committee had five meetings. The participation rate was 100%.

#### Remuneration committee

The Remuneration Committee is responsible for preparing matters related to the remuneration and appointment of the CEO and other members of the company's management and to other personnel reward schemes. The Remuneration Committee does not have independent decision-making powers; the Board makes the decisions collectively on its behalf. The Remuneration Committee consists of the chairperson and of two to three members.

In 2021, Heikki Westerlund was the Chair of the Remuneration Committee, with Salla Pöyry and Tatu Vehmas acting as its members.

The tasks of the Remuneration Committee are:

- Preparing the appointment of the CEO and other members of the management, and to identify their succes-
- Preparing the salaries and other financial benefits of the CEO and other members of the management;
- Preparing matters related to the company's remuneration schemes;
- Assessing the remuneration paid to the CEO and other members of the management, and ensuring that remuneration schemes are purposeful;
- Assessing programs and other incentive schemes that are based on shares or special rights entitling their holder to shares and present recommendations about them to the Board of Directors;
- Planning the remuneration of other personnel and the development of the organization;
- Preparing the remuneration report;
- Drawing up the Board's diversity report;
- Monitoring the need to update the remuneration policy and compliance with it (regarding remuneration of the CEO);
- Responding to questions related to the remuneration report at the Shareholders' Meeting; and
- Recommending an advisor for the company's Board of Directors, if required, and preparing a proposal for fees paid to specialists.

The Remuneration Committee convenes regularly at least three times a year. In 2021, the Remuneration Committee had six meetings. The average participation rate was 100%.

#### Chair of the Board of Directors

Since April 8, 2021, Heikki Westerlund (born in 1966), M.Sc. (Econ.), has been the Chair of Aspo Plc's Board of Directors.

## Diversity of the Board of Directors

Aspo regards diversity of the Board of Directors as a significant part of sustainable operations and a success factor that allows the company to reach its strategic goals. Diversity is part of a functional Board of Directors that is able to work together and respond to the requirements set by the company's businesses and strategic goals, and to challenge the company's acting management in a proactive and constructive manner.

The Shareholders' Nomination Board prepares and presents the proposal for the composition of the Board of Directors to the Annual Shareholders' Meeting. When planning the composition of the Board of Directors, the Shareholders' Nomination Board takes into account these diversity principles and particularly the needs and development phases of the company's businesses, as well as the competence areas required by different Board committees. When selecting board members, the key objective is to ensure that the Board of Directors as a whole supports the development of Aspo's current and future business operations.

The Shareholders' Nomination Board discusses the competence, know-how and suitability required of Board memDiversity on the Board of Directors is examined from different perspectives. For the composition of Aspo's Board of Directors, key factors are, in particular, competence, with each board member supplementing one another, education and experience in different markets, fields of business, management and operations in different development phases, as well as the personal characteristics of each member. In addition, diversity in the Board of Directors is supported, among others, by experience in an international operating environment and consideration of the age and gender distribution.

The members of Aspo's Board of Directors must have the competence required for the position and the ability to allocate sufficient time to their duties. When composing the Board of Directors, the long-term needs and succession planning are also taken into account. The composition of the Board of Directors and the number of members must enable the Board of Directors to work effectively.

Aspo's CEO acts as the chairperson of the Boards of all subsidiaries. Top experts in their fields are sought for the Boards of subsidiaries. The same degree of diversity is sought for the Boards of subsidiaries as the Aspo Board of Directors. Through their work, the Boards of Directors of the subsidiaries support diversity in the Board of Directors of Aspo.

#### **CHIEF EXECUTIVE OFFICER**

Aspo Plc's CEO is selected by the Board of Directors. The Board also decides on the remuneration payable to the CEO, on the long-term and short-term incentive programs, and on other terms and conditions of the CEO's contract of service. The terms and conditions of the CEO's contract of service are specified in a written contract approved by the Board of Directors. The CEO is appointed for an indefinite term.

Rolf Jansson (born in 1969), M.Sc. (Eng.), M.Sc. (Econ.), was appointed Aspo's new CEO on March 24, 2021, and he started in his position on August 16, 2021. Aki Ojanen was Aspo's CEO from January 1, 2009 to August 15, 2021. The CEO leads and develops the Group's business and is responsible for the operative management in accordance with the instructions of the Board of Directors. The CEO presents matters and reports to the Board of Directors. The CEO is responsible for the Group administration in accordance with the instructions of the Board of Directors, and for the company accounting complying with applicable legislation and the reliable arrangement of the company finances. The CEO also serves as the Chair of the subsidiary Boards and acts as the operational supervisor of the Managing Directors of the subsidiaries and Group administration. Furthermore, the CEO is responsible for the internal audit and for Group risk management, which are coordinated by the Director of Legal Affairs.

#### **GROUP EXECUTIVE COMMITTEE**

The CEO is assisted by the Group Executive Committee. The Group Executive Committee is responsible for developing the strategic structure of Aspo Group and its earnings, and it prepares the policies and common practices. The Group Executive Committee consists of the Group's CEO, CFO, Vice President Corporate Development, Group Treasurer, Director of Legal Affairs, and the Managing Directors of the Group companies. The Group Executive Committee convenes at least six times a year.

#### REMUNERATION

The Remuneration Policy concerning Board members and the CEO was approved by the Board of Directors of Aspo on March 10, 2021. The Remuneration Policy describes the decision-making procedures and principles concerning the remuneration of the Board of Directors and the CEO, and it is presented to the Annual Shareholders' Meeting every four years or whenever it is amended.

The salaries, remuneration and other financial benefits of the CEO and the Board of Directors are presented in a separate Remuneration Report available on the company's website at www.aspo.com/remuneration.

More detailed information about management's share-based incentive plans is presented in the consolidate financial statements Note 5.2 Related parties as well as on the company's website at www.aspo.com/remuneration.

The statutory duty of the independent external auditor is, in particular, to ensure that the financial statements provide correct and sufficient information on the company's financial results for the period and its financial position.

According to the Articles of Association, the Annual Shareholders' Meeting elects the auditor, which must be an audit firm approved by the Finland Chamber of Commerce. In addition, the Annual Shareholders' Meeting decides on the fee payable to the auditor and its basis. The term of the auditor ends at the close of the next Annual Shareholders' Meeting following the election. When changing the auditor, the Annual Shareholders' Meeting elects the new auditor on the basis of the proposal of the Board of Directors, prepared by the Audit Committee.

The auditor elected by the Annual Shareholders' Meeting is responsible for instructing and coordinating the audit work centrally in the Group. As part of the annual audit, the auditor audits the company's accounts and administration. In addition, the auditor audits the consolidated financial statements and other relations between Group companies. The auditor provides the company's shareholders with the auditor's report required by law in connection with the financial statements. The Board also receives other possible reports and statements issued by the auditor.

The 2021 Annual Shareholders' Meeting elected the Audit Firm Deloitte Oy as the auditor. Jukka Vattulainen, APA, has been the auditor in charge. In 2021, companies belonging to the Deloitte Oy in Finland and abroad were paid approximately EUR 330,000 for performing the audits for the Aspo Group companies. In addition, other services were acquired for approximately EUR 125,000.

#### INTERNAL CONTROL

The particular objective of Aspo's internal control is to ensure the profitability and efficiency of operations, reliable financial reporting, as well as compliance with the applicable laws and regulations and the agreed practices and operating principles. Aspo's internal control includes the control that is built in to the business processes, the Group's management system, and financial reporting covering the entire Group. Internal control is an integral part of the company's management, risk management and administration.

The aim of internal control is to create sufficient certainty of goals and objectives being reached in the following issues:

- Operational profitability and efficiency and capital control
- Reliability and integrity of financial and operational information
- Compliance with laws, regulations and agreements, as well as ethical principles and social responsibility
- Safeguarding and responsible management of assets and brands

The responsibility to arrange internal control lies with the Board of Directors and the CEO both at Group level and in the different business units. The Board of Directors is responsible to the shareholders and the CEO to the Board. The internal audit function supports the Group and business management in their internal control responsibility, and the aim is to provide the Aspo Board of Directors with a sufficient certainty of the functioning of internal control.

#### FINANCIAL REPORTING

The control of financial reporting is based on monitoring of business processes. The information for financial reporting is created as business processes progress, and responsibility for correct information is shared by all participants in the process. The financial reporting process is decentralized and monitored by the Audit Committee.

Consolidated financial statements are prepared according to the IFRS standards as adopted by the EU. The financial statements of the parent company and the Finnish subsidiaries are prepared according to the Finnish Accounting Standards. Each separate company complies with the legislation of the country where it is located, but reports the information according to Aspo's internal accounting instructions. Separate companies may have their own chart of accounts, but all information is consolidated on the basis of a common chart of accounts to the unit level, where their reliability is assessed before the information is transferred to Group level. Aspo Group's financial information is verified, and assessed on monthly basis. At each phase the unit responsible for the quality and generation of information will assess its reliability. The Group-level monitoring and reconciliation mechanisms are used on both monthly and quarterly bases.

In addition to the Audit Committee, the reliability of reporting and processes are assessed by an independent external audit firm.

#### **INTERNAL AUDIT**

Internal audit assists the Board of Directors in its control responsibility by assessing the level of internal control maintained to achieve Aspo's operational targets, for example. Internal audit supports the organization by assessing and verifying the effectiveness of business processes, risk management, as well as management and administration.

The Board of Directors approves the principles of internal audit as part of internal control. The Group's Director of Legal Affairs is responsible for the coordination of internal audit activities, and internal audit findings are reported to the CEO, the Audit Committee and the Board of Directors. Internal audit is organized corresponding to the size of the Group. Additional resources and special skills will be obtained when required. Audits are based on risk assessments. Audit assessment and assurance target the profitability and effectiveness of activities, the reliability of financial and operational reporting, compliance with the law, and the safeguarding of assets.

Written audit reports are prepared and distributed to the Group's CEO, the senior managers in the audited subgroup, and the managers of the audited business or unit. Internal audit prepares a summary report on conducted audits, the most significant findings and agreed measures at least quarterly for the Audit Committee of Aspo's Board of Directors.

The Audit Committee monitors the operations and effectiveness of the company's internal audit at its meetings and also reviews the plans and reports of internal audit.

#### **RISK MANAGEMENT**

The purpose of risk management is to contribute to the achievement of the Group's goals. Risk management aims to proactively identify and manage potential problems and to identify and use business opportunities. Risk management supports the development and implementation of Aspo's strategy.

The purpose of risk management is that:

• Aspo has an effective risk management control model, and related processes integrated into Aspo's business management.

- Managers have access to high-quality and up-to-date information on business risks and their control measures, providing support for decision making.
- The probability of the realization of risks and unexpected events, and their impact on finances and the reputation can be reduced effectively.
- Risk management measures and selected control measures are based on Aspo's willingness to take risks and ability to tolerate risks.
- Cooperation in risk management is effective between Aspo's different businesses.

Managers of the Group and its businesses are responsible for risk management. They are also responsible for determining sufficient measures and their implementation, and for monitoring and ensuring that the measures are implemented as part of daily management of operations. Risk management is coordinated by the Group's Director of Legal Affairs who reports to the CEO.

The Audit Committee monitors the effectiveness of the risk management systems and deals with risk management processes, plans and reports.

Each business has a separate risk management program. Business risks and their management are discussed regularly by management teams of businesses. The Group's shared functions ensure that sufficient risk assessment and reporting procedures are incorporated into the processes they are responsible for. The Group's administration is responsible for Group-level insurance plans.

Risks are continuously assessed and their management is discussed in the business unit management teams. Risk assessments are updated according to Aspo's management policy and the most noteworthy findings are presented in the quarterly interim reports.

Financial risks, their management principles and related organization are presented in the notes to the financial statements.

#### **RELATED PARTY TRANSACTIONS**

Aspo complies with the legislation governing related party transactions, the Finnish Corporate Governance Code, and the rules and instructions of Nasdag Helsinki Oy. On these bases, Aspo must evaluate and monitor business transactions in which it is engaged with its related parties, and ensure that any conflicts of interest are appropriately addressed in decision-making. Aspo maintains a list of related parties and verifies any changes at least once a year. If related party transactions are significant for Aspo and differ from regular business activities, or have been carried out on the basis of unusual market conditions, decision-making processes associated with these related party transactions must be described in financial statements.

Aspo's related party transactions are described in Note 5.2 (Related parties) of the consolidated financial statements. Related party transactions are not significant for the company, nor do they differ from the company's normal business activities, and they have been carried out at normal market conditions.

#### INSIDER MANAGEMENT

Aspo Group complies with the EU regulation on market abuse (EU No 596/2014) and regulations issued pursuant to it, including the insider instructions of Nasdag Helsinki Oy.

Permanent insiders of Aspo Plc include members of the Board of Directors, the Group's Executive Committee, the auditor and other individuals who have regular access to insider information. Individuals working in managerial positions at Aspo Plc include members of the Board of Directors and the Group's Executive Committee. When necessary, Aspo establishes and maintains project-specific insider registers regarding individuals who participate in the preparation of insider projects.

The 30-day closed window preceding the publication of interim reports, half year financial reports and financial statements applies to individuals working in managerial positions at Aspo and to permanent insiders. During the closed window, transactions using Aspo's shares and other financial instruments in one's own name or in the name of a third party are not permitted. Furthermore, individuals entered in project-specific insider registers cannot trade on securities issued by the company during the specific project period. Individuals working in managerial positions at Aspo and their related parties must report any business transactions associated with the company's financial instruments to the company and the Finnish Financial Supervisory Authority.

The Group's CFO is responsible for the control and monitoring of insider issues.

Aspo Plc's insider register and project-specific insider registers are maintained in the Sire service, an application service provided by Euroclear Finland for its customers to maintain registers associated with insider management.

Aspo Plc's report on the Corporate governance statement and Remuneration Report for 2021 are available on Aspo's website at www.aspo.com.

# Board of Directors

**DECEMBER 31, 2021** 

#### HEIKKI WESTERLUND

M.Sc. (Econ.), born in 1966 Board professional

Chairman of the Board since 2021

Member of the Board since 2020

Chairman of the Remuneration Committee since 2021

Member of the Audit Committee in 2020

Independent of the company and its major shareholders

Shareholdings in Aspo on December 31, 2021: 15,000 shares, or 0.05% of the total number of shares,

held by related party Heiwes Oy: 20,000 shares, or 0.06% of the total number of shares.

No holdings or rights based on share-based incentive plans.

## PATRICIA ALLAM

M.Sc. (Econ.), MBA (IMD), born in 1985 Head of Investor Relations (Amsterdam), Aeascap Life Sciences

Member of the Board since 2021 Member of the Audit Committee since 2021

Independent of the company, dependent on its major shareholders

Shareholdings in Aspo on December 31, 2021: 6,371 shares, or 0.02% of the total number of shares,

held by related party Havsudden Oy Ab: 3,262,941 shares, or 10.38% of the total number of shares.

Aspo's hybrid bond 2020: EUR 0.2 million, EUR 1.1 million held by related party Havsudden Oy Ab.

No holdings or rights based on share-based incentive plans.

#### MAMMU KAARIO

Master of Laws with court training, MBA, born in 1963

Vice Chairman of the Board since 2018

Member of the Board since 2012

Chairman of the Audit Committee since 2017

Member of the Audit Committee since 2012

Independent of the company and its major shareholders

Shareholdings in Aspo on December 31, 2021: 10,000 shares, or 0.03% of the total number of shares.

No holdings or rights based on share-based incentive plans.

#### MIKAEL LAINE

M.Sc. (Econ.), born in 1964 SVP, Strategy, Cargotec Corporation, 2014–

Member of the Board since 2016

Member of the Audit Committee since 2016

Independent of the company and its major shareholders

Shareholdings in Aspo on December 31, 2021: 10,000 shares, or 0.03% of the total number of shares.
Aspo's hybrid bond 2020: EUR 0.2 million.
No holdings or rights based on share-based incentive plans.

#### SALLA PÖYRY

D.Sc. (Econ.), CEFA, born in 1984 Chairman of the Board, Procurator-Holding Oy, 2015– Chairman of the Board, Managing Director, Aspana Ab, 2021–

Member of the Board since 2016

Member of the Remuneration Committee since 2020

Member of the Audit Committee from 2016 to 2020

Independent of the company and its major shareholders

Shareholdings in Aspo on December 31, 2021: 1,000 shares, or 0.003% of the total number of shares,

held by related party Procurator-Holding Oy: 514,882 shares, or 1.64% of the total number of shares.

Aspo's hybrid bond 2020: EUR 1.5 million held by related party Procurator Holding Oy

No holdings or rights based on share-based incentive plans.

## TATU VEHMAS

Bachelor of Science, born in 1994 Chairman of the Board, AEV Capital Holding Oy, 2020– CEO, TAAVi Capital Oy, 2020–

Member of the Board since 2018

Member of the Remuneration Committee since 2019

Member of the Audit Committee since 2020 and in 2018–2019

Independent of the company, dependent on its major shareholders

Shareholdings in Aspo on December 31, 2021: 42,790 shares, or 0.14% of the total number of shares, held by related party AEV Capital Holding Oy: 3,213,535 shares, or 10.23% of the total number of shares.

Aspo's hybrid bond 2020: EUR 2.0 million

No holdings or rights based on share-based incentive plans.



**DECEMBER 31, 2021** 

#### ROLF JANSSON

M.Sc. (Eng.), M.Sc. (Econ.), born in 1969 CEO, Aspo Plc, August 2021-

#### KEY WORK EXPERIENCE

President and CEO, VR-Group Ltd, 2016–2021 SVP, Logistics, VR-Group Ltd, 2011-2016 SVP, Corporate Development, VR-Group Ltd, 2009-2011 Executive Director, Nordean Corporate Finance, 2007-2009

Principal, Booz Allen Hamilton, 1999-2007 Senior consultant, Smg consulting, 1995–1999

#### KEY POSITIONS OF TRUST

Chairman of the Board; NRC Group ASA, ESL Shipping Ltd, Kauko Ltd, Leipurin Plc, Telko Ltd Vice Chairman of the Board; East Office of Finnish Industries

Member of the Board; Varma Mutual Pension Insurance Company, Sarlin Group Oy Ab

#### SHAREHOLDING

Shareholdings in Aspo on December 31, 2021: no Aspo shares

#### HELI ARANTOLA

D.Sc. (Econ.), born in 1969 Managing Director, Leipurin Plc, 2020-

#### KEY WORK EXPERIENCE

Executive and business management positions, HKScan Corporation, 2017–2019 Executive and business management positions, Fazer Group, 2010–2017

#### KEY POSITIONS OF TRUST

Member of the Board: S-Pankki Oy, Tobii AB, Midsona AB

#### SHAREHOLDING

Shareholdings in Aspo on December 31, 2021: no Aspo shares

#### MIKKO HEIKKILÄ

M.Sc. (Tech.), born 1984 Vice President, Corporate Development, Aspo Plc, September 2021-

#### KEY WORK EXPERIENCE

Investment Manager, Onvest, 2019-2021 Management consultant, McKinsey & Company,

Management consultant, Capacent Oy, 2012-2015 Development engineer, Konecranes Corporation, 2010-2012

## KEY POSITIONS OF TRUST

Member of the Board: Leipurin Plc, Kauko Ltd

#### SHAREHOLDING

Shareholdings in Aspo on December 31, 2021: no Aspo shares

#### KEIJO KERÄNEN

M.Sc. (Econ.), born in 1977 Group Treasurer, Aspo Plc, 2020-

#### KEY WORK EXPERIENCE

VP Group Treasury & Investor Relations, HKScan Corporation, 2017-2020

VP Group Treasury, HKScan Corporation, 2013-

Management positions in Treasury and Investor Relations, Lassila & Tikanoja Plc, 2005-2013 Audit associate, Grant Thornton, 2001–2005

#### SHAREHOLDING

Shareholdings in Aspo on December 31, 2021: 26,362 shares, or 0.08% of the total number of shares.

## ■ MATTI-MIKAEL KOSKINEN

M.Sc. (Econ.), born in 1972 Managing Director, ESL Shipping Ltd, 2013-

#### KEY WORK EXPERIENCE

Managing Director, Meriaura Ltd, 2007–2013 Chartering Manager, Deputy Managing Director, Meriaura Ltd. 2004-2006 Consultant, The World Bank, 2004 Project researcher, Turku School of Economics and Business Administration, 2003-2004

#### KEY POSITIONS OF TRUST

Chairman of the Board: Finnish Shipowners' Asso-

Member of the Board: International Chamber of Shipping, Finnish Waterway Association, Finnish Coal info Hiilitieto ry

Member, ICC Finland Business Council

#### SHAREHOLDING

Shareholdings in Aspo on December 31, 2021: 52.957 shares, or 0.17% of the total number of shares

#### ARTO MEITSALO

M.Sc. (Econ.), born in 1963 CFO, Aspo Plc, 2009-Managing Director, Aspo Services Ltd, 2013-

#### KEY WORK EXPERIENCE

Managing Director (acting), Kauko Ltd, 2018-04/2019 President, Kauko-Telko Ltd, 2008

CFO, Kauko-Telko Ltd, 2007 Director, Kaukomarkkinat Ltd, 2005-2007 Group Controller, Kaukomarkkinat Ltd, 2002-2005 Financial Accountant, Bank of Finland, 1993-2002 Financial Accountant, Kaukomarkkinat Ltd, 1989-1993

#### KEY POSITIONS OF TRUST

Chairman of the Committee: Federation of Finnish Commerce, Trade Policy Committee Chairman of the Board: Kauko Ltd Vice Chairman of the Board: Silmäsäätiö

#### SHAREHOLDING

Shareholdings in Aspo on December 31, 2021: 57,696 shares, or 0.18% of the total number of shares.

#### MIKKO PASANEN

M.Sc. (Econ.), born in 1973 Managing Director, Telko Ltd., 2019-

#### KEY WORK EXPERIENCE

CEO, Onninen Ov. 2016-2018 Vice President, Kesko, 2010 - 2018 Country Director for Russia, Rautakesko Ov. 2007-

CFO, Rautakesko Russia, 2005-2007 Management positions, Outokumpu Copper Products. 2000 - 2005

#### KEY POSITIONS OF TRUST

Member of the Board: European Association of Chemical Distributors (FECC), The Association of Finnish Technical Traders, Teknisen Kaupan Palvelut-TKP Ov

Member of the Committee: Finnish Commerce Federation, the Russian Trade Committee Deputy Member of the Board: East Office of Finnish Industries Ov

#### **SHAREHOLDING**

Shareholdings in Aspo on December 31, 2021: 30.004 shares, or 0.1% of the total number of shares

#### TONI SANTALAHTI

LL.M. born in 1971 Director, Legal Affairs, Aspo Plc, 2017-

#### KEY WORK EXPERIENCE

Group Legal Counsel, Aspo Plc, 2009–2017 Administrative Manager/Corporate Lawyer, Kauko-Telko Ltd, 2006-2009 Key Position of Trust Chairman of the Board: Olarin Huolto Oy Vice Chairman of the Board: Tapiolan Lämpö Oy

#### **SHAREHOLDING**

Shareholdings in Aspo on December 31, 2021: 20,427 shares, or 0.07% of the total number of shares.



**DECEMBER 31, 2021** 



#### Rolf Jansson

Chairman of the Board since 2021

#### Mikko Niini

M.Sc. (Tech.)

Chairman of the Board: Navidom Oy, Rauma Marine Constructions Oy Member of the Board since 2012

#### Kimmo Nordström

Senior Adviser, Partner, Capstan Ltd Member of the Board since 2016

#### Ulla Tapaninen

Ph.D.

Tenured Associate Professor, Tallinn University of Technology Member of the Board since 2012

#### LEIPURIN PLC

#### Rolf Jansson

Chairman of the Board since 2021

#### Jukka Havia

M.Sc. (Econ.)

Chief Financial Officer, Evac Group Member of the Board since 2014

#### Mikko Heikkilä

D.Sc. (Tech.)

Vice President, Corporate Development, Aspo Plc Member of the Board since 2021

#### Kaisa Poutanen

D.Sc. (Tech.)

Senior Advisor, VTT Technical Research Centre of Finland Advisor, Nordic FoodTech Venture Capital Member of the Board since 2014

#### Harri Sivula

M.Sc. (Admin.)

Board professional

Member of the Board 2010-2013 and since 2014

#### TELKO LTD

#### Rolf Jansson

Chairman of the Board since 2021

#### Ralf Holmlund

M.Sc. (Econ.)

Board professional

Member of the Board since 2018

#### Elina Piispanen

M.Sc. (Econ.)

Board professional

Managing Director, Fit Advice Oy

Member of the Board since 2017

## KAUKO LTD

#### Arto Meitsalo

Chairman of the Board since 2021

#### Mikko Heikkilä

Member of the Board since 2021

#### Rolf Jansson

Member of the Board since 2021

#### **ASPO'S OPERATING MODEL**

Aspo aims to achieve sustainable long-term growth by re-investing earned profits in profitable investment objects and by taking steps towards a compounder profile. Aspo enables growth for the businesses it owns and aims to improve their profitability and earnings by developing them and ensuring steady cash flows. The goal is to assume an even more active role in mergers, acquisitions, and other restructuring activities as well as in growth investments in the owned businesses. Aspo focuses especially on B-to-B industrial services, and its key clusters include logistics and trade.

In 2021, Aspo's reportable segments were ESL Shipping, Leipurin and Telko. Other operations consist of Aspo Group's administration, the financial and ICT service center, and a small number of other functions not covered by businesses.

Aspo announced in December that the Kauko operating segment and Vulganus Oy, part of the Leipurin segment, have been defined as non-core businesses for Aspo. As a result, the Kauko operating segment has been classified as a discontinued operation in the Group reporting

in accordance with IFRS, and its results and balance sheet items are reported separately from Aspo Group's continuing operations. In the statement of comprehensive income the figures of the comparative periods have been restated. In the balance sheet, the assets of the Kauko operating segment are reported under "Assets held for sale" and liabilities under "Liabilities related to assets classified as held for sale". Vulganus Oy's assets and liabilities classified as held for sale are presented similarly. In the statement of comprehensive income, Vulganus is reported as part of the Leipurin seqment's figures and Aspo Group's continuing operations. The reporting of balance sheet items on separate rows starts at the time of classification, and the comparative period's figures have not been restated.

#### **COMPLEMENTARY REPORTS**

Aspo Plc has released a separate 2021 Corporate Governance Statement. In addition, Aspo will release a report on non-financial information as required by the Finnish Accounting Act and information on EU taxonomy in line with the regulation of the European Parliament and of the Council (EU) 2020/852 in form of its Sustainability Report simultaneously with this Management Report. Both reports will be released on the company's website at www.aspo.com/en.

#### ASPO GROUP KEY FIGURES

	2021	2020	2019	2018	2017
Net sales, MEUR	573.3*	474.3*	587.7	540.9	502.4
Profit for the period, MEUR	25.3	13.4	16.1	14.2	19.4
% of net sales	4.4	2.8	2.7	2.6	3.9
Operating profit, MEUR	36.9*	16.7*	21.1	20.6	23.1
% of net sales	6.4*	3.5*	3.6	3.8	4.6
Profit before taxes, MEUR	33.0*	12.2*	18.2	16.4	21.1
% of net sales	5.8*	2.6*	3.1	3.0	4.2
Earnings per share (EPS), EUR	0.76	0.39	0.47	0.42	0.56
Continuing operations EPS, €	0.86*	0.30*			
Discontinued operations EPS, €	-0.10	0.09			
Return on equity (ROE), %	20.8	11.4	13.5	12.4	17.1
Equity ratio, %	32.0	30.1	30.1	29.5	35.6
Gearing, %	129.4	149.0	162.2	154.4	103.9
Net cash flow from operating activities	44.0	65.0	52.5	20.3	17.4
Free cash flow	27.5	56.0	45.2	-34.8	0.9

<sup>\*</sup> Continuing operations

- 1) Figures for continuing operations in 2021 include an impairment loss of EUR 4.3 million recognized on Leipurin's goodwill, and an impairment loss and restoration provision totaling EUR 0.8 million recognized on the fixed assets of Telko's Rauma terminal.
- 2) The profit for the period in 2020 and 2021 includes the results of discontinued operations and, as a result, the figures of 2021 also includes the impairment loss of EUR 3.4 million recognized on Kauko's goodwill.
- 3) Year 2019 figures are affected by the decision issued by the Administrative Court in December 2019 to reduce the additional taxes imposed on Telko in 2015, which increased the financial income, in particular, and improved earnings per share by EUR 0.05.
- 4) Year 2018 figures include the impairment loss of EUR 4.8 million recognized on Kauko's goodwill.
- 5) The comparability of the key figures is affected by the adoption of IFRS 16 Leases on January 1, 2019.
- 6) Accounting principles for the key figures are presented on page 71.

	2021 MEUR	2020 MEUR	Change MEUR	Change %
ESL Shipping	191.4	148.4	43.0	29.0
Telko	268.8	224.9	43.9	19.5
Leipurin	113.1	101.0	12.1	12.0
Continuing operations, total	573.3	474.3	99.0	20.9
Discontinued operations	13.1	26.4	-13.3	-50.4
Net sales total	586.4	500.7	85.7	17.1

## OPERATING PROFIT BY SEGMENT

	2021 MEUR	2020 MEUR	Change MEUR	Change %
ESL Shipping	26.8	7.6	19.2	252.6
Telko	20.4	12.6	7.8	61.9
Leipurin	-2.4	1.4	-3.8	-271.4
Muu toiminta	-7.9	-4.9	-3.0	-61.2
Continuing operations, total	36.9	16.7	20.2	121.0
Discontinued operations	-3.0	2.6	-5.6	-215.4
Total	33.9	19.3	14.6	75.6

#### NET SALES BY MARKET AREA

	2021 MEUR	2020 MEUR	Change MEUR	Change %
Finland	175.2	150.6	24.6	16.3
Scandinavia	109.4	77.9	31.5	40.4
Baltic countries	54.8	46.0	8.8	19.1
Russia, other CIS countries and Ukraine	155.2	141.5	13.7	9.7
Other countries	78.7	58.3	20.4	35.0
Continuing operations, total	573.3	474.3	99.0	20.9
Discontinued operations	13.1	26.4	-13.3	-50.4
Total	586.4	500.7	85.7	17.1

#### **OPERATING ENVIRONMENT IN 2021**

Aspo's operating environment is recovering from the negative business impacts caused by the coronavirus pandemic. Demand for goods and services has grown rapidly, which has improved Aspo's operating conditions. At the same time, however, increased demand, and the shortage of shipping containers and components, has slowed down supply chain operations and increased price pressures. In western markets, business operations have increased rapidly close to the pre-pandemic level. In eastern markets, the Russian ruble has remained weak in relation to the euro, even though the price of oil has increased markedly. Demand has also grown rapidly in Russia, causing prices to increase in almost all sectors, while consumers' real income has decreased. Growing political tensions in Eastern Europe and any escalation of the situation may have a negative impact on the operations of Aspo's subsidiaries in the eastern markets.

Coronavirus restrictions imposed on societies continue to have an impact on consumer behavior and demand. Correspondingly, the pandemic increases costs and decelerates the company's operations and supply chains. Sudden changes in the spread and management of coronavirus may cause the operating environment to change rapidly.

#### **EARNINGS**

Operating profit for Aspo Group's continuing operations increased significantly during the financial year to EUR 573.3 (474.3) million. The operating profit of the Group's continuing operations broke a new record at EUR 36.9 (16.7) million. Earnings per share of continuing

operations increased to EUR 0.86 (0.30), and return on equity was above the target level of 20% throughout the year.

ESL Shipping's net sales in 2021 increased significantly from the weak comparative period due to the initial shock reaction to the coronavirus pandemic, amounting to EUR 191.4 (148.4) million. ESL Shipping's operating profit for the financial year reached a new record at EUR 26.8 (7.6) million, and its operating profit rate was 14.0% (5.1%). Telko's net sales grew by 20% in 2021 to EUR 268.8 (224.9) million. The significant increase in net sales, rising prices and operational efficiency raised Telko's full-year operating profit clearly to a record-high level. Telko's operating profit increased by 62% to EUR 20.4 (12.6) million. Leipurin's net sales for the financial year increased by 12%, driven by Finland and the Baltic region, amounting to EUR 113.1 (101.0) million. Leipurin's full-year operating loss, including the impairment loss, was EUR -2.4 (1.4) million. The operating result of other operations was EUR -7.9 (-4.9) million.

The Group's main market areas are Finland, Scandinavia, the Baltic countries, and eastern markets (Russia, other CIS countries, and Ukraine). Net sales grew in all market areas. The significant increase in net sales in Scandinavia and the lower increase in net sales in eastern markets than in other market areas resulted from ESL Shipping's rapid growth, Telko's acquisition of ILS Group in the final quarter of 2020 in Sweden, and structural changes in Leipurin's markets in Russia.

The Group's cash flow from operating activities was EUR 44.0 (65.0) million. The impact of the change in working capital on cash flow during the review period was EUR -22.0 (23.0) million, mainly due to an increase in Telko's inventories. Free cash flow was EUR 27.5 (56.0) million. Part of ESL Shipping's dockage investments were postponed to 2021 due to the pandemic, which, in addition to the increase in Telko's inventories, reduced the free cash flow.

MEUR	2021	2020
Interest-bearing liabilities	185.1	201.4
Cash and cash equivalents	17.7	32.3
Net interest-bearing debt	167.4	169.1

Net interest-bearing debt remained at the comparative period's level, and gearing decreased to 129.4% (149.0%). The Group's equity ratio improved and was 32.0% (30.1%) at the end of the year. Lease liabilities accounted for EUR 21.3 (20.6) million of interest-bearing liabilities on the closing date.

Net financial expenses decreased to EUR -3.9 (-4.5) million. The average interest rate of interest-bearing liabilities, excluding lease liabilities, was 1.4% (1.5%).

The Group's liquidity position remained strong. Cash and cash equivalents stood at EUR 17.7 (32.3) million at the end of the year. Committed revolving credit facili-

ties totaled EUR 40.0 million and were fully unused, as in the comparative period. EUR 5 (11) million of Aspo's EUR 80 million commercial paper program were in use.

During the final quarter, Aspo extended the maturity structure of its loans. The company restructured a bilateral bank loan of EUR 15 million, about to mature in 2022, with a new loan agreement which will mature in 2025. The agreement also includes a one-year option. In addition, the company repaid an EUR 11 million private placement bond issued in 2015 and signed a new bilateral loan agreement of EUR 10 million. The loan period is six years, and the agreement includes a one-year option.

#### **FINANCIAL TARGETS**

On December 1, 2021, Aspo published new long-term financial targets:

- Operating profit: 8% (previously 6%)
- Annual increase in net sales: 5–10% (new target)
- Return on equity: more than 20%
- Gearing: less than 130%

The operating profit rate of the Group's continuing operations increased significantly in 2021 to 6.4% (3.5%). The Group's operating profit rate, including discontinued operations, was 5.8% (3.9%). Aspo's net sales increased by 21% in 2021, reaching the 2019 level. Return on equity improved significantly and was 20.8% (11.4%). Gearing decreased to 129.4% (149.0%).

#### **EVENTS AFTER THE FINANCIAL YEAR**

After the end of the financial year, ESL Shipping sold Espa, its smallest towed barge of 9,000 tonnes, built in 1987, to an Estonian buyer as part of the strategic modernization of its fleet. Sales gains of EUR 1.5 million will be recognized during the first guarter of 2022.

#### **OUTLOOK FOR 2022**

The general uncertainty in markets has also continued after the previous year. However, there are signs in the operating environment of becoming accustomed to the uncertainty caused by coronavirus pandemic restrictions on movement, and economic activities have picked up. The decrease in industrial production has stabilized or turned to a slight increase in the main market areas of Aspo's businesses. Raw material prices are expected to remain high or increase moderately. The coronavirus pandemic will continue to have an impact in 2022, while it is still difficult to estimate for how long movement and financial restrictions that reduce business operations remain in force. Growing political tensions in Eastern Europe and any escalation of the situation may have a negative impact on the operations of Aspo's subsidiaries in the eastern markets.

#### **GUIDANCE FOR 2022**

Aspo Group's comparable operating profit remains at the same level as in 2021 (EUR 42.4 million).

Comparable operating profit includes the following items: Operating profit +/- capital gains and losses, goodwill impairment losses and other items affecting comparability.

#### **ASPO'S BUSINESS OPERATIONS**

## **ESL Shipping**

ESL Shipping is the leading dry bulk cargo company in the Baltic Sea region. ESL Shipping's operations are mainly based on longterm customer contracts and established customer relationships. At the end of the financial year, the shipping company's fleet consisted of 51 vessels with a total capacity of 473,000 deadweight tonnage (dwt). Of these, 24 were wholly owned (74% of the tonnage), two were minority owned (2%), and the remaining 25 vessels (24%) were time-chartered. ESL Shipping's competitive edge is based on its pioneering role and ability to responsibly secure product and raw material transportation for industries and energy production year-round, even in difficult conditions. The shipping company loads and unloads large ocean liners at sea as special services.

The profitability of all the shipping company's vessel categories was strong during the financial year. In contract traffic, demand for transportation remained very strong until the end of the year, and market freight rates were at a high level in all customer segments and vessel categories. The high demand in contract traffic limited opportunities to direct capacity at spot freight rates at the end of the year. During the fourth quarter, demand for the loading and unload-

ESL Shipping's net sales increased significantly during the financial year from the weak comparative period due to the initial shock reaction to the coronavirus pandemic, amounting to EUR 191.4 (148.4) million. Operating profit increased to record-breaking EUR 26.8 (7.6) million, and the operating profit rate was 14.0% (5.1%).

During the final quarter, a long-term transportation partnership agreement, strategically significant for the shipping company, was confirmed with Metsä Group regarding the transportation of forest industry products and their raw materials. The program for building the new low-emission electric hybrid vessels, ideal for this type of transportation, was announced in September 2021, and it has proceeded as planned. The vessels are expected to start operations from the third quarter of 2023 onwards at three-month intervals.

The long-term development of responsibility and the maintenance of a high level of safety are characteristic to the shipping company's operations. In December, ESL Shipping's new long-term sustainability goals were published, in which environmental activities focus on minimizing emissions to the sea and air. The shipping company aims to halve its carbon dioxide emissions per transportation unit by the end of the decade.

During the financial year, the coronavirus pandemic had an impact on crew changes, maintenance and spare parts deliveries on ESL Shipping's vessels due to insufficient flight connections and various travel restrictions. Advance testing and quarantine arrangements for crew members increased costs. In 2021, dockage days totaled 229 (120). Smaller time-chartered vessels were out of service more than usual because of prolonged docking and coronavirus infections, among other reasons.

#### ESL Shipping outlook for 2022

Demand for transportation in the company's main market area in Northern Europe was at a good level in all vessel categories. Most of the use of shipping company's transportation capacity has been secured in the Baltic Sea and Northern Europe through long-term agreements. The estimated transportation volumes of the shipping company's contractual customers are high, especially during the first half of the year. The general development of raw material and cargo markets will have the highest impact on the financial performance of the shipping company's largest Supramax vessels. Considering the longterm trend, the cargo prices of large vessels continue to be at a high level.

In the smaller vessel category, the price level of time-chartered vessels has increased significantly for 2022, and the availability of additional capacity is expected to be low, at least during the first half of the year. The cargo price levels of customer agreements,

which have increased significantly in part, compensate for the increases in cost levels.

Any coronavirus restrictions on the activities of societies, customers' production plants, and ports may have an impact on demand and the shipping company's operations during the first part of the year, in particular. While the determined preventive measures taken to protect the personnel's health security will continue, a high sick leave rate may result in an acute shortage of crew members and, thus, cause disruptions in vessel operations that will be difficult to predict.

In Northern Europe, there continues to be considerable growth in interest among customers in environmentally friendly maritime transport that produces as low carbon emissions as possible. In addition to ESL Shipping's investments in new highly environmentally friendly vessels, the shipping company is preparing long-term cooperation with leading energy suppliers to provide sea transportation with even lower carbon emissions, and even fossil-free transportation, in the future.

With regard to the order placed for the Green Coaster electric hybrid vessels and its options, the shipping company is investigating investors' interest in the ownership and operations of vessels following the pooling arrangement, which is a common practice in international shipping operations. The aim is to accelerate ESL Shipping's operational growth and improve its profitability and return on capital.

During 2022, three larger and four smaller vessel units will be docked for a total of 100 days. After these dockages, all vessels owned by ESL Shipping will be equipped with ballast water treatment systems that meet new environmental regulations.

#### Telko

Telko is a leading expert in and supplier of plastic raw materials, industrial chemicals and lubricants. It operates as a sustainable partner in the value chain, bringing wellknown international principals and customers together. Its competitive edge is based on strong technical support, efficient logistics and local expert service both in the east and the west. Telko operates in Finland, the Baltic countries, Scandinavia, Poland, Romania, Russia, Belarus, Ukraine, Kazakhstan, Uzbekistan, and China. According to its strategy, Telko participates actively in market consolidation.

Telko's net sales grew by 20% in 2021 to EUR 268.8 (224.9) million. Growth was significant in all business areas: the net sales of the plastics business increased by 19.4% to EUR 146.7 (122.9) million, the net sales of the chemicals business increased by 12.1% to EUR 83.6 (74.6) million, and the net sales of the lubricants business increased by 40.5% to EUR 38.5 (27.4) million.

The significant increase in net sales, rising prices and operational efficiency raised Telko's operating profit clearly to a recordhigh level. Telko's operating profit grew by

According to the stock exchange release published by Aspo in December, Kauko has been classified as a discontinued operation. As a result, Kauko's figures are no longer reported as part of the Telko segment. Kauko's figures have been eliminated from Telko's actual figures for 2021 and comparative figures have been restated.

Demand remained high in all of Telko's business operations during the financial year, while difficulties in availability restricted the development of business volumes. Prices remained high in all operations.

#### Telko outlook for 2022

Telko's short-term outlook is positive, albeit it involves significant uncertainties. The availability and logistics issues that dominate the raw material markets are expected to persist at least during the first half of the year. The exceptional uncertainty resulting from the coronavirus pandemic has not been eliminated. This is reflected above all in challenges in imports from Asia, but also in constant bottlenecks in logistics chains within Europe.

Telko's certain customer groups suffer from production difficulties due to the low availability of raw materials and components independent of Telko. This will have an indirect impact on demand for Telko's products. The high prices of energy and crude oil contribute to the high price level of raw materials. Demand for products is expected to remain at a generally good level. Telko's investments in higher added-value products will continue and, as a result, the average profit margin level is expected to increase. Growing political tensions in Eastern Europe and any escalation of the situation may have a negative impact on Telko's operations in the eastern markets.

Telko announced the progress of its strategy at Aspo's Capital Markets Day on December 1, 2021. As a result of the changes made in the business and management model, Telko is ready to move on to a period of stronger growth in its strategy. Starting from 2022, Telko will seek not only organic growth, but also acquisitions that accelerate the achievement of the strategic goals set for Telko.

#### Leipurin

Leipurin operates as part of the food chain, acquiring raw materials in global markets and domestic companies and supplying them through its effective logistics chain according to customer needs. Leipurin operates in eight countries that have been

grouped into three regional organizations, each being responsible for their financial performance: Finland, East, and the Baltic region. Leipurin serves bakery, food industry and foodservice customers by providing raw materials and by supporting product development and recipes for new products. In addition to raw materials, Leipurin's product categories include various supplies and machines for the same customer segments. Leipurin uses leading international manufacturers as its raw material and machinery supply partners.

In the separate machinery business, Vulganus Oy manufactures and maintains refrigeration and freezing solutions in the food industry through its spiral products. Aspo announced in December that it will explore strategic options for Vulganus Oy, part of Leipurin, and it has been defined as a business outside Aspo's core operations. Vulganus has been classified as available for sale, but its results are still reported as part of the Leipurin segment.

An impairment loss of EUR 4.3 million was recognized on Leipurin's goodwill during the final quarter. Of the impairment loss, the foodservice business accounted for EUR 3.0 million and machine manufacturing EUR 1.3 million. The outlook for the foodservice business is more moderate, and the financial performance of the machine manufacturing business has fallen short of its targets.

Leipurin's net sales in 2021 increased by 12% from the previous year, driven by Finland and the Baltic region, to EUR 113.1 (101.0) million, including Vulganus Oy's net

sales, and nearly reaching the 2019 level. The product mix of raw materials has been changed in all markets to respond to the changed demand among customers, and the company has been able to operate during the pandemic without losing significant growth. The prices of Leipurin's raw materials generally increased, even though price volatility remained high. The share of technical products has decreased slightly, and relative sales of basic raw materials has increased. Consumer demand has shifted to product groups of lower price levels. Restrictions on travel and gatherings continue to have a negative impact on the completion of product development projects.

Leipurin's full-year operating result, including the impairment loss recognized on goodwill, was EUR -2.4 (1.4) million. The operating profit rate was -2.1% (1.4%). The full-year operating profit, excluding the impairment loss recognized on goodwill, would have increased to EUR 1.9 million, and the operating profit rate would have been 1.7%, while Leipurin's operating profit target is 5%.

In 2021, Vulganus's full-year net sales were EUR 7.0 (5.3) million, and its operating loss was EUR 0.5 (0.4) million. The operating loss rate was 6.7% (7.4%).

#### Leipurin outlook for 2022

Coronavirus restrictions vary in Leipurin's operating countries. The markets and the situation involving Leipurin's customers are expected to return to normal if restrictions are lifted favorably in the future. While

The impact of the pandemic and extreme weather conditions on global supply chains will be emphasized, affecting the availability of certain raw materials and general delivery times. Raw material prices are increasing rapidly. Sanctions imposed on the eastern markets prevent certain raw materials from being imported from the EU states, which will change the local raw material markets. In addition, growing political tensions and any escalation of the situation may have a negative impact on Leipurin's operations in the eastern markets.

The management of payment defaults and claims has succeeded well at present. If the pandemic is prolonged, risks of payment defaults and bankruptcies will increase among customers and suppliers.

The performance management program launched in 2021 will develop the data management capabilities and help to improve the commercial performance. Group-wide category management is a key tool so that the efficient supply and logistics chains can be used as productively as possible. Improvements related to the management model already increased financial performance during 2021.

Vulganus's order book for 2022 has been confirmed to be excellent.

#### STRUCTURAL ARRANGEMENTS

Telko acquired all shares in Estonian company Mentum AS, and the transaction was completed on December 31, 2021. Mentum AS is Castrol's strategic Estonian partner which distributes high-quality lubricants in the vehicle, industrial and marine sectors in the Baltic region. The transaction will increase Telko's annual net sales by roughly EUR 10 million.

During the 2021 financial year, AtoBatC Holding AB was merged into its sister company AtoBatC Shipping AB, and ILS Nordic AB and Autolubes Nordic AB were merged into their sister company Telko Sweden AB. In addition, Bomanship Europe Unipessoal Lda, a Portuguese company belonging to the ESL Shipping segment, was discontinued, and new companies AtoBatC Shipping Cyprus Ltd was established in Cyprus and ESL Shipping Russia LLC in Russia.

#### INVESTMENTS

MANAGEMENT REPORT

In 2021, Aspo Group's investments totaled EUR 15.9 (4.7) million. The investments mainly consisted of the docking of ESL Shipping's vessels, during which they were also equipped with new ballast water treatment systems that meet the new environmental regulations.

#### INVESTMENTS

MEUR	2021	2020	2019
Investments in intangible and tangible assets	15.9	4.7	19.9

#### **PERSONNEL**

The total employee benefit expenses of the Group in 2021 amounted to EUR 50.7 (42.3) million. The number of Aspo Group's personnel at the end of the year also includes the number of the Kauko operating segment's personnel (22 (22)). Salaries and fees during the financial years 2021 and 2020 represent the amounts of continuing operations and hence do not include the share of Kauko operating segment. More detailed information about the personnel is presented in Aspo's Sustainability Report.

## PERSONNEL

	2021	2020	2019
Number of personnel, December 31	950	896	931
Average number of personnel	918	903	944
Salaries and fees during the financial year, MEUR	42.5	36.2	38.5

#### Remuneration

On February 11, 2021, Aspo's Board of Directors decided to continue the sharebased incentive plan for the Group's key personnel and to establish a new share-based incentive plan for 2021–2023. The aim of

the plan is to align the objectives of the shareholders and key employees in order to increase the value of the company in the long term, to retain key employees in the company, and to offer them a competitive

reward plan based on earnings and accumulating the company's shares.

The rewards to be paid under the 2021– 2023 share-based incentive plan are based on the Group's earnings per share (EPS) during the 2021 financial year. The shares paid as remuneration may not be transferred during the restriction period, which will end on December 31, 2023. Participation in the scheme and obtaining rewards require that participants allocate the freely transferable company shares they hold to the plan or acquire the company's shares up to the quantity determined by the Board of Directors.

The share-based incentive plan is directed at around 20 people, including the members of the Group Executive Committee. The rewards payable based on the plan correspond to a maximum total value of 204,000 Aspo Plc shares, also including the proportion to be paid in cash. The share-based incentive plan began to accumulate costs from the second quarter.

The EPS target, acting as an earnings criterion for the share-based incentive plan, was fully met during the 2021 financial year. Based on the share-based incentive plan, a total of 67,100 of treasury shares will be transferred and a maximum amount equaling the value of the shares will be paid in cash to cover taxes.

#### RESEARCH AND DEVELOPMENT

Aspo Group's R&D focuses, according to the nature of each segment, on developing operations, procedures and products as part of the customer-specific operations, which means that the development inputs are

included in other operating expenses and are not capitalized.

#### **SUSTAINABILITY**

Aspo's businesses aim to be pioneers in sustainability in their respective sectors. Sustainability is a key factor in guiding our management system and the process of investigating new investment objects. During 2021, Aspo completed a large-scale process to set goals for each business. The process included materiality assessments, stakeholder interviews and a benchmarking analysis, covering each company's industry.

Key sustainability themes have been defined for Aspo's businesses:

- Increasing our business operations, while reducing their environmental loads
- Improving the Aspo experience for people in our value chain
- Advancing the practices of good governance at all levels

To support the selected themes and our sustainability commitments, Aspo has defined new ESG targets for significant parts of the Group and its businesses. They are presented in more detail in the Aspo Sustainability Report. In 2022, we will prepare a separate sustainability program for Aspo and develop the collection of sustainability data in our businesses.

Aspo's different businesses partly have highly different focus areas in their sustainability. ESL Shipping has actively reduced its environmental footprint by minimizing its fleet's emissions and energy consumption. The operations of Leipurin focus on product safety, and the reduction of waste and wastage. Product safety is also essential for Telko, which acts as a link between industrial customers and international raw material manufacturers. However, Aspo's Code of Conduct defines a common set of rules for responsible business in all the Group's subsidiaries.

Since 2018, Aspo has been a member of the UN's Global Compact initiative, and the Group's operations are steered by the ten Global Compact principles related to human rights, working life principles, the environment and the prevention of corruption. Every year, Aspo reports the fulfillment of the Global Compact principles as part of the report on non-financial information in accordance with the requirements set out in the Finnish Accounting Act and EU Directive 2014/95/EU. The Board of Directors of Aspo approves and signs the information annually when approving the financial statements. In 2019, Aspo also became a member of the corporate responsibility network FIBS.

In addition to setting the sustainability targets, Aspo started, during 2021, to investigate the impact of the EU's classification system for environmentally sustainable economic activities (EU taxonomy) on the Group's businesses and reporting practices.

#### **RISKS AND RISK MANAGEMENT**

Companies must approve a certain risk level, relative to which business targets are set. Aspo also involves different risks associated with normal operations and business-specific activities.

The purpose of risk management is to contribute to the achievement of the Group's goals. Risk management aims to proactively identify and manage potential problems and to identify and utilize business opportunities.

Risk management supports the development and implementation of Aspo's strategy.

The purpose of risk management is that:

- Aspo has an effective risk management model, and related processes integrated into Aspo's business management.
- Managers have access to high-quality and up-to-date information on business risks and their management measures, providing support for decision making.
- The probability of the realization of risks and unexpected events, and their impact on finances and the reputation can be mitigated effectively.
- Risk management measures and selected control measures are based on Aspo's willingness to take risks and ability to tolerate risks.
- Cooperation in risk management is effective between Aspo's different husinesses.

Aspo has strategic, operational, loss and financial risks. Strategic risks include risks that have a long-term impact on businesses, such as risks associated with the operating environment, market risks and political/ legislative risks. The management of operational risks is a daily activity in businesses, and they include counterparty risks, price risks associated with raw materials and risks associated with non-conformities. The man-

Globally, there are many geopolitical risk clusters, the development of which is difficult to predict, but which may have an impact on Aspo's businesses. Changes in these regions may be rapid and unpredictable, which is why it is difficult to estimate their potential impact or scale on Aspo's businesses. International sanctions have been imposed, which may also affect Aspo's businesses directly or indirectly. Furthermore, various countries have imposed import duties or other trade restrictions on each other's products. However, for now they have not had any direct impact on Aspo's business operations. Geopolitical tensions can escalate and cause direct damage to business, payments and, at worst, suspend business operations in a crisis area. The crisis can also lead to human, economic and monetary losses. Possible sanctions, including counter-sanctions, could lead to business difficulties and economic losses.

Increased economic activities have caused the prices of many raw materials, components and logistics services to increase rapidly, and increased uncertainties over the functioning of logistics in certain market situations. Aspo may temporarily benefit from this increase in prices, while the prices of purchased raw materials or leased capacity, such as leased vessels, are increasing at the same time. Longer delivery times for spare parts, components and raw materials, and any rapid price changes in different market situations, are also increasing risks. Growing inflation and rising interest rates

may decelerate general economic growth and reduce demand outlook for Aspo's businesses.

In line with its renewed strategy, Aspo aims to increase its steady profitability through acquisitions. Strategy execution may lead to a temporary deterioration in the balance sheet and capital structure in situations where acquisitions require financial investments and consequently may reduce solvency.

The coronavirus pandemic continues to have an impact on Aspo's businesses. Any new variants of coronavirus and their rapid spread may lead to various interruptions and financial losses.

The quantity and probability of the Group's loss risks are assessed regularly. Bidding processes are arranged for general insurance policies and the amounts insured are updated on a regular basis. The amounts insured are sufficient in view of the scope of Aspo's operations, but insurance companies may restrict the validity of insurance policies as a result of risks increasing for various reasons.

Because the future estimates presented in this management report are based on the current situation, they involve risks and other uncertainties, due to which actual future outcomes may differ from the estimates.

#### Financial risks

Aspo Group's financing and financial risk management are centralized in the parent company in accordance with the treasury policy approved by the Board of Directors.

- The refinancing risk is managed by decentralizing interest-bearing liabilities with respect to the counterparty, the form of funding, and maturity.
- The liquidity risk is managed by securing the Group's sufficient cash funds, with committed revolving credit facilities and other financing reserves.
- The company hedges against interest rate changes by tying interest-bearing liabilities partly to floating rate loans and partly to fixed rate loans. In addition, interest rate derivatives can be used for targeting hedging against interest rate risks.
- On a case-by-case basis, the Group uses terms of payment based on advance payments and bank guarantees to hedge against credit risks. Full knowledge of customers is an important part of credit risk management.
- The exchange rate risk is primarily controlled through customer and principal agreements at the business level, and secondarily by using currency derivatives.

A more detailed description of financial risks is presented in Note 5.1 of the consolidated financial statements.

## Internal control and risk management

One of the responsibilities of Aspo's Audit Committee is to monitor the efficiency of the Group's internal control, internal audits and risk management systems. The Audit Committee monitors the risk management process and gives instructions on the nec-

essary measures to prevent strategic risks in particular. In accordance with the internal control principles approved by the Board of Directors, risk management is part of Aspo's internal control, and its task is to ensure the implementation of the Group's strategy, the development of financial results, shareholder value, dividend payment ability, and continuity in business operations. The operational management of each business is responsible for risk management. The management is responsible for specifying sufficient measures and their implementation, and for monitoring and ensuring that the measures are implemented as part of day-to-day operational management. Aspo's Director of Legal Affairs, who reports to the Group CEO, is in charge of risk management.

#### **LEGAL PROCEEDINGS**

Aspo Group's companies are party to some legal proceedings and disputes associated with regular business operations. There were no significant changes in these during 2021. On the basis of the information available and taking into account the existing insurance cover and provisions made, Aspo believes that they do not have any material adverse impact on the Group's financial standing.

#### MANAGEMENT AND AUDITORS

Mammu Kaario, Mikael Laine, Salla Pöyry, Tatu Vehmas and Heikki Westerlund were re-elected to the Board of Directors, and Patricia Allam was elected as a new member. At the Board's organizing meeting held after the Annual Shareholders' Meeting,

The company's CEO has been Rolf Jansson (M.Sc. (Econ.), M.Sc. (Eng.)) from August 16, 2021. He was preceded by Aki Ojanen, eMBA, until August 15, 2021.

Mikko Heikkilä (M.Sc. (Tech.)) started as Aspo's Vice President of Corporate Development on September 1, 2021. Heikkilä reports to Rolf Jansson, Aspo Group's CEO, and is a member of the Group Executive Committee.

The authorized public accountant firm Deloitte Oy has been the company's auditor. Jukka Vattulainen, APA, has been the auditor in charge. The auditor's fee will be paid in accordance with an accepted invoice.

#### **BOARD AUTHORIZATIONS**

## Authorization of the Board of Directors to decide on the acquisition of treasury shares

The Annual Shareholders' Meeting on April 8, 2021 authorized the Board of Directors to decide on the acquisition of no more than 500,000 treasury shares using the unrestricted equity of the company, representing about 1.6% of all the shares in the company. The authorization includes the right to accept treasury shares as a pledge. The authorization is valid until the Annual Shareholders' Meeting in 2022 but not more than 18 months from the approval at the Annual Shareholders' Meeting. The authorization was not exercised during the 2021 financial year.

## Authorization of the Board of Directors to decide on a share issue of treasury shares

The Annual Shareholders' Meeting on April 8, 2021 authorized the Board of Directors to decide on a share issue, through one or several lots, to be executed by conveying treasury shares. An aggregate maximum amount of 900,000 shares may be conveyed based on the authorization. The authorization is valid until the Annual Shareholders' Meeting in 2022 but not more than 18 months from the approval at the Annual Shareholders' Meeting. The authorization was not exercised during the 2021 financial year.

## Authorization of the Board of Directors to decide on a share issue of new shares

The Annual Shareholders' Meeting on April 8, 2021 authorized the Board of Directors to decide on a share issue of new shares against payment. The authorization includes the right of the Board of Directors to decide on all of the other terms and conditions of the conveyance and thus also includes the right to decide on a directed share issue, in deviation from the shareholders' pre-emptive right, if a compelling financial reason exists for the company to do so. The total

number of new shares to be offered for subscription may not exceed 1,500,000. The authorization is valid until the Annual Shareholders' Meeting in 2022 but not more than 18 months from the approval at the Annual Shareholders' Meeting. The authorization was not exercised during the 2021 financial year.

#### **SHARES AND SHAREHOLDERS**

#### Shares and payment of dividends

Aspo Plc's registered share capital on December 31, 2021 was EUR 17,691,729.57, and the total number of shares was 31,419,779, of which the company held 161,650 shares, i.e. 0.5% of the share capital.

In 2021, Aspo distributed EUR 0.35 per share in dividends. The dividend was paid in two installments. The payment date for the first installment of EUR 0.18 per share was April 19, 2021 and the payment date for the second installment of EUR 0.17 per share was November 5, 2021. Aspo Plc has one share series. Each share entitles the shareholder to one vote at the Shareholders' Meeting. Aspo's share is quoted on Nasdag Helsinki Ltd's Mid Cap segment under basic resources.

During January–December 2021, a total of 4,068,195 Aspo Plc shares, with a market value of EUR 41.0 million, were traded on Nasdag Helsinki. In other words, 12.9% of the shares changed hands. During the financial year, the share price reached a high of EUR 13.50 and a low of EUR 8.28. The average price was EUR 10.08 and the closing price at the end of the year was EUR 11.36. At the end of 2021, the market value, less treasury shares, was EUR 355.1 million.

#### **Shareholders**

INVESTOR INFORMATION

Aspo's shares are included in the book-entry system maintained by Euroclear Finland Ltd. The company had 11,659 shareholders at the end of the review period. A total of 1,397,979 shares, or 4.45% of the share capital, were nominee registered or held by non-domestic shareholders.

A monthly updated list of Aspo's major shareholders is available at Aspo's website.

## Share ownership by members of the Board and the Group Executive Committee

On December 31, 2021, the total number of shares owned by the members of Aspo Plc's Board of Directors with entities under their control was 7,096,519 shares, which represents 22.58% of the company's shares and votina riahts.

On December 31, 2021, Aspo Plc's CEO and other members of the Group Executive Committee held a total of 187,446 shares, which represents 0.58% of the company's shares and voting rights.

## **■ MAJOR SHAREHOLDERS ON DECEMBER 31, 2021**

	Number of shares	% of shares and voting rights
Havsudden Oy Ab	3,262,941	10.38
AEV Capital Holding Oy	3,213,535	10.23
Keskinäinen työeläkevakuutusyhtiö Varma	1,423,076	4.53
Vehmas Tapio	1,275,827	4.06
Keskinäinen Eläkevakuutusyhtiö Ilmarinen	875,226	2.79
Nyberg Gustav	851,524	2.71
Sijoitusrahasto Nordea Nordic Small Cap	726,040	2.31
Procurator-Holding Oy	514,882	1.64
Mandatum Henkivakuutusosakeyhtiö	422,796	1.35
AC Invest Oy	360,000	1.15
Ten major shareholders, total	12,925,847	41.14

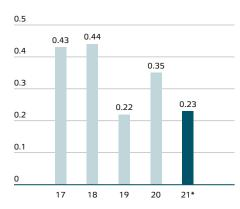
## ■ DISTRIBUTION OF SHARE OWNERSHIP ON DECEMBER 31, 2021 BY NUMBER OF SHARES

Number of shares	Number of owners	Share of owners %	Total shares	% of shares
1–100	2,840	24.36	149,774	0.48
101–500	4,377	37.55	1,204,744	3.83
501–1,000	1,812	15.54	1,384,788	4.41
1,001-5,000	2,108	18.08	4,526,595	14.41
5,001–10,000	295	2.53	2,108,416	6.71
10,001–50,000	180	1.54	3,562,645	11.34
50,001–100,000	15	0.13	1,077,914	3.43
100,001-500,000	22	0.19	4,568,324	14.54
500,001-	9	0.08	12,832,115	40.84
Total in joint accounts			4,464	0.01
Total	11,658	100.00	31,419,779	100.00

## ■ DISTRIBUTION OF SHARE OWNERSHIP ON DECEMBER 31, 2021 BY OWNER GROUP

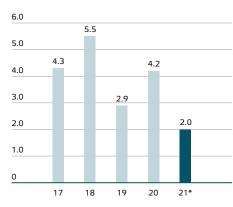
	Ownership %	Shares %
1. Households	94.8	50.8
2. Companies	3.7	27.9
3. Financial and insurance institutions	0.2	9.0
4. Non-profit organizations	0.8	3.4
5. Public organizations	0.1	7.6
6. Non-domestic	0.4	1.4
Total	100.0	100.0

## DIVIDEND PER SHARE, EUR



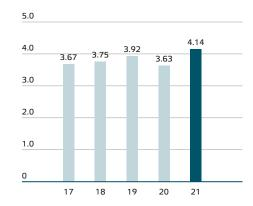
#### \* Board proposal to the Annual Shareholders' Meeting

## EFFECTIVE DIVIDEND YIELD, %

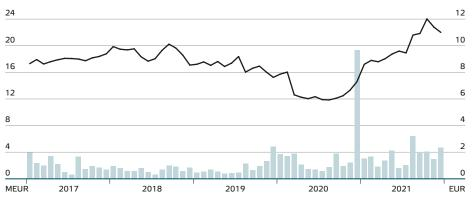


\* Board proposal to the Annual Shareholders' Meeting

## EQUITY PER SHARE, EUR

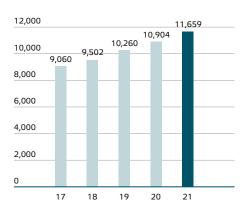


## SHARE TRADING AND AVERAGE PRICE



## MONTHLY TURNOVER, MEUR —— AVERAGE PRICE, EUR

## NUMBER OF SHAREHOLDERS



	2021	2020	2019	2018	2017
Equity per share, EUR	4.14	3.63	3.92	3.75	3.67
Dividend per share, EUR (2021 proposal by the Board of Directors)	0.23	0.35	0.22	0.44	0.43
Dividend/earnings, %	30.1	91.0	46.4	106.7	76.3
Effective dividend yield, %	2.0	4.2	2.9	5.5	4.3
Price/earnings ratio (P/E)	14.9	21.8	16.1	19.1	17.7
Share price development, EUR					
Average price	10.08	6.80	8.20	9.51	8.91
Lowest price	8.28	5.50	7.52	7.90	8.20
Highest price	13.50	8.56	9.42	10.80	10.00
Closing price	11.36	8.40	7.62	7.96	10.00
Market value of shares, Dec. 31, MEUR	355.1	262.6	237.2	247.7	306.1
Share trading, 1,000 shares	4,068	6,798	2,454	1,809	2,851
Share trading, MEUR	41.0	46.3	20.1	17.2	25.4
Share trading/number of shares, %	12.9	21.6	7.8	5.8	9.2
Total number of shares on the closing date, 1,000 shares	31,420	31,420	31,420	31,420	30,976
Shares held by the company	162	162	297	304	370
Outstanding shares	31,258	31,258	31,123	31,115	30,605
Average number of shares (outstanding), 1,000 shares	31,258	31,191	31,121	30,809	30,599

Aspo Plc applies the guidance on alternative key figures issued by the European Securities and Market Authority (ESMA). In addition to IFRS key figures, the company releases other commonly used key figures (alternative key figures) which are mainly derived from the consolidated statement of comprehensive income and consolidated balance sheet. According to management, the alternative key figures clarify and complement the picture that the consolidated statement of comprehensive income, consolidated balance sheet and IFRS key figures provide of Aspo's financial performance and financial position.

Return on equity (ROE), %	=	profit for the period × 100 equity (average of the current and previous financial year)	Earnings per share (EPS), $_{=}$ EUR	profit for the period – hybrid interest, net of tax average number of shares, excluding treasury shares
Equity ratio, %	=	shareholders' equity × 100 balance sheet total – advances received	Shareholders' equity per = share, EUR	shareholders' equity number of shares on the closing date, excluding treasury shares
Gearing, %	=	(interest-bearing liabilities – cash and cash equivalents) × 100 shareholders' equity	Dividend/earnings, % =	dividend per share × 100 earnings per share (EPS)
Interest-bearing liabilities, EUR	=	loans and overdraft facilities in use (interest-bearing) + lease liabilities	Effective dividend = yield, %	dividend per share × 100 closing price
Net interest-bearing debt, EUR	=	interest-bearing liabilities - cash and cash equivalents	Price/earnings ratio = (P/E)	closing price earnings per share (EPS)
Free cash flow, EUR	=	net cash from operating activities + net cash from investing activities	Market value of shares, = EUR	number of shares on the closing date, excluding treasury shares $\boldsymbol{\times}$ closing price

Aspo aims for annually increasing dividend payments leaving room for strategic investments. Starting from 2017, Aspo has adopted a twice-a-year distribution policy.

The Board of Directors proposes to the Annual Shareholders' Meeting of Aspo Plc to be held on April 6, 2022, that EUR 0.23 (0.35) per share be distributed in dividends for the 2021 financial year, and that no dividend will be paid for shares held by Aspo Plc. In addition, the Board of Directors proposes that the Annual Shareholders' Meeting authorizes the Board of Directors to decide on another dividend distribution in the maximum amount of EUR 0.22 per share at a later time. The authorization would be valid until the next Annual Shareholders' Meeting.

On December 31, 2021, the parent company's distributable funds totalled EUR 49,607,316.59, with the profit for the financial year totalling EUR 15,919,603.70. There are a total of 31,258,129 shares entitling to dividends on the publication date of the financial statement release.

The dividend of EUR 0.23 per share will be paid to shareholders who are registered in the shareholders' register maintained by Euroclear Finland Ltd on the record date of April 8, 2022. The Board of Directors proposes that the dividend be paid on April 19, 2022. The Board of Directors will decide at its meeting to be held on November 2, 2022, about the second dividend distribution in the maximum amount of EUR 0.22 per share, which would be paid in November 2022 to shareholders who are registered in the shareholders' register maintained by Euroclear Finland Ltd on the record date.

Before the Board of Directors implements the decision made at the Annual Shareholders' Meeting, it must assess, as required in the Finnish Limited Liability Companies Act, whether the company's liquidity and/or financial position has changed after the decision was made at the Annual Shareholders' Meeting so that the prerequisites for the distribution of dividends stipulated in the Limited Liability Companies Act are no longer fulfilled. The fulfillment of the prerequisites stipulated in the Limited Liability Companies Act is a requirement for the implementation of the decision made at the Annual Shareholders' Meeting.

#### Signature of the Financial Statements and the Management Report

Helsinki, February 16, 2022

Heikki Westerlund Chairman of the Board Patricia Allam Board member

Mammu Kaario Board member

Mikael Laine Board member

Salla Pöyry Board member Tatu Vehmas Board member

Rolf Jansson CEO

FINANCIAL STATEMENTS

CONSOLIDATED FINANCIAL STATEMENTS	74	3 Business operations and profitability	96	5 Other notes	118
Consolidated statement of comprehensive income	74	3.1 Net sales	98	5.1 Financial risks and the management	
Consolidated balance sheet	75	3.2 Other operating income	101	of financial risks	118
Consolidated cash flow statement	76	3.3 Associated companies	101	5.2 Related parties	122
Consolidated statement of changes in equity	77	3.4 Materials and services	102	5.3 Share-based payments	123
Notes to the consolidated financial statements	78	3.5 Other operating expenses	102	5.4 Contingent assets and liabilities,	
		3.6 Employee benefit expenses		and other commitments	124
1 Aspo develops businesses responsibly		and number of employees	103	5.5 Events after the financial year	125
in the long term	78	3.7 Depreciation, amortization and		5.6 Changes in IFRS standards	125
1.1 Group structure	80	impairment losses	104		
1.2 Acquisitions	82	3.8 Financial income and expenses	105	PARENT COMPANY'S FINANCIAL STATEM	ENTS 127
1.3 Discontinued operations and divestments	84	3.9 Income taxes	105	Parent company's income statement	127
				Parent company's balance sheet	128
2 Capital structure	86	4 Invested capital	106	Parent company's cash flow statement	129
2.1 Financial assets and liabilities	87	4.1 Tangible assets	107	Notes to the parent company's	
2.2 Cash and cash equivalents	88	4.2 Intangible assets	109	financial statements	130
2.3 Loans	89	4.3 Impairment test of goodwill and brands	111		
2.4 Maturity	90	4.4 Inventories	113	Auditor's report	139
2.5 Leases	91	4.5 Accounts receivable and other receivables	114		
2.6 Equity	93	4.6 Accounts payable and other liabilities	115		
2.7 Earnings per share and dividend distribution	95	4.7 Provisions	115		
		4.8 Deferred taxes	116		

# Consolidated financial statements

# Consolidated statement of comprehensive income

1,000 EUR	Note	Jan 1–Dec 31, 2021	Jan 1–Dec 31, 2020
Continuing operations			
Net sales	3.1	573,288	474,282
Other operating income	3.2	473	505
Share of profits accounted for using the equity method	3.3	-57	-362
Materials and services	3.4	-349,420	-295,384
Employee benefit expenses	3.6	-50,684	-42,286
Depreciation, amortization and impairment losses	3.7	-20,781	-15,814
Depreciation and amortization, leased assets	3.7	-13,761	-12,939
Other operating expenses	3.5	-102,132	-91,286
Operating profit		36,926	16,716
Financial income	3.8	487	834
Financial expenses	3.8	-4,365	-5,330
Financial income and expenses		-3,878	-4,496
Profit before taxes		33,048	12,220
Income taxes	3.9	-4,733	-1,396
Profit from continuing operations		28,315	10,824
Profit from discontinued operations (attributable to equity holders of the company)	1.3	-3,032	2,600
Profit for the period		25,283	13,424

1,000 EUR	Note	Jan 1–Dec 31, 2021	Jan 1–Dec 31, 2020
Other comprehensive income			
Items that may be reclassified to profit or loss in subsequent periods:			
Translation differences		2,174	-7,787
Cash flow hedges			86
Other comprehensive income for the period, net of taxes		2,174	-7,701
Total comprehensive income		27,457	5,723
Profit for the period attributable to			
Parent company shareholders		25,283	13,424
Total comprehensive income attributable to			
Parent company shareholders		27,457	5,723
Earnings per share attributable to parent company shareholders, EUR			
Basic earnings per share			
Continuing operations	2.7	0.86	0.30
Discontinued operations	2.7	-0.10	0.09
Total	2.7	0.76	0.39
Diluted earnings per share			
Continuing operations	2.7	0.86	0.30
Discontinued operations	2.7	-0.10	0.09
Total	2.7	0.76	0.39

## **ASSETS**

1,000 EUR	Note	Dec 31, 2021	Dec 31, 2020
Non-current assets			
Intangible assets	4.2	45,845	55,282
Tangible assets	4.1	168,886	169,070
Leased assets	2.5	20,748	20,124
Investments accounted for using the equity method	3.3	701	972
Other financial assets		321	328
Deferred tax assets	4.8	645	441
Total non-current assets		237,146	246,217
Current assets Inventories	4.4	68,626	42,370
Accounts receivable and other receivables	4.5	74,035	62,528
Current tax assets		433	682
Cash and cash equivalents	2.2	17,697	32,303
		160,791	137,883
Assets held for sale		8,373	
		400 404	
Total current assets		169,164	137,883

## **EQUITY AND LIABILITIES**

1,000 EUR	Note	Dec 31, 2021	Dec 31, 2020
Equity attributable to parent company shareholders			
Share capital	2.6	17,692	17,692
Share premium reserve	2.6	4,351	4,351
Other reserves		16,474	16,475
Hybrid bond	2.6	20,000	20,000
Translation differences		-24,786	-26,961
Retained earnings		95,658	81,940
Total equity		129,389	113,497
Non-current liabilities			
Deferred tax liabilities	4.8	5,241	4,319
Provisions	4.7	586	112
Loans and overdraft facilities	2.3	142,381	149,137
Lease liabilities	2.5	6,869	7,198
Other liabilities		59	39
Total non-current liabilities		155,136	160,805
Current liabilities			
Provisions	4.7	77	59
Loans and overdraft facilities	2.3	21,465	32,500
Lease liabilities	2.5	14,411	13,385
Accounts payable and other liabilities	4.6	78,077	63,280
Current tax liabilities		985	574
		115,015	109,798
Liabilities directly associated with assets classified as held for sale		6,770	
Total current liabilities		121,785	109,798
Total liabilities		276,921	270,603
Total equity and liabilities		406,310	384,100

# Consolidated cash flow statement

1,000 EUR	Note	Jan 1–Dec 31, 2021	Jan 1–Dec 31, 2020
Cash flows from/used in operating activities			
Operating profit from continuing operations		36,926	16,716
Operating profit from discontinued operations	1.3	-3,016	2,630
Operating profit total		33,910	19,346
Adjustments to operating profit:			
Depreciation, amortization and impairment losses	3.7	38,134	29,096
Gains (-) and losses (+) on sale of tangible assets		-205	-148
Share of profits accounted for using the equity method	3.3	57	362
Share-based incentive plan		1,126	-484
Increase (+) / decrease (-) in provisions	4.7	655	-69
Unrealized foreign exchange gains and losses on operating activities		-164	435
Change in working capital:			
Increase (-) / decrease (+) in inventories		-23,886	9,938
Increase (-) / decrease (+) in accounts receivable and other receivables		-13,294	8,845
Increase (+) / decrease (-) in accounts payable and other liabilities		15,178	4,188
Interest paid		-4,395	-4,436
Interest received		357	661
Income taxes paid		-3,475	-2,769
Net cash from operating activities		43,998	64,965

1,000 EUR	Note	Jan 1–Dec 31, 2021	Jan 1–Dec 31, 2020
Cash flows from/used in investing activities			
Investments in tangible and intangible assets	4.1	-16,887	-7,197
Investment subsidies	4.1	1,009	2,542
Proceeds from sale of tangible assets		225	229
Acquisitions, net of cash	1.2	-1,067	-4,672
Dividends received		216	105
Net cash used in investing activities		-16,504	-8,993
Cash flows from/used in financing activities			
Proceeds from loans		37,007	768
Repayments of loans		-47,513	-8,847
Proceeds from issuance of commercial papers		28,000	54,000
Repayment of commercial papers		-34,000	-64,000
Payment of lease liabilities		-13,798	-13,013
Proceeds from Hybrid bond issue	2.6		20,000
Hybrid bond repayment	2.6		-25,000
Hybrid bond, interest paid	2.6	-1,750	-1,596
Hybrid bond, transaction costs paid	2.6		-270
Dividends paid		-10,940	-6,863
Net cash used in financing activities		-42,994	-44,821
Change in cash and cash equivalents		-15,500	11,151
Cash and cash equivalents Jan. 1		32,303	23,666
Translation differences		921	-2,514
Cash and cash equivalents at year-end *)		17,724	32,303

<sup>\*)</sup> Cash and cash equivalents of continuing operations total EUR 17 697 thousand and cash and cash equivalents included in assets held for sale total EUR 28 thousand.

1,000 EUR	Note	Share capital	Share premium reserve	Other reserves	Hybrid bond	Translation differences	Retained earnings	Total
Equity January 1, 2021		17,692	4,351	16,475	20,000	-26,961	81,940	113,497
Comprehensive income								
Profit for the period							25,283	25,283
Other comprehensive income, net of taxes								
Translation differences				-1		2,175		2,174
Total comprehensive income				-1		2,175	25,283	27,457
Transactions with owners								
Dividend distribution							-10,940	-10,940
Hybrid bond interest	2.6						-1,750	-1,750
Share-based incentive plan							1,125	1,125
Total transactions with owners							-11,565	-11,565
Equity December 31, 2021		17,692	4,351	16,474	20,000	-24,786	95,658	129,389
Equity January 1, 2020		17,692	4,351	16,397	25,000	-19,182	77,811	122,069
Comprehensive income								
Profit for the period							13,424	13,424
Other comprehensive income, net of taxes								
Cash flow hedges				86				86
Translation differences				-8		-7,779		-7,787
Total comprehensive income				78		-7,779	13,424	5,723
Transactions with owners								
Dividend distribution							-6,862	-6,862
Hybrid bond	2.6				-5,000			-5,000
Hybrid bond interest and transaction costs	2.6						-1,949	-1,949
Share-based incentive plan							-484	-484
Total transactions with owners					-5,000		-9,295	-14,295
Equity December 31, 2020		17,692	4,351	16,475	20,000	-26,961	81,940	113,497

BUSINESSES SUSTAINABILITY GOVERNANCE MANAGEMENT REPORT FINANCIAL STATEMENTS INVESTOR INFORMATION

## Notes to the consolidated financial statements



# ASPO DEVELOPS BUSINESSES RESPONSIBLY IN THE LONG TERM

#### STRUCTURE OF THE FINANCIAL STATEMENTS

Aspo's consolidated financial statements are divided into five sections. This section (Aspo develops businesses responsibly in the long term) provides information about Aspo, its tasks and purpose, as well as the Group structure, including acquisitions and divestments.

This section also describes the accounting principles of the financial statements and summarizes the changes in them during 2021. The accounting principles as well as the accounting estimates and management's judgement are presented in the notes with the related financial statements line item. The presentation of the financial statements was changed in 2020 to make the financial statements more readable and to present different themes more clearly. The selected presentation also aims to better highlight the activities and special characteristics of Aspo Group.

#### **ACCOUNTING PRINCIPLES**

Accounting principles are presented as part of the note to which they relate to.

Accounting principles are marked with gray background color in each note.

#### **ESTIMATES AND MANAGEMENT'S JUDGEMENT**

The estimates and management's judgement are presented as part of the note in which the estimated financial statements item in question is discussed. Estimates and management's judgement are marked with white background color in each note.

#### INFORMATION OF THE COMPANY AND OF THE FINANCIAL STATEMENTS

Aspo creates value by owning and developing its businesses responsibly in the long term. Aspo aims to achieve sustainable long-term growth by re-investing earned profits in profitable investment objects and by taking steps towards a compounder profile. Aspo enables growth for the businesses it owns and aims to improve their profitability and earnings by developing them and ensuring steady cash flows. The goal is to take on an even more active role an even more active role in mergers, acquisitions, and other restructuring activities as well as in growth investments in the owned businesses. Aspo focuses especially on B-to-B industrial services, and its key clusters include logistics and trade.

ASPO'S YEAR 2021

Aspo Group's core purpose is to contribute to the development of the financial results of the businesses it owns, increase the shareholder value, and maintain the dividend payment ability that is expected from it.

The Group's parent company is Aspo Plc and its Business ID is 1547798-7. Aspo Plc is a Finnish public Corporation, and its shares are listed on Nasdaq Helsinki Ltd. The parent company is domiciled in Helsinki, and its registered address is Mikonkatu 13 A, FI-00100 Helsinki, Finland, where also a copy of the consolidated financial statements is available.

In its meeting on February 16, 2022, Aspo Plc's Board of Directors approved these consolidated financial statements for issue. Pursuant to the Finnish Companies Act, the shareholders decide of the adoption of the consolidated financial statements at the Annual Shareholders' Meeting.

#### **BASIS OF PREPARATION**

Aspo Plc's consolidated financial statements have been prepared in accordance with International Financial Reporting Standards (IFRS) as adopted by the EU, and by applying the standards and interpretations valid on December 31, 2021. The notes to the consolidated financial statements also comply with Finnish Accounting Standards and company law.

All figures in the consolidated financial statements are presented in thousands of euros and are based on the original cost of transactions unless otherwise stated in the accounting principles. Figures from the comparative period 2020 are presented in brackets.

## **CHANGES IN ACCOUNTING PRINCIPLES IN 2021**

During the financial year, Aspo began to apply IFRS 5 standard Non-current Assets Held for Sale and Discontinued Operations. As a result, the income statement line items in the financial statements represent continuing operations, unless otherwise stated, and the 2021 balance sheet line items exclude the assets and liabilities held for sale. which are presented as separate line items. The accounting principle is presented in Note 1.3 Discontinued operations and divestments. Otherwise, there were no changes in the accounting principles of Aspo in 2021.

## **ACCOUNTING ESTIMATES AND MANAGEMENT'S JUDGEMENT**

The preparation of financial statements requires the use of accounting estimates. Management also needs to exercise judgement in applying the Group's accounting policies. Changes in the factors that form the basis of the estimates may cause that the final outcome significantly deviates from the estimates in the consolidated financial statements.

The table below provides an overview of the areas involving a higher degree of judgement or complexity, and of items which are more likely to be materially adjusted due to estimates and assumptions turning out to be incor-

rect. Detailed information about each of these estimates and management judgement is included in the notes of each affected financial statement line item together with information about the basis of preparation.

As in 2020, the coronavirus pandemic also had an impact on estimates for 2021. It particularly affected the measurement of accounts receivable and inventories, however the impact in 2021 has been lesser. Furthermore, potential future impact of the coronavirus pandemic is still causing uncertainties over future cash flows in the value in use calculations which are used in the measurement of goodwill and brands.

#### SIGNIFICANT ESTIMATES AND DECISIONS BASED ON JUDGEMENT

Item	Estimate	Judgement	Note
Lease liabilities and leased assets	Determination of the lease term and determination of the lease compo- nent for time-chartered vessels	Yes	2.5
Tangible and intangible assets	Determination of the useful life, residual value and fair value in busi- ness combinations	Yes	4.1, 4.2
Goodwill and brands	Assumptions made in the value in use calculations	No	4.3
Inventories	Recoverability of inventories	Yes	4.4
Accounts receivable	Recoverability of accounts receivable	Yes	4.5
Deferred tax assets	Recognition and recoverability of deferred tax asset	No	4.8



Aspo's businesses – ESL Shipping, Telko, Leipurin and Kauko – are strong corporate brands in the trade and logistics sectors, and they aim for the leading position in their respective markets. They are responsible for their own operations and customer relationships, as well as for developing these. Kauko is reported as discontinued operations in accordance with IFRS 5 standard, and the figures in the income statement have been restated accordingly. The Group's main market areas are Finland, Scandinavia, the Baltic countries and eastern markets (Russia, other CIS countries and Ukraine). Aspo has a 100% ownership in all its subsidiaries.

#### GROUP COMPANIES





## **LEIPURIN**®

## Καυκο

Domicile
FI
FI
FI

Company	Domicile
ESL Shipping	
ESL Shipping Ltd	FI
Oy AtoBatC Shipping Ab	FI
Oy Bomanship Ab	FI
AtoBatC Shipping AB	SE
Bothnia Bulk AB	SE
Norra Skeppnings Gruppen Al	B SE
ESL Shipping Russia LLC	RU
AtoBatC Shipping Cyprus Ltd	CY

FI
FI
FI
SE
NO
DK
EE
EE
LV
LT
PL
RU
BY
UA
AZ
KZ
UZ
RO
CN
IR

Company	Domicile
Leipurin	
Leipurin Plc	FI
Leipurien Tukku Oy	FI
Vulganus Oy	FI
Leipurin Estonia AS	EE
SIA Leipurin	LV
UAB Leipurin	LT
OOO Leipurien Tukku	RU
OOO NPK Leipurin	RU
FLLC Leipurin	BY
LLC Leipurin	UA
TOO Leipurin	KZ

Company	Domicile	
Kauko		
Kauko Oy	FI	
Kauko GmbH	DE	

#### ASSOCIATED COMPANIES

In addition, Aspo Group has two associated companies, Auriga KG and Norma KG. More information about the associated companies can be found in Note 3.3 Associated companies.

ASPO YEAR 202

#### CONSOLIDATION

The consolidated financial statements include the parent company Aspo Plc and all its subsidiaries. Subsidiaries are entities over which the Group has control. Subsidiaries are fully consolidated from the date on which control is transferred to the Group and deconsolidated from the date that control ceases.

Associates are entities in which the Group has 20–50 percentage of the voting rights and at least a 20 percentage shareholding, or over which the Group otherwise has significant influence.

Intra-group transactions, receivables and liabilities and intra-group profit distribution have been eliminated when preparing the consolidated financial statements. In addition, unrealized gains on transactions within the Group are eliminated. Unrealized gains on transactions between the Group and its associates are eliminated in proportion to the Group's ownership share.

#### **FOREIGN SUBSIDIARIES**

The results and financial position of Group entities are measured in the primary currency of the unit's economic environment ("functional currency"). The consolidated financial statements are presented in euro, which is the parent company's functional and presentation currency.

In the consolidated financial statements, the income statements of foreign subsidiaries are translated into euro by using the average exchange rates of the financial year. Balance sheet items are translated into euro by using the exchange rates at the reporting date. Translation differences are presented as a separate item under equity.

When an interest in a subsidiary is divested in its entirety or partially so that control is lost, the accumulated translation differences are reclassified to the statement of comprehensive income as part of the sales gain or loss.

## **ACQUISITIONS**

## Acquisitions in 2021

Telko strengthened its position in the Baltic lubricant market by acquiring all shares in the Estonian company Mentum AS on December 31, 2021. The company has branches in Latvia and Lithuania. In 2021, the net sales of the acquired company were EUR 9.4 million, and its profit before taxes was EUR 0.2 million. Aspo's consolidated financial statements for 2021 include only the acquired company's balance sheet items, and no profit and loss items, as the acquisition took place on the last day of the year.

The acquisition consideration was EUR 1.5 million and it is paid in full in cash. EUR 1.1 million of the consideration was paid on the last day of the reporting year and the rest is paid in the beginning of year 2022 when the acquisition consideration has been confirmed. The assets and liabilities of the acquired company were measured at fair value at the acquisition date. An adjustment to fair value of EUR 0.2 million was made to intangible assets based on principal agreements, and a minor adjustment to fair value was made to inventory. The carrying amount of other acquired assets and liabilities were deemed to correspond to their fair values. No goodwill resulted from the acquisition. The acquisition-related costs of EUR 0.1 million were recognized in the Telko segment's other operating expenses.

## PRELIMINARY ACQUISITION CALCULATION OF MENTUM

FINANCIAL STATEMENTS

1,000 EUR	2021
Consideration	
Paid in cash	1,466
Total consideration	1,466

Fair value
229
163
2,664
807
3,863
163
2,234
2,397
1,466
123

#### **OTHER RESTRUCTURING**

During the 2021 financial year, ILS Nordic AB and Autolubes Nordic AB were merged into their sister company Telko Sweden AB. In addition, the operations of Telko in Azerbaijan were discontinued during the reporting period.

In the ESL Shipping segment, AtoBatC Holding AB was merged into its sister company AtoBatC Shipping AB. Bomanship Europe Unipessoal Lda in Portugal was discontinued, and new companies, AtoBatC Shipping Cyprus Ltdin Cyprus and ESL Shipping Russia LLC in Russia, were established.

Leiconcept Oy was merged with its parent company Leipurin Oyj during year 2020.

1.000 EUR

### Acquisitions in 2020

On October 1, 2020, Telko strengthened its position in the lubricant markets in Sweden and Norway by acquiring all shares in Swedish ILS Nordic AB and its subsidiary Autolubes Nordic AB.

The purchase price of EUR 5.6 million was paid in full in cash. The assets and liabilities of the acquired companies were measured at fair value upon acquisition. A fair value adjustment of EUR 1.4 million was made to intangible assets based on principal agreements, and a fair value adjustment of EUR 0.1 million was made to inventories. The carrying amount of other acquired assets and liabilities were deemed to correspond to their fair values. The acquisition increased Telko's goodwill by EUR 2.8 million which represents synergies that are expected to arise as a result of the transaction. The acquisition-related costs of EUR 0.2 million were recognized as other operating expenses.

The combined net sales of the acquired companies in 2020 were EUR 9.2 million, and their profit before taxes was EUR 0.9 million. Aspo Group's figures include the post-acquisition net sales and profit of the acquired companies for the last three months of the year. Consolidated net sales of the acquired companies were EUR 2.4 million, and the consolidated profit before taxes EUR 0.2 million.

#### **BUSINESS COMBINATIONS**

The acquisition method of accounting is used to account for business combinations. The consideration and the acquired company's assets and liabilities are measured at fair value at the acquisition date. Acquisition-related costs are recognized as expenses. Any contingent consideration is measured at fair value at the acquisition date and classified either as a liability or equity. A contingent con-

sideration classified as a liability is measured at fair value at each consequent reporting date, and the resulting gain or loss is recognized in profit and loss. The contingent consideration classified as equity is not re-measured. The amount by which the consideration exceeds the net fair value of the acquired identifiable assets, liabilities and contingent liabilities is recognized as goodwill.

## ACQUISITION OF ILS NORDIC

1,000 EUR	2020
Consideration	
Paid in cash	5,577
Total consideration	5,577
Recognized amounts of identifiable assets acquired and liabilities assumed	Fair value
Intangible assets (principals)	1,422
Tangible assets	26
Leased assets	136
Inventories	916
Accounts receivable and other receivables	1,589
Cash and cash equivalents	898
Total assets	4,987
Lease liabilities	136
Accounts payable and other liabilities	1,777
Deferred tax liabilities	321
Total liabilities	2,234
Net assets acquired	2,753
Goodwill	2,824
Total	5,577
Acquisition-related costs	239

ASPO'S YEAR 2021

2020

## 1.3 Discontinued operations and divestments

In December 2021, Aspo announced that the Kauko operating segment and Vulganus Oy, part of the Leipurin segment, have been defined as non-core businesses for Aspo. As a result, the Kauko operating segment was classified as a discontinued operation in accordance with IFRS 5 standard, and its results and balance sheet items are reported separately from Aspo Group's continuing operations. In the consolidated statement of comprehensive income, the figures of the comparative period have been restated. In the balance sheet, the assets of the Kauko operating segment are reported under "Assets held for sale" and liabilities under "Liabilities related to assets classified as held for sale". Vulganus Oy's assets and liabilities classified as held for sale are presented similarly. In the profit and loss statement, Vulganus is reported as part of the Leipurin segment's figures and Aspo Group's continuing operations. The reporting of balance sheet items on separate rows starts at the time of classification, and the comparative period's figures have not been restated.

#### **DISCONTINUED OPERATION**

The Kauko operating segment, which has previously been reported as part of the Telko segment, has been classified as a discontinued operation. Kauko is a specialist in applications, devices and services for demanding work environments in mobile knowledge work. The Kauko operating segment is no longer part of Aspo's core businesses, and, over the years, it has become fairly small in size compared to Aspo's other businesses. A new owner for Kauko is actively being sought, and the aim is to complete its sale by the end of summer 2022.

#### PROFIT FROM DISCONTINUED OPERATIONS

1,000 EUR	2021	2020
Net sales and other operating income	13,124	26,476
Materials and services	-9,610	-20,434
Employee benefit expenses	-1,698	-1,692
Depreciation, amortization and impairment losses	-3,477	-33
Depreciation, leased assets	-115	-310
Other operating expenses	-1,240	-1,377
Operating profit	-3,016	2,630
Financial income and expenses	-10	-16
Profit before taxes	-3,026	2,614
Income taxes	-6	-14
Result for the period	-3,032	2,600

Profit from discontinued operations includes the income and expenses of Kauko operating segment, insofar as they are considered to transfer outside Aspo Group in conjunction with the divestment. Therefore, the profit from discontinued operations does not include all internal administrative charges of Aspo Group allocated to Kauko operating segment. As a result, the profit from discontinued operations in 2021 is EUR 0.4 (0.3) million higher than the Kauko operating segment's profit.

1,000 EUR	2021	2020
Net cash inflow from operating activities	432	5,890
Net cash inflow/outflow(-) from investing activities	-7	-84
Net cash inflow/outflow(-) from financing activities	-1,623	-1,648
Net change in cash generated by the discontinued operation	-1,198	4,158

Net cash flows of discontinued operations consist of discontinued operations' share of the total Aspo Group cash flows.

#### **DISPOSAL GROUPS HELD FOR SALE**

Vulganus Oy, a manufacturer specializing in freezing and cooling machines, has been classified as a disposal group held for sale. Vulganus Oy's results are still included in the Leipurin segment's results, while its assets and liabilities are reported separately. Several potential buyers for Vulganus have been identified, and the sale is expected to be completed by the end of June 2022.

The assets and liabilities of Kauko operating segment and Vulganus Oy, both classified as held for sale during the reporting period, have been measured at their carrying amount. The recognition of depreciation ended at the time of classification as held for sale on December 1, 2021.

## ASSETS AND LIABILITIES CLASSIFIED AS HELD FOR SALE

1,000 EUR	2021
Assets of discontinued operations	5,443
Other assets held for sale	2,930
Assets classified as held for sale, total	8,373
Liabilities of discontinued operations	4,863
Liabilities directly associated with assets classified as held for sale	1,907
Liabilities directly associated with assets classified as held for sale, total	6,770

Assets and liabilities of discontinued operations include the figures of Kauko operating segment. The other assets held for sale with associated liabilities pertain to Vulganus Oy. The classification includes the share of the assets and liabilities of Aspo Group that belongs to Kauko operating segment and Vulganus Oy, excluding internal assets and liabilities that have been eliminated in consolidation.

## **DISCONTINUED OPERATIONS AND DISPOSAL GROUPS HELD FOR SALE**

Non-current assets or disposal groups are classified as held for sale if their carrying amount will be recovered principally through a sale transaction rather than through continuing use and a sale is considered highly probable. They are measured at the lower of their carrying amount and fair value less costs to sell.

The assets of a disposal group classified as held for sale are presented separately from the other assets in the balance sheet. The liabilities of a disposal group classified as held for sale are presented separately from other liabilities in the balance sheet. Non-current assets are not depreciated or amortized while they are classified as held for sale. Inter-

est and other expenses attributable to the liabilities of a disposal group classified as held for sale continue to be recognized.

A discontinued operation is a component of the entity that has been disposed of or is classified as held for sale, that represents a separate major line of business or geographical area of operations, and that is part of a single co-ordinated plan to dispose of such a line of business or area of operations. The results of discontinued operations are presented separately in the consolidated statement of comprehensive income. The comparative period's figures in the consolidated statement of comprehensive income are restated.



Aspo's definition of capital includes all equity items, including the hybrid bond. The objective of the Group is to achieve a capital structure, by which Aspo Group can ensure the operational framework for short- and long-term operations, and a sufficient return on equity. The main factors affecting the capital structure are potential restructuring activities, Aspo Plc's dividend policy, the vessel investments of ESL Shipping and the profitability of the subsidiaries' business operations.

#### **CAPITAL MANAGEMENT**

Capital is managed by monitoring the key figures for indebtedness and solvency (gearing and equity ratio) and by adjusting the components of capital in a way that targets relating to the key figures are met. In addition to Aspo's own targets, certain liability items include external requirements for the levels of capital. They are monitored and reported to Aspo's management, and the providers of the loans concerned. The solvency of the subsidiaries is monitored, and capital is transferred as profit distribution or return of capital in a chain within the Group all the way to the parent company as permitted by regulations.

#### ASPO'S CAPITAL

1,000 EUR	2021	2020
Total equity	129,389	113,497
Loans and overdraft facilities	163,846	181,637
Government loan (interest-free)		-768
Lease liabilities	21,280	20,583
Interest-bearing liabilities, total	185,126	201,452
Equity and interest-bearing liabilities, total	314,515	314,949
	185,126	201,452
- Cash and cash equivalents	17,697	32,303
Net debt	167,429	169,149
Gearing, %	129.4%	149.0%
Total equity	129,389	113,497
Equity and liabilities, total	406,310	384,100
Advances received	1,695	6,709
Equity ratio, %	32.0%	30.1%

On December 31, 2021, the equity ratio was 32.0% (30.1%) and gearing stood at 129.4% (149.0%). Calculation principles for key figures are presented in the Management report on page 71.

ASPO'S YEAR 2021

#### **NET DEBT**

Net debt is calculated by deducting cash and cash equivalents from interest bearing liabilities. In 2021, the Group's net debt remained at the comparative period's level. At the end of the year, net debt totaled EUR 167.4 (169.1) million.

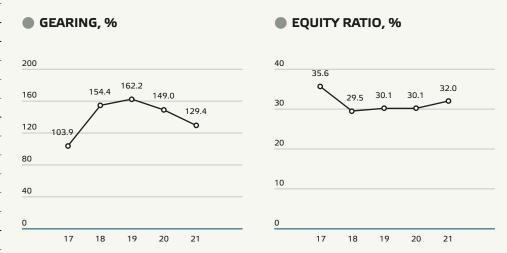
### **CASH FLOWS**

The Group's net cash flow from operating activities was EUR 44.0 (65.0) million. The impact of the change in working capital on cash flow during the financial year was EUR -22.0 (23.0) million, mainly due to an increase in Telko's inventories.

The free cash flow is an important indicator for Aspo, as it represents cash flows generated from business operations after investments. Therefore, the free cash flow has an impact on the Group's debt repayment and dividend distribution abilities, as well as liquidity. Free cash flow was EUR 27.5 (56.0) million. Part of ESL Shipping's dockage investments were postponed to 2021 due to the pandemic, which reduced the free cash flow.

## FREE CASH FLOW

1,000 EUR	2021	2020
Net cash from operating activities	43,998	64,965
Net cash used in investing activities	-16,504	-8,993
Free cash flow	27,494	55,972



#### FINANCIAL ASSETS AND LIABILITIES

1,000 EUR	Liitetieto	2021	2020
Financial assets			
Measured at amortized cost			
Loan receivables		72	118
Accounts receivable and other receivables*		58,911	47,929
Cash and cash equivalents	2.2	17,697	32,303
Measured at fair value through profit and loss			
Other financial assets		147	147
Financial assets, total		76,827	80,497
Financial liabilities			
Measured at amortized cost			
Loans and overdraft facilities	2.3	163,846	181,637
Accounts payable and other liabilities*		52,049	36,058
Lease liabilities	2.5	21,280	20,583
Financial liabilities, total		237,175	238,278

<sup>\*</sup> Comprises financial assets or financial liabilities included in the corresponding balance sheet item.

The Group's exposure to risks relating to financial instruments is described in Note 5.1 Financial risks and the management of financial risks. The maximum exposure for credit risk at the end of the financial year is the carrying amount of each class of financial asset.

#### **FAIR VALUE HIERARCHY**

Preparing the consolidated financial statements requires the measurement of fair values, for both financial and non-financial assets and liabilities. Group classifies the fair value measurement hierarchy as follows:

FINANCIAL STATEMENTS

Level 1: The fair values of financial instruments are based on quoted prices on active markets. A market may be considered active when quoted prices are available on a regular basis and the prices represent the instrument's actual value in liquid trading.

Level 2: The financial instruments are not traded on active and liquid markets. The value of the financial instrument can be determined on verifiable market information and possibly partially based on derived determination of value. If the factors influencing the instrument's fair value are nevertheless available and verifiable, the instrument belongs to level 2.

ASPO'S YEAR 2021

Level 3: The valuation of the financial instrument is not based on verifiable market information. Nor are other factors that affect the instrument's fair value available or verifiable.

#### **FAIR VALUES OF FINANCIAL ASSETS AND LIABILITIES**

The Group classifies the determination of the fair values of financial assets and liabilities based on the fair value hierarchy. Financial assets and liabilities recognized at amortized cost are at level 2 in the hierarchy. Their fair values do not significantly differ from their carrying amount. The fair values of non-current loans have been calculated by discounting future cash flows and by considering Aspo's credit margin. Other non-current financial assets recognized at fair value through profit and loss are at level 3 in the hierarchy. Derivatives recognized at fair value in other items in the statement of comprehensive income are interest rate swaps, and they are at level 2 in the fair value hierarchy.

Aspo classifies its financial assets based on its business model as follows:1) measured at amortized cost, and 2) measured at fair value through profit and loss.

Accounts receivable and other receivables, as well as cash and cash equivalents, recognized at amortized cost are initially measured at fair value and subsequently at amortized cost. They are classified as current when they fall due within twelve months after the end of the reporting period. Cash and cash equivalents are always classified as current. The expected credit loss model applied for accounts receivable is described in Note 4.5 Accounts receivable and other receivables.

This group includes loan receivables, whose cash flows consist of the payment of capital and interest, and that are planned to be held until the date of maturity. Loan receivables are recognized at amortized cost using the effective interest rate method. Transaction costs are included in the original acquisition cost. Credit loss risks associated with loan receivables are assessed on a customer-specific basis and, if required, the expected credit loss is considered when measuring receivables over the next 12 months or when the credit loss risk increases throughout the contractual period.

Financial assets measured at fair value through profit and loss include other non-current financial assets which include investments in unlisted shares. As no reliable market value is available. other non-current financial assets are measured at acquisition cost less any impairment losses.

Financial assets are derecognized when the Group has lost the contractual right to cash flows, or when it has materially moved risks and rewards outside the Group.

#### **FINANCIAL LIABILITIES**

Aspo classifies its financial liabilities as follows: 1) measured at amortized cost, and 2) measured at fair value through other comprehensive income. In addition, the financial liabilities include lease liabilities, the accounting principles of which are described in Note 2.5.

Bank, pension, and bond loans recognized at amortized cost, as well as overdraft facilities in use, are initially recognized at fair value, less transaction costs, after which they are measured at amortized cost using the effective interest rate method. The difference between the withdrawn amount (less transaction costs) and the paid amount is recognized in the income statement during the estimated loan maturity period. The fair values of loans do not materially differ from their carrying amounts, because

their interest rate is close to the market rate. The carrying amounts of accounts payable and other liabilities are expected to correspond to their fair values due to the short-term nature of these items. Aspo classifies the liability as non-current unless it falls due within a year.

Financial liabilities measured at fair value through other comprehensive

income include derivatives in hedge accounting. They are measured at fair value through other comprehensive income. In year 2021, there were no derivatives in hedge accounting in the Group. The latest interest rate swap was dissolved in the financial year 2020.

## 2.2 Cash and cash equivalents

## CASH AND CASH EQUIVALENTS AND UNUTILIZED COMMITTED REVOLVING **CREDIT FACILITIES**

1,000 EUR	2021	2020
Cash and cash equivalents	17,697	32,303
Revolving credit facilities	40,000	55,000
Total	57,697	87,303

Cash and cash equivalents include cash funds, bank deposits and other highly liquid investments of no more than three months. At the end of the financial year, the Group's cash and cash equivalents were EUR 17.7 (32.3) million. Utilized credit facilities are presented in non-current and current loans, see Note 2.3 Loans.

On the closing date, committed revolving credit facilities totaled EUR 40 (55) million, and were fully unused.

#### LOANS AND OVERDRAFT FACILITIES IN USE

1,000 EUR	2021	2020
Non-current		
Loans	126,567	121,026
Pension loans		1,429
Bonds	14,928	25,869
Overdraft facilities in use	886	813
	142,381	149,137
Current		
Loans	20,670	30,304
Pension loans		1,428
Government loan		768
Overdraft facilities in use	795	
	21,465	32,500
Total		
Loans	147,237	151,330
Pension loans		2,857
Bonds	14,928	25,869
Government loan		768
Overdraft facilities in use	1,681	813
Total	163,846	181,637

Aspo Plc refinanced a bilateral bank loan of EUR 15 million, about to mature in 2022, with a new loan agreement maturing in 2025. The agreement also includes a one-year extension option. In addition, the company repaid an EUR 11 million private placement bond issued in 2015 and signed a new bilateral loan agreement of EUR 10 million. The loan period is six years, and the agreement includes a one-year extension option.

On September 25, 2019, Aspo Plc issued a EUR 15 million unsecured private placement bond as part of the group bond of EUR 40 million guaranteed by Garantia Insurance Company. The bond pays fixed interest rate and matures on September 25, 2024.

At the reporting date, Aspo Plc had a EUR 80 million domestic commercial paper program of which EUR 5 (11) million were in use.

In 2020, Telko's Polish subsidiary received a non-interest-bearing loan of PLN 3.5 million (EUR 0.8 million) from the government due to the financial consequences of the coronavirus pandemic. If the conditions for the loan had been met, the loan could have been partially waived. However, the conditions were not met, and the loan was repaid in full in 2021.

#### LIQUIDITY AND REFINANCING RISK

The objective of Aspo Group is to ensure sufficient financing for operations in all situations and market conditions. In accordance with the treasury policy, the sources of financing are diversified among a sufficient number of counterparties and different loan instruments. The appropriate number of committed financing agreements and sufficient maturity ensure Aspo Group's current and near-future financing needs and decrease the refinancing risk relating to financing agreements.

The main financing source of Telko and Leipurin is the cash flow from their operations. ESL Shipping often also requires external financing in conjunction with investments due to the nature of its operations. Liquidity is ensured through cash and cash equivalents, and committed overdraft limits, as well as revolving credit facilities granted by selected cooperation banks. The Group has adopted a Nordic multi-currency cash pool structure, which improves the efficiency of the Group's cash management and centralization of liquid funds.

The maturity structure of loans was balanced, and the Group's refinancing risks were reduced during 2021 by means of several bilateral loan arrangements.

Most lease payments fall due within five years and a significant proportion of vessel lease payments fall due in less than a year.

In April, Aspo issued a hybrid bond of EUR 20 million, which is classified as equity. The bond has no maturity, but the company is entitled to redeem it in May 2022 at the earliest.

#### MATURITY ANALYSIS

#### 2021

1,000 EUR	Carrying value Dec 31,2021	Cash flow 2022	2023	2024	2025	2026-
Loans	-162,165	-20,670	-37,767	-56,100	-31,100	-16,600
Overdraft facilities in use	-1,681	-1,681				
Accounts payable and other liabilities	-52,049	-52,049				
Lease liabilities	-21,280	-14,613	-4,009	-1,768	-612	-650

#### 2020

1,000 EUR	Carrying value Dec 31,2020	Cash flow 2021	2022	2023	2024	2025-
Loans	-180,824	-34,757	-43,601	-37,721	-70,378	
Overdraft facilities in use	-813	-813				
Accounts payable and other liabilities	-36,058	-36,058				
Lease liabilities	-20,583	-13,680	-4,143	-1,836	-625	-816

The Group has customary, business related lease contracts, e.g. relating to offices, warehouses, vessels and cars. Part of the office equipment and software is also rented. Lease terms are negotiated on an individual basis and contain a wide range of different terms and conditions. The lease term for vessels is in general approximately one year. Other rental agreement periods are typically less than five years.

Right-of-use assets in accordance with IFRS 16 standard have been renamed as leased assets in Aspo's consolidated financial statements starting from January 1, 2021. Aspo changed its accounting principles relating to lease agreements starting from January 1, 2020, when it started to apply the IFRS 16 standard also to leases of intangible assets. The change was not applied retroactively, instead the effect of the change shows as an increase in the leased assets and lease liability in year 2020.

The consolidated balance sheet shows the following amounts relating to leases:

#### LEASED ASSETS

1,000 EUR	2021	2020
Intangible assets	964	1,540
Land	860	954
Buildings	5,655	5,895
Machinery and equipment	1,848	1,760
Vessels	11,414	9,964
Other assets	7	11
Total	20,748	20,124

At the end of the financial year the most significant leased assets were the vessels leased by ESL Shipping, and the office and warehouse premises used by the businesses. Additions to the leased assets during the financial year were EUR 17,113 (14,413) thousand.

## LEASE LIABILITIES

1,000 EUR	2021	2020
Non-current	6,869	7,198
Current	14,411	13,385
Total	21,280	20,583

Maturity of lease liabilities is presented in Note 2.4 Maturity.

FINANCIAL STATEMENTS

The consolidated statement of comprehensive income shows the following amounts relating to leases:

#### AMOUNTS RECOGNIZED IN PROFIT AND LOSS

1,000 EUR	2021	2020
Depreciation and amortization, leased assets	13,761	12,939
Interest expenses	440	430
Expenses relating to short-term leases	150	100
Expenses relating to leases of low-value assets	197	224
Expenses total	14,548	13,693
Rental income from operating sub-leases	33	33

Depreciation and amortization of leased assets is presented in Note 3.7 Depreciation, amortization and impairment losses.

The lease payments relating to leased assets amounted to EUR 14.0 (13.3) million, of which EUR 0.4 (0.4) million were interest expenses. The total lease payments, also including the variable lease payments and rents for short-term and low-value asset leases amounted to EUR 14.6 (13.8) million.

At the end of the financial year, the Group was committed mainly to such future lease agreements that are designated to replace existing agreements, and the amount of which do not significantly depart from the agreements currently effective. The lease agreements do not include significant purchase options. Lease assets are not used as security for borrowing purposes.

Lease accounting involves significant management estimates relating to the determination of the lease term and the lease components.

The most significant management judgement regarding the determination of the lease term relates to leased vessels, most of which, have been leased for a period of approximately one year. As a significant portion of the fleet is leased, it is likely that, the same or a similar vessel will be leased again at the end of the lease term. In case there is no intention to continue or renew the lease, the agreement will be treated as a fixed-term lease contract. If a vessel is leased for approximately one year, the lease term used to calculate the lease liability is 13 months (ongoing month + the next 12 months). This is because the agreements may be terminated after the fixed lease term and each month a new assessment is made on the probability to use the termination right. The need of vessels is planned over a 12-month planning period and the plan is adjusted each month as deemed necessary.

A significant estimate has been made in the determination of rents when the lease component and non-lease components have been separated from lease agreements of vessels, i.e. when it is estimated how large a part of the payment of rent is associated with the leased vessel and how large a part is

associated with the crew and other services. The management estimates that the vessel accounts for 30% of the rent and the remaining 70% is made up of non-lease components. ESL Shipping's management has made the estimate based on a statistical calculation, which is updated for changes annually. Aspo's lease liabilities relating to non-lease components are presented as other commitments in Note 5.4 Contingent assets and liabilities, and other commitments.

The determination of the lease term involves judgement, especially with regard to agreements valid until further notice. The estimate of the duration of the lease term is agreement specific. The probable lease term of lease agreements valid until further notice is estimated based on business plans and considering costs arising from the termination of the agreement.

The option to extend or terminate a lease is considered in determining the lease term. The period covered by an option to extend the lease is included into the lease term if it according to management judgement is reasonably certain that the option will be exercised. Correspondingly, if it is reasonably certain that an option to terminate the lease is not exercised, the lease term will cover the contract period in full. The assessment to exercise an option or not is made case by case based on the profitability of the arrangement and needs of the business.

#### **LEASES**

Leases are recognized as a leased asset and a corresponding liability at the date when the leased asset is available for use by the Group. Contracts may contain both lease and non-lease components. When the agreement includes a non-lease component such as maintenance, services, and maritime crew Aspo separates them based on their stand-alone price given in the agreement or by using estimates.

The lease term is based on the agreement period considering any options to extend or terminate. For contracts valid until further notice, Aspo estimates the probable lease term according to best knowledge and based on business plans, considering costs arising from the termination of the agreement.

Assets and liabilities arising from a lease are initially measured on a present value basis. Lease liabilities include the net present value of the following lease payments:

- fixed payments (including in-substance fixed payments), less any lease incentives to be received
- variable lease payment that are based on an index or a rate, initially measured using the index or rate as at the commencement date
- amounts expected to be payable by the Group under residual value guarantees

- the exercise price of a purchase option if the Group is reasonably certain to exercise that option, and
- payments arising from terminating the lease if the lease term reflects the Group exercising that option.

Lease payments to be made under reasonably certain extension options are also included in the measurement of the liability.

The lease payments are discounted using the interest rate implicit in the lease. If that rate cannot be readily determined, which is generally the case for leases in the Group, the lessee's incremental borrowing rate is used. The criteria used to determine the applicable discount rate for each lease agreement include the class of underlying asset, geographic location, currency, maturity of the risk-free interest rate and lessee's credit risk premium.

Right of use assets, i.e., Leased assets are measured at cost comprising the following:

- the amount of the initial measurement of lease liability
- any lease payments made at or before the commencement date less any lease incentives received
- any initial direct costs, and
- restoration costs.

Leases are charged to profit and loss as finance expenses of the lease liability and depreciation of the leased asset. Leased assets are generally depreciated over the shorter of the asset's useful life and the lease term on a straight-line basis. If the Group is reasonably certain to exercise a purchase option, the leased asset is depreciated over the underlying asset's useful life. The finance cost is charged to profit and loss over the lease period so as to produce a constant periodic rate of interest on the remaining balance of the liability for each period.

A lease liability and a leased asset are not recognized on the balance sheet in respect of leases of low value assets. Aspo has determined the acquisition value of EUR 5,000 as a threshold for low value assets. Low-value assets comprise ICT equipment and minor office furniture. Also, short-term leases, with a lease term of 12 months or less, are not recognized on the balance sheet. Payments associated with low-value assets and short-term leases are recognized on a straight-line basis in other operating expenses.

Aspo acts as a lessor in a very minor scale when sub-leasing office premises. These arrangements have been classified as operating leases and the lease income is recognized in other operating income on a straight-line basis over the lease term.

## 2.6 Equity

Aspo's equity consists of the share capital, share premium, hybrid bond (Hybrid), translation differences, treasury shares, retained earnings and other reserves including the invested unrestricted equity reserve, legal reserves and fair value reserve. Treasury shares are presented as part of retained earnings. Dividend distribution is disclosed in the next chapter 2.7 Earnings per share and dividend distribution. Share-based payments are discussed in Note 5.3 Share-based payments.

#### SHARE CAPITAL AND SHARE PREMIUM RESERVE

	Number of shares in 1,000s	Share capital 1,000 EUR	Share premium reserve 1,000 EUR
Dec 31, 2021	31,420	17,692	4,351

Share capital includes ordinary shares. Aspo Plc has one share series. Each share entitles the shareholder to one vote at the shareholders' meeting. The shares do not have a nominal value. On December 31, 2021, Aspo Plc's number of shares was 31,419,779 and the share capital was EUR 17.7 million.

Share subscriptions based on the convertible capital loan that were issued during the validity of the old Companies Act (29.9.1978/734) were recognized in the share premium reserve. There have been no changes in the number of shares, share capital or share premium reserve during the financial years ended December 31, 2021, and 2020.

	Number of shares in 1,000s	Treasury shares 1,000 EUR
Jan 1, 2020	297	-1,688
Share-based incentive plan	-135	768
Dec 31, 2020	162	-920
Jan 1, 2021	162	-920
Dec 31, 2021	162	-920

Aspo Plc holds treasury shares, which the Board of Directors has transferred to individuals within the scope of share-based incentive schemes based on authorization granted by the Annual Shareholders' Meeting. Share-based incentive schemes are described in more detail in Note 5.3 Share-based payments. Treasury shares are presented as part of retained earnings.

#### **OTHER RESERVES**

The invested unrestricted equity reserve includes other equity-type investments and share subscription price to the extent that it is not recognized in the share capital in accordance with a separate resolution.

The translation difference reserve includes translation differences arising from the translation of the financial statements of foreign units, as well as unrealized foreign exchange gains and losses from the Group's net investments in foreign operations. More information on translation differences is presented under currency risks in Note 5.1 Financial risks and the management of financial risks.

### HYBRID BOND

1,000 EUR	2021	2020
Jan 1	20,000	25,000
Repurchase of the old hybrid bond		-18,400
Repayment of the old hybrid bond		-6,600
Issuance of the new hybrid bond		20,000
Dec 31	20,000	20,000

FINANCIAL STATEMENTS

In April 2020, Aspo issued a hybrid bond of EUR 20 million. The coupon rate of the bond is 8.75% per annum. The bond has no maturity, but the company is entitled to redeem it in May 2022 at the earliest.

In the beginning of the 2020 financial year, Aspo also had an EUR 25 million hybrid bond, issued in May 2016. The coupon rate of this hybrid bond was 6.75%. Aspo repurchased part of this hybrid bond of EUR 25 million at EUR 18.4 million in accordance with the tender offer regarding the bond. The repurchase was conditional on the issuance of the new hybrid bond. The unpurchased part of the former hybrid bond of EUR 6.6 million was repaid on May 27, 2020.

During the financial period, hybrid bonds accrued EUR 1.8 (1.8) million in interest. Expenses from the issuance of the hybrid in 2020 were EUR 0.2 million. These items have been recognized as reduction of retained earnings. EUR 1.8 (1.6) million have been paid in interest on hybrid bonds.

#### **EOUITY**

Transaction costs, net of tax, resulting directly from the issuance of new shares are recognized in equity, as a reduction of the payments received.

When the company purchases treasury shares, the consideration paid for the

shares and the transaction costs are recognized as a reduction in equity. When the shares held by the company are sold, the consideration, net of tax and less direct transaction costs, is recognized as an increase in equity.

#### **HYBRID**

The hybrid bond is classified as equity. The interest payment obligation arises if the Annual Shareholders' Meeting decides to distribute dividends. If no dividend is distributed, the company can decide upon the payment of interest separately. In the consolidated financial statements, the bond together with its accumulated interest and the transaction costs relating to the issuance of a new hybrid bond, net of possible tax, are presented in equity according to their nature. A hybrid bond is an instrument which is subordinated to the company's other debt obligations. The hybrid bond does not confer to its holders the rights of a shareholder and does not dilute the holdings of the shareholders.

#### **EARNINGS PER SHARE**

Earnings per share is calculated by dividing the profit and loss attributable to the parent company's shareholders by the weighted average number of outstanding shares during the financial year. When calculating earnings per share, the interest of the hybrid bond, net of tax, has been considered as a profit-reducing item. Diluted earnings per share equals basic earnings per share as there has been no dilution effects in years 2021 and 2020.

#### EARNINGS PER SHARE

1,000 EUR	2021	2020
Profit for the period attributable to parent company shareholders, continuing operations	28,315	10,824
Interest of the hybrid bond (adjusted by tax effect), continuing operations	-1,400	-1,406
Profit for the period attributable to parent company shareholders, discontinued operations	-3,032	2,600
Total	23,883	12,018
Average number of shares outstandning during the financial period (1,000)	31,258	31,191
Basic and diluted earnings per share, EUR		
Earnings per share, continuing operations	0.86	0.30
Earnings per share, discontinued operations	-0.10	0.09
Total	0.76	0.39

#### **DIVIDEND DISTRIBUTION**

The Board of Directors has proposed that a dividend of EUR 0.23 per share (0.35) is distributed for the financial year 2021, and that the dividend is paid in April. In addition, the Board of Directors has proposed that the Annual Shareholders' Meeting authorizes the Board of Directors to decide on another dividend distribution in the maximum amount of EUR 0.22 per share at a later time. The authorization would be valid until the next Annual Shareholders' Meeting.

According to the decision of the Annual Shareholders' Meeting held on April 8, 2021, a total dividend of EUR 0.35 per share was distributed for 2020. The first installment of the dividend was paid in April and the second installment was paid in November 2021.

Dividend distribution to owners of the parent company is recognized based on the Shareholder's Meeting resolution. No dividend is paid to the treasury shares held by Aspo Plc.



## **BUSINESS OPERATIONS AND PROFITABILITY**









ESL SHIPPING TELKO LEIPURIN

#### **OPERATING SEGMENTS**

The operating and reportable segments of Aspo Group's continuing operations are ESL Shipping, Telko and Leipurin. The Board of Directors, which is the chief operating decision maker, is responsible for allocating resources to the operating segments and evaluating their performance. The operating segments have been identified based on Aspo Group's organizational structure, in which each business is led separately.

- **ESL Shipping** conducts sea transportation of raw materials for industry and the energy sector and offers related services.
- **Telko** acquires and supplies plastic raw materials, chemicals and lubricants to industry. Its extensive customer service also covers technical support and the development of production processes.
- **Leipurin** provides solutions particularly for bakery customers and food industry and to retail trade and chain customers in the foodservice business.

**Other operations** include Aspo Group's administration, the financial and ICT service center, and a small number of other operations not covered by the reportable segments.

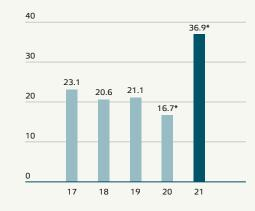
#### **PROFITABILITY**

Within the Group, the evaluation of segment results is based on each segment's operating profit and net sales from outside the Group. Segment reporting is prepared in accordance with the same recognition and measurement principles as the consolidated financial statements.

## NET SALES, MEUR



## OPERATING PROFIT, MEUR



\* Net sales and operating profit from continuing operations

### **■ RECONCILIATION OF SEGMENT OPERATING PROFIT TO THE GROUP'S PROFIT BEFORE TAXES**

## 2021

1,000 EUR	ESL Shipping	Telko	Leipurin	Unallocated items	Group total
Operating profit	26,786	20,432	-2,372	-7,920	36,926
Net financial expenses				-3,878	-3,878
Profit before taxes					33,048

#### 2020

1,000 EUR	ESL Shipping	Telko	Leipurin	<b>Unallocated items</b>	Group total
Operating profit	7,612	12,568	1,443	-4,907	16,716
Net financial expenses				-4,496	-4,496
Profit before taxes					12,220

#### SEGMENT ASSETS AND LIABILITIES

1,000 EUR	ESL Shipping	Telko	Leipurin	Unallocated items	Held for sale	Group total
Segment assets Jan 1, 2021	210,399	77,663	59,854	36,184		384,100
Segment assets Dec 31, 2021	215,806	106,595	54,729	20,807	8,373	406,310
Segment liabilities Jan 1, 2021	27,717	32,717	19,896	190,273		270,603
Segment liabilities Dec 31, 2021	31,453	47,921	15,399	175,378	6,770	276,921

The assets and liabilities of the segments are items that the segment uses in its business operations or that can be reasonably allocated to the segment. Income statement and balance sheet items not allocated to segments consist of items associated with income taxes and centralized financing. Transactions between segments are based on fair market prices. There are no considerable inter-segment transactions.

## 3.1 Net sales

Aspo's revenue consists mainly of the following income flows:

- ESL Shipping: Sales of sea freight services mainly to the industry and the energy sector
- · Telko: Sales of plastic and chemical raw materials as well as lubricants to industries and trade
- Leipurin: Sales of raw materials and machines to the bakery and other food industry

The external net sales of the segments equal the net sales recognized in the consolidated statement of comprehensive income; there are no net sales that had not been allocated to the segments. Aspo does not depend on any individual significant customers, however, in the ESL Shipping segment the purchases of one customer in the steel industry accounts for slightly more than ten percent of the consolidated net sales.

Aspo specifies net sales from contracts with customers by business areas, timing of revenue recognition and by market area.

#### NET SALES BY BUSINESS AREA

1,000 EUR	2021	2020
ESL Shipping	191,444	148,447
		_
Plastics business	146,694	122,900
Chemicals business	83,622	74,622
Lubricants business	38,464	27,360
Telko	268,780	224,882
Leipurin	113,064	100,953
Total	573,288	474,282

Aspo Group's net sales in 2021 increased by 21% from the previous year as the impact of the coronavirus pandemic decreased. ESL Shipping's net sales increased by 29% from the weak comparative period due to the initial shock caused by the coronavirus pandemic. Telko's net sales increased by 20%, mainly as a result of increased prices and high demand. Leipurin's net sales increased by 12%, driven by Finland and the Baltic countries.

FINANCIAL STATEMENTS

#### NET SALES BY TIMING OF RECOGNITION

1,000 EUR	2021	2020
ESL Shipping		
At a point in time	3,582	2,279
Over time	187,862	146,168
	191,444	148,447
Telko		
At a point in time	268,444	224,515
Over time	336	367
	268,780	224,882
Leipurin		
At a point in time	107,424	97,145
Over time	5,640	3,808
	113,064	100,953
Total		
At a point in time	379,450	323,939
Over time	193,838	150,343
Total	573,288	474,282

Most of the Group's net sales, 66% (70), is recognized as revenue at a point in time in conjunction with the delivery of goods or services. Net sales recognized over time mainly include ESL Shipping's sea transportation and related services amounting to EUR 187.9 (146.2) million.

#### **CONTRACT ASSETS AND LIABILITIES**

Contract assets include revenue from machine construction projects in Leipurin's business operations which are based on individual orders but have not yet been delivered to customers. The contract assets and liabilities show annual variation depending on project completion schedules. In the 2021 financial statements, all contract assets of EUR 1.6 million belong to Vulganus Oy, and they are therefore presented in assets classified as held for sale. Construction projects ongoing on the closing date are expected to be delivered to customers during the following year, which is the reason for not disclosing the transaction price of the performance obligations relating to the unsatisfied contracts at the end of the reporting period. All projects related to contract assets in 2020 were delivered during 2021.

Contract liabilities comprise advance payments received from projects and other advance payments received, the products or services related to which have not been delivered or rendered yet. Advances received are usually recognized as revenue during the following year. Advances received by Kauko and Vulganus, totaling EUR 0.6 million, are presented in liabilities directly associated with assets classified as held for sale.

## CONTRACT ASSETS

1,000 EUR	2021	2020
Revenue recognized from non-delivered projects		1,207
Total		1,207

#### CONTRACT LIABILITIES

1,000 EUR	2021	2020
Advances received	1,694	6,709
Total	1,694	6,709

#### INFORMATION RELATED TO GEOGRAPHICAL REGIONS

The Group monitors its net sales in accordance with the following geographical division: Finland, Scandinavia, the Baltic countries, Russia, other CIS countries and Ukraine, and other countries. Net sales of the geographical regions are presented as per customer location and their assets as per location of the assets

Net sales grew in all market areas. The significant increase in net sales in Scandinavia and the lower increase in net sales in eastern markets than in other market areas resulted from ESL Shipping's rapid growth, Telko's acquisition of ILS Group in the final quarter of 2020 in Sweden, and structural changes in Leipurin's markets in Russia.

## NET SALES BY MARKET AREA

1,000 EUR	2021	2020
ESL Shipping		
Finland	84,333	69,433
Scandinavia	54,089	41,298
Baltic countries	3,487	2,208
Russia, other CIS countries and Ukraine	2,482	5,414
Other countries	47,053	30,094
	191,444	148,447
Telko		
Finland	47,582	41,421
Scandinavia	52,404	36,591
Baltic countries	20,451	15,885
Russia, other CIS countries and Ukraine	117,273	104,406
Other countries	31,070	26,579
	268,780	224,882
Leipurin		
Finland	43,257	39,783
Scandinavia	2,891	32
Baltic countries	30,921	27,938
Russia, other CIS countries and Ukraine	35,394	31,697
Other countries	601	1,503
	113,064	100,953
Total		
Finland	175,172	150,637
Scandinavia	109,384	77,921
Baltic countries	54,859	46,031
Russia, other CIS countries and Ukraine	155,149	141,517
Other countries	78,724	58,176
Total	573,288	474,282

#### NON-CURRENT ASSETS BY MARKET AREA

1,000 EUR	2021	2020
Finland	218,034	233,238
Scandinavia	17,361	11,341
Baltic countries	308	330
Russia, other CIS countries and Ukraine	763	830
Other countries	35	37
Total	236,501	245,776

The non-current assets exclude financial assets and assets related to taxes.

#### REVENUE RECOGNITION

The majority of Aspo's net sales comes from the sale of products, which are considered to be individual performance obligations. Revenue is recognized when the performance obligation is fulfilled by handing over the product or service to the client. Revenue is recognized upon delivery at a point in time once significant risks and benefits associated with ownership have been passed on to the buyer in accordance with the delivery clauses.

ESL Shipping's income is recognized over time as the services are rendered. The revenue recognition is based on the transportation agreements or other service agreements. At the end of each reporting period, revenue from ESL Shipping's undelivered or otherwise incomplete services, is recognized based on the number of days completed by the reporting date as a percentage of the estimated total duration of the service.

Apart from ESL Shipping, only a small part of the net sales of the operating segments comprises services sold to customers, income from which is recognized at a point in time once the service has been rendered, or over time if the customer simultaneously receives benefits when the service is being rendered. Majority of other services offered by the segments are regarded as customer service, and they are not considered separate performance obligations, because they are related, for example, to the

development and design of product concepts and customized solutions.

Revenue and expenses from construction projects produced in accordance with individual orders are recognized based on the percentage of completion when the outcome of the project can be assessed reliably. The percentage of completion is defined as the proportion of design, production and installation hours incurred by the time of review from the project's estimated total design, production, and installation hours. Accrued costs from construction projects not recognized as revenue yet are recognized as incomplete projects in inventories. When it is likely that a project generates losses, the losses are recognized as expenses immediately. In Aspo Group's construction projects are related to Leipurin's own machine production, which comprises only a small part of the Group's net sales, and the assets and liabilities of which, have been classified as assets and liabilities held for sale in the reporting period.

Transaction prices do not include any significant financing components. Primarily, accounts receivable fall due within 0-60 days after the invoicing date. Advance payments received from customers are also used, typically in projects with a long production period, where installments are tied to the progress of the project. These payments

are contract liabilities and recorded in advances received.

Some contracts with customers include discounts that are tied, for example, to product volumes purchased annually by the customer in question. With regard to these, the likely amount of a realized discount is estimated on the basis of historical information, and these estimates are used to adjust the recognized revenue. These accruals are recorded on a monthly basis, and the estimates are updated when more information is available. The amount of these discounts is not significant within Aspo Group.

Products sold by Aspo involve warranty obligations, due to the replacement or repair of any defective products during the warranty period. These warranty obligations do not differ from normal statutory obligations, or any obligations followed in accordance with sector-specific market practices. These obligations are assessed regularly as the likely amount based on historical experience and recorded in operational expenses.

Aspo has not had significant incremental costs for obtaining contracts with customers that should be capitalized in the balance sheet. Possible incremental costs are expensed as incurred as their nature is such that they would be expensed within a year.

#### OTHER OPERATING INCOME

2021	2020
239	165
48	68
44	94
142	178
473	505
	239 48 44 142

## INVESTMENTS ACCOUNTED FOR USING THE EQUITY METHOD

1,000 EUR	2021	2020
Balance Jan 1	972	1,438
Dividends received	-214	-104
Share of profits for the the financial year	-57	-362
Carrying amount Dec 31	701	972

Aspo's share of the results of the associated companies for 2021 was EUR -57 thousand. In 2020, Aspo's share of the results of the associated companies was EUR -109 thousand. The remaining share of the 2020 result of EUR -253 thousand was associated with an adjustment in results for previous financial periods due to a calculation error.

## 3.3 Associated companies

#### SHARE IN COMPANIES ACCOUNTED FOR USING THE EQUITY METHOD

Aspo Group has two associated companies that were acquired in conjunction with the acquisition of AtoBatC in 2018. These German limited partnership companies, Auriga KG and Norma KG, are domiciled in Leer. Aspo Group holds 49% of the shares of these companies. The associated companies are included in the ESL Shipping segment.

## ASSOCIATED COMPANIES

Company	Domicile	Holding %
Auriga KG	DE	49.00
Norma KG	DE	49.00

Both companies own one dry bulk cargo vessel. The income of the companies consists of rent income from the vessels owned. The combined total assets of the companies at the acquisition date were EUR 7.1 million. The fair value of these associated companies determined in conjunction with the acquisition was EUR 0.9 million higher than the carrying amount. The difference between the fair value and carrying amount is attributable to the vessels owned by the companies, and it is amortized during the useful life of the vessels.

#### ASSOCIATED COMPANIES

Investments in associates are accounted for using the equity method of accounting. If the Group's share of losses in an associate exceeds the carrying amount, losses in excess of the carrying amount will not be recognized, unless the Group undertakes to fulfill the obligations of the associate. Unrealized gains on trans-

actions between the Group and its associates are eliminated in proportion to the Group's ownership share. The share of profits of associated companies presented in the consolidated statement of comprehensive income is calculated from the associate's profit for the period, net of tax.

## **■ TRANSACTIONS WITH RELATED PARTIES - ASSOCIATED COMPANIES**

1,000 EUR	2021	2020
Rent expenses for time-chartered vessels	2,630	2,326
Accounts receivable and other receivables	133	36

## MATERIALS AND SERVICES

1,000 EUR	2021	2020
Purchases during the period		
ESL Shipping	36,436	23,575
Telko	241,775	181,622
Leipurin	91,781	77,321
Total	369,992	282,518
Change in inventories	-26,972	6,799
Services acquired		
ESL Shipping		1
Telko	3,207	3,076
Leipurin	3,193	2,990
Total	6,400	6,067
Materials and services, total	349,420	295,384

## 3.5 Other operating expenses

### OTHER OPERATING EXPENSES

1,000 EUR	2021	2020
ESL Shipping	84,394	75,677
Telko	8,635	7,581
Leipurin	5,728	5,334
Other operations	3,375	2,694
Total	102,132	91,286

Most of ESL Shipping's other operating expenses are related to vessel operations, such as port and fairway fees, technical vessel expenses, service components of lease agreements, and the travel expenses of crew members.

## AUDITORS' FEES

1,000 EUR	2021	2020
Audit firm of the parent company		
Audit	336	304
Other services	135	17
Other audit firms		
Audit	53	68
Tax advice	7	45
Other services	28	48
Total	559	482

The authorized public accountant firm Deloitte Oy is Aspo Plc's auditor. Deloitte's audit fee for 2021 was EUR 0.3 (0.3) million, and its fees relating to other services totaled EUR 0.1 (0.0) million. In 2021, other services mainly included services related to sustainability. In 2020, other services included the auditing of an EU settlement.

#### EMPLOYEE BENEFIT EXPENSES

1,000 EUR	2021	2020
Wages and salaries	41,396	35,911
Pension expenses, defined contribution plans	5,009	3,784
Share-based payments	1,125	307
Other employee benefit expenses	3,154	2,284
Total	50,684	42,286

Employee benefit expenses are decreased by the government subsidy for merchant vessels from the Ministry of Transport and Communications, according to which ESL Shipping receives withholding taxes and social security expenses related to marine personnel's pays as refunds. The amount of the subsidy for merchant vessels amounted to EUR 5.5 (5.4) million.

In Finland the statutory pension provision is arranged by insurances from pension insurance companies. In foreign units, the pension provision is arranged in accordance with local legislation and social security regulations. The Group's pension schemes are defined contribution plans and the contributions are recognized as employee benefit expense in the financial period they relate to. Information regarding the employee benefits of key management personnel is presented in Note 5.2 Related parties.

#### **NUMBER OF EMPLOYEES**

At the end of the financial year, the number of employees of Aspo Group was 950 (896), while the average number of personnel during the financial year was 918 (903).

## PERSONNEL BY SEGMENT, ON AVERAGE

	2021	2020
ESL Shipping	292	278
Telko	303	292
Leipurin	267	280
Other operations	34	30
Continuing operations, total	896	880
Discontinued operation	22	23
Total	918	903

#### PERSONNEL BY SEGMENT AT YEAR-END

	2021	2020
ESL Shipping	294	295
Telko	327	286
Leipurin	272	262
Other operations	35	31
Continuing operations, total	928	874
Discontinued operation	22	22
Total	950	896

#### PERSONNEL BY GEOGRAPHICAL AREA AT YEAR-END

	2021	2020
Finland	436	426
Scandinavia	57	56
Baltic countries	102	84
Russia, other CIS countries and Ukraine	309	282
Other countries	24	26
Continuing operations, total	928	874
Discontinued operation	22	22
Total	950	896

1 000 6

2020

MANAGEMENT REPORT

## DEPRECIATION, AMORTIZATION AND IMPAIRMENT LOSSES

2021	2020
451	341
379	403
14,535	14,335
661	667
34	32
16,060	15,778
4,330	36
391	
4,721	36
20,781	15,814
	451 379 14,535 661 34 16,060 4,330 391 4,721

## DEPRECIATION AND AMORTIZATION, LEASED ASSETS

1,000 EUR	2021	2020
Intangible assets	623	368
Land	96	98
Buildings	2,338	2,570
Vessels	9,709	8,917
Machinery and equipment	990	973
Other tangible assets	5	13
Total	13,761	12,939

Aspo's depreciation expenses mainly relate to vessels owned and leased by ESL Shipping.

An impairment loss of EUR 4.3 million was recognized on Leipurin's goodwill. An impairment loss of EUR 0.4 million was recognized on the buildings of Telko's Rauma terminal.

Accounting principles for depreciation are included in Note 4.1 Tangible assets and for amortization in Note 4.2 Intangible assets. Accounting principles for leases are described in Note 2.5 Leases.

## DEPRECIATION, AMORTIZATION AND IMPAIRMENT LOSSES BY SEGMENT

			2021					2020		
1,000 EUR	ESL Shipping	Telko	Leipurin	Other operations	Group total	ESL Shipping	Telko	Leipurin	Other operations	Group total
Intangible assets	151	187	4,443		4,781	152	77	112	36	377
Tangible assets	14,567	1,124	271	38	16,000	14,363	731	293	50	15,437
	14,718	1,311	4,714	38	20,781	14,515	808	405	86	15,814
Leased assets	10,064	1,314	1,577	806	13,761	9,301	1,401	1,710	527	12,939

#### FINANCIAL INCOME AND EXPENSES

1,000 EUR	2021	2020
Interest income from loans and other receivables	255	325
Foreign exchange gains	232	509
Financial income	487	834
Interest expenses on leases	-440	-430
Interest and other financial expenses	-3,580	-3,998
Foreign exchange losses	-345	-902
Financial expenses	-4,365	-5,330
Financial income and expenses	-3,878	-4,496

Operating profit includes EUR 0.1 (-1.0) million of exchange rate differences from sales and purchase transactions.

## 3.9 Income taxes

## TAXES IN THE STATEMENT OF COMPREHENSIVE INCOME.

1,000 EUR	2021	2020
Taxes for the period	-4,094	-2,558
Change in deferred tax assets and liabilities	-737	1,143
Taxes from previous financial years	98	19
Total	-4,733	-1,396

The Group's income taxes include taxes based on the Group companies' profits for the financial year, adjustment of taxes from previous financial years and changes in deferred taxes. Income taxes are recognized in accordance with the tax rate valid in each country. Regarding the deferred taxes, see Note 4.8. Deferred taxes.

## RECONCILIATION OF THE TAX EXPENSE IN THE STATEMENT OF COMPRE-HENSIVE INCOME AND TAXES CALCULATED BY USING THE PARENT COMPA-**NY'S TAX RATE 20%**

1,000 EUR	2021	2020
Profit before taxes	33,029	12,220
Taxes calculated using the parent company's tax rate	-6,606	-2,444
Impact of foreign subsidiaries' tax rates	595	256
Impact of tonnage taxation	5,364	1,859
Losses for which no deferred tax asset was recognized	-1,376	-1,417
Utilization of previously unrecognized tax losses	118	84
Deferred tax liability on retained earnings of foreign subsidiaries	-1,042	
Taxes from previous financial years	98	19
Withholding taxes	-135	-460
Timing differences, tax-free and non-deductible items	-1,749	707
Taxes in the statement of comprehensive income	-4,733	-1,396
Effective tax rate	14%	11%

A limited liability company which is obliged to pay taxes in Finland and is practicing international marine logistics has the opportunity to apply for taxation based on vessel tonnage during a tonnage taxation period, instead of taxation based on the profits of the shipping business. ESL Shipping Ltd.'s taxation is based on the tonnage taxation regime. Also in Sweden, shipping companies can join the tonnage taxation system under certain conditions. Ato-BatC Shipping AB joined the tonnage taxation system from the beginning of 2020. The inclusion of ESL Shipping and AtoBatC within the scope of tonnage taxation significantly reduces the Group's effective tax rate.

Aspo Group's effective tax rate 14% (11%) was higher than in the comparative year, mainly due to the recognition of a deferred tax liability related to the retained earnings of Estonian companies during the financial year. In addition, there were more non-deductible items in the subsidiaries relating, for example, to provisions and impairment losses.

## INVESTED CAPITAL

1,000 EUR	Notes	2021	2020
Intangible assets	4.2	45,845	55,282
Tangible assets	4.1	168,886	169,070
Leased assets	2.5	20,748	20,124
Inventories	4.4	68,626	42,370
Accounts receivable and other receivables	4.5	74,035	62,528
Other assets		1,455	1,982
Cash and cash equivalents	2.2	17,697	32,303
Accounts payable and other liabilities	4.6	-78,077	-63,280
Other liabilities		-1,707	-1,552
Deferred tax assets and liabilities, net	4.8	-4,596	-3,878
Assets and liabilities classified as held for sale		3,032	
Total		315,944	314,949

Aspo's invested capital includes the Group's assets less liabilities, excluding interest-bearing liabilities. Invested capital describes where equity and interest-bearing liabilities are tied, which is why it provides interesting information and is representative of Aspo's operations. The most significant component of invested capital are the vessels owned and leased by ESL Shipping, totaling EUR 169.9 million. Goodwill and other intangible assets account for EUR 45.8 million of invested capital. Goodwill and other intangible assets, such as customer relationships and brands, are generated, on Aspo's balance sheet, when it develops the Group structure through acquisitions according to the strategy. Furthermore, working capital makes up EUR 77.6 million, and cash and cash equivalents EUR 17.7 million of invested capital.

#### **WORKING CAPITAL**

Working capital, as defined by Aspo, includes inventories, accounts receivable, accounts payable and advances received. Aspo emphasizes the efficiency of working capital and aims to permanently decrease its working capital.

In 2021, working capital increased by EUR 26 million, mainly as a result of the increase in Telko's inventories. The change in working capital, including working capital items classified as held for sale, was EUR 22 million.

#### WORKING CAPITAL

1,000 EUR	Note	2021	2020
Inventories	4.4	68,626	42,370
Accounts receivable	4.5	58,911	47,929
Accounts payable	4.6	-48,218	-32,065
Advances received	4.6	-1,695	-6,709
Total		77,624	51,525

#### INVESTMENTS BY SEGMENT

1,000 EUR	2021	2020
ESL Shipping	15,235	4,164
Telko	509	360
Leipurin	121	41
Other operations	5	5
Continuing operations, total	15,870	4,570
Discontinued operation	8	85
Total	15,878	4,655

Investments consist of additions in tangible assets and intangible assets that will be used during more than one financial year, excluding additions through acquisitions. Additions of leased assets are disclosed in Note 2.5 Leases. The investments mainly consisted of the docking of ESL Shipping's vessels, during which they were also equipped with new ballast water treatment systems that meet the new environmental regulations.

AtoBatC Shipping AB, reported in the ESL Shipping segment, is building a series of six highly energy-efficient electric hybrid vessels. The new vessels of ice class 1A will be top of the line in terms of their cargo capacity, technology, and innovation. The total value of the six-vessel investment is approximately EUR 70 million, and its cash flows will be divided mainly for the years 2023 and 2024. The new vessels will be built at the Chowgule and Company Private Limited shipyard in India, and they will start operating from the third quarter of 2023.

FINANCIAL STATEMENTS

## 4.1 Tangible assets

## **■ TANGIBLE ASSETS 2021**

1,000 EUR	Land	Buildings	Machinery and equipment	Vessels	Other tangible assets	Work in progress and advance payments	Total
Acquisition cost, Jan 1	54	6,633	7,707	299,447	759	1,067	315,667
Translation differences		9	209				218
Additions, business combinations			58				58
Additions			607	5,841	5	9,377	15,830
Assets classified as held for sale		-62	-508		-33		-603
Decreases			-364	-3,664			-4,028
Transfers between classes		-2	30	3,632	-5	-3,657	-2
Acquisition cost, Dec 31	54	6,578	7,739	305,256	726	6,787	327,140
Accumulated depreciation, Jan 1		-4,215	-6,095	-135,872	-415		-146,597
Translation differences		15	-143				-128
Accumulated depreciation, assets held for sale		31	451				482
Accumulated depreciation of decreases			351	3,664	2		4,017
Depreciation and impairment losses for the period		-786	-673	-14,535	-34		-16,028
Accumulated depreciation, Dec 31		-4,955	-6,109	-146,743	-447		-158,254
Carrying amount, Dec 31	54	1,623	1,630	158,513	279	6,787	168,886

An impairment loss of EUR 0.4 million was recognized on the buildings of Telko's Rauma terminal.

FINANCIAL STATEMENTS

Work in

## TANGIBLE ASSETS 2020

1,000 EUR	Land	Buildings	Machinery and equipment	Vessels	Other tangible assets	work in progress and advance payments	Total
Acquisition cost, Jan 1	54	6,589	8,190	298,281	756	128	313,998
Translation differences		-38	-779			-5	-822
Additions, business combinations			68				68
Additions		82	446	3,114	3	1,043	4,688
Decreases			-293	-1,948		-24	-2,265
Transfers between classes			75			-75	0
Acquisition cost, Dec 31	54	6,633	7,707	299,447	759	1,067	315,667
Accumulated depreciation, Jan 1		-3,808	-6,139	-123,485	-382		-133,814
Translation differences		12	518				530
Accumulated depreciation, business combinations			-42				-42
Accumulated depreciation of decreases			251	1,948			2,199
Depreciation for the period		-419	-683	-14,335	-33		-15,470
Accumulated depreciation, Dec 31		-4,215	-6,095	-135,872	-415		-146,597
Carrying amount, Dec 31	54	2,418	1,612	163,575	344	1,067	169,070

The EU subsidized ESL Shipping's energy-efficiency and environmental investments regarding the LNG-fueled vessels deployed in 2018. To obtain the subsidy, it was required that the activities listed in the agreement were carried out and that the arising costs were documented in an approved manner. For 2016–2020, ESL Shipping was able to receive at most EUR 5.9 million in subsidies, of which EUR 2.1 million were received in 2016, EUR 2.5 million in November 2020, and the last installment of EUR 1.0 million in September 2021. The subsidy received was recognized to reduce the acquisition costs of vessels and presented as a decrease in investments in the year of receipt. The subsidy will be recognized as income in the form of lower depreciation expense during the useful life of the vessels.

### **ACCOUNTING ESTIMATES AND** MANAGEMENT JUDGEMENT

Estimates of the useful life and residual value, and the selection of depreciation method require management's significant judgement and are subject to a constant review. Vessels comprise the most significant fixed asset item on the balance sheet, and their depreciation periods range from 17 to 30 years, based on the useful life of each vessel.

Estimates are also made in conjunction with business combinations when determining the fair values and remaining useful lives of the acquired tangible assets.

#### **TANGIBLE ASSETS**

Tangible assets are recognized at cost net of cumulative depreciation less any impairment losses. For new construction of vessels, financial expenses arising during the construction are capitalized as part of the cost and depreciated over the useful life of the asset. The depreciation period of dockages is based on an estimate of the dockage interval.

Depreciation is calculated on a straight-line basis over the estimated useful life as follows:

•	Vessels	17-30	years
•	Pushers	18	years
•	Dockings	2-3	years
•	Buildings and structures	15-40	years
•	Machinery and equipment	t 3–10	years
•	Piping	5-20	years
•	Refurbishment costs		
	from premises	5–10	years
•	Other tangible assets	3-40	years

Land is not depreciated, but the carrying amounts are reviewed annually.

Gains and losses arising from the discontinued use and disposal of tangible assets are included in other operating income and expenses.

The carrying amounts of individual tangible and intangible assets are reviewed at the end of each reporting period to identify events or circum-

stances that could indicate their impairment. An asset's carrying amount is written down immediately to its recoverable amount if the asset's carrying amount is greater than its estimated recoverable amount. The impairment loss is recognized in profit and loss. After the recognition of an impairment loss, the asset's useful life is reassessed. A previously recognized impairment loss is reversed if the estimates used in the determination of the recoverable amount change. Carrying amount increased due to the reversal of an impairment loss may not exceed the carrying amount that would have been defined for the asset if no impairment loss had been recognized in previous years.

#### **SUBSIDIES**

Government subsidies granted to compensate for expenses incurred are recognized in the statement of comprehensive income in the periods in which the expenses related to the object of the subsidy are expensed. Subsidies received are presented as net deductions from generated expenses. Subsidies related to the acquisition of tangible assets have been recognized as adjustments to their cost. Subsidies are recognized as income during the period of use of the asset in the form of smaller depreciation expense.

## 4.2 Intangible assets

The most significant intangible asset is goodwill. Intangible rights primarily consist of brands. Other intangible assets include software and associated licenses, as well as principal and customer relationships acquired in business combinations as well as new technology.

## **ACCOUNTING ESTIMATES AND** MANAGEMENT JUDGEMENT

Estimates of the useful life and residual value, and the selection of depreciation method require the management's significant judgement and are subject to a constant review.

Estimates are also made in conjunction with business combinations when determining the fair values and remaining useful lives of the acquired intangible assets. The value on the acquisition date is determined using discounted cash flows.

## INTANGIBLE ASSETS

	2021			
1,000 EUR	Goodwill	Intangible rights	Other intangible assets	Total
Acquisition cost, Jan 1	59,644	7,304	16,380	83,328
Translation differences	-123	4	-43	-162
Additions, business combinations		19	152	171
Additions		48		48
Assets classified as held for sale	-8,248	-179		-8,427
Decreases		-51	-6	-57
Transfers between classes		2		2
Acquisition cost, Dec 31	51,273	7,147	16,483	74,903
Accumulated amortization and impairment, Jan 1	-13,399	-1,761	-12,886	-28,046
Translation differences	36	-4	-5	27
Accumulated amortization of decreases	6,993	193	5	7,191
Amortization and impairment for the period	-7,779	-51	-400	-8,230
Accumulated amortization and impairment, Dec 31	-14,149	-1,623	-13,286	-29,058
Carrying amount, Dec 31	37,124	5,524	3,197	45,845

With regard to goodwill, the row amortization and impairment in 2021 includes impairment losses, of which EUR 4.3 million were recognized for the Leipurin segment and EUR 3.4 million for the Kauko operating segment.

	2020			
1,000 EUR	Goodwill	Intangible rights	Other intangible assets	Total
Acquisition cost, Jan 1	56,623	7,387	14,977	78,987
Translation differences	190	-14	-3	173
Additions, business combinations	2,831		1,422	4,253
Additions		9		9
Decreases		-78	-16	-94
Acquisition cost, Dec 31	59,644	7,304	16,380	83,328
Accumulated amortization and impairment, Jan 1	-13,296	-1,742	-12,679	-27,717
Translation differences	-67	11	59	3
Accumulated amortization of decreases		29	16	45
Amortization and impairment for the period	-36	-59	-282	-377
Accumulated amortization and impairment, Dec 31	-13,399	-1,761	-12,886	-28,046
Carrying amount, Dec 31	46,245	5,543	3,494	55,282

#### **GOODWILL AND BRANDS**

Goodwill or brands with indefinite useful life arising from business combinations are not amortized, instead they are tested for impairment at least annually by using value in use calculations. Cash flow-based value in use is determined by calculating the present value of forecast discounted cash flows. An indication of possible impairment may trigger the impairment testing also with shorter time frame.

An impairment loss is recognized in profit and loss if the carrying amount of the asset is higher than its recoverable amount. An impairment loss recognized for assets other than goodwill is reversed if the estimates used in the determination of the recoverable amount change to a substantial extent. Carrying amount increased due to the reversal of an impairment loss may not exceed the carrying amount that would have been determined for the asset if no impairment loss had been recognized in previous years. An impairment loss recognized from goodwill is not reversed under any circumstances.

Management reviews the measurement of brands annually by using a segment-specific value in use calculation of which more information can be found in Note 4.3 Impairment test of goodwill and brands.

#### OTHER INTANGIBLE ASSETS

Other intangible assets are measured at cost and amortized on a straight-line basis over their useful lives. The amortization periods are:

- Software and associated licenses 3–5 years
- Principal relationships and technology acquired through business combinations 10 years
- Customer relationships acquired through business combinations 15 years

The accounting principles relating to the recognition of impairment losses are included in Note 4.1 Tangible assets.

### **RESEARCH AND DEVELOPMENT COSTS**

Aspo Group's R&D focuses, according to the nature of each segment, on developing the operations, procedures, and products as part of customer-specific operations, which means that development inputs are included without specification in operating expenses, and they do not meet the recognition criteria for intangible assets.

## 4.3 Impairment test of goodwill and brands

FINANCIAL STATEMENTS

Goodwill is allocated to the Group's cash-generating units on the operating segment level.

Goodwill is allocated to the cash-generating units as follows:

#### GOODWILL BY SEGMENT

1,000 EUR	2021	2020
ESL Shipping	6,337	6,337
Telko	8,433	8,520
Leipurin	22,354	26,684
Kauko		4,704
Total	37,124	46,245

The goodwill of Kauko amounted to EUR 1.3 million at the end of the financial year and is presented as assets held for sale.

## BRANDS BY SEGMENT

1,000 EUR	2021	2020
Telko	2,155	2,155
Leipurin	3,148	3,148
Total	5,303	5,303

The useful lives of brands included in Telko and Leipurin segments have been estimated to be indefinite. The strong image and history of these brands support management's view that these brands will affect cash flow generation over an indefinable period. The brands have been tested for impairment together with goodwill.

#### **IMPAIRMENT TESTING**

The recoverable amount of the cash-generating units is determined by a value in use calculation. Cash flow-based value in use is determined by calculating the present value of forecast discounted cash flows. The cash flows include for example estimates of future sales, profitability and maintenance investments. The cash flow projections are based on the budget for 2022 and the financial plans for 2023–2025 approved by the Board of Directors. In testing, the cash flow projections are prepared for a five-year period, with the final year being the terminal year. The terminal value has been calculated by using a growth assumption of 2% (1%).

When estimating net sales, the assumption is that current operations can be maintained, and net sales will grow in a controlled manner at the rate estimated in financial plans. The sales margin is estimated to follow net sales growth. It is estimated that costs will increase slowly as a result of continuous cost management. Fixed costs are expected to grow at the rate of inflation.

The discount rate is determined for each segment by using the weighted average cost of capital (WACC) that depicts the overall costs of equity and liabilities, considering the particular risks related to the assets and location of operations.

## POST-TAX WACC PER SEGMENT

	2021	2020
ESL Shipping	8.61%	5.62%
Telko	11.39%	13.52%
Leipurin	10.86%	11.52%
Kauko	9.96%	9.76%

#### **RESULTS OF THE IMPAIRMENT TESTS AND SENSITIVITY ANALYSIS**

### Continuing operations

The Leipurin, Telko and ESL Shipping segments underwent the annual goodwill impairment testing in December.

The recoverable amount indicated by the impairment tests conducted for Telko and ESL Shipping clearly exceeded the total carrying amount of goodwill and brands for each operating segment, and the carrying amounts are therefore considered to be justified.

The impairment test conducted for the Leipurin segment showed that the recoverable amount did not cover the entire carrying amount. The amount of impairment loss was EUR 4.3 million. Of the impairment loss, the foodservice business accounted for EUR 3.0 million and Vulganus Oy's machine manufacturing EUR 1.3 million. The impairment loss resulted from the more moderate outlook for the foodservice business and the machine manufacturing business having fallen short of its targets.

FINANCIAL STATEMENTS

A significant negative change in future cash flows, a significant increase in interest rates or a high tying-up rate of capital could result in another impairment loss to be recognized on the Leipurin segment's goodwill.

## Discontinued operation

The goodwill of the Kauko operating segment, reported as discontinued operations, underwent impairment testing during the strategy process, and new strategy-based figures were found to generate a lower cash flow than previously estimated. This can be explained by Kauko's low profitability following the peak in 2020, which was driven by business operations associated with the coronavirus pandemic. In testing, Kauko's carrying amount was found to be EUR 3.4 million higher than the recoverable amount, resulting in the recognition of an impairment loss, which is presented in the consolidated income statement as part of the results of discontinued operations and forms most of the discontinued operations' loss for the period.

## **ACCOUNTING ESTIMATES AND** MANAGEMENT JUDGEMENT

The carrying amount of goodwill and brands with an indefinite useful life are tested for impairment by using value in use calculations, which include estimates. Different assumptions in the value in use calculations could have a significant impact on the amounts of goodwill and brands reported in the consolidated financial statements.

Uncertainties in economic development due to the coronavirus pandemic, changes in exchange rates and strong fluctuations in the operating environment make it difficult to prepare the estimates used in the impairment testing, especially regarding future cash flows and profit levels.

According to management's view the estimates of future cash flows and the tying-up rate of capital used in testing are likely. The assumptions used in the calculations may, however, change along with changes in financial and business conditions. Therefore, realized cash flows may differ from the estimated future discounted cash flows, which may lead to the recognition of impairment losses during future periods.

#### INVENTORIES

1,000 EUR	2021	2020
Materials and supplies	3,003	2,398
Finished goods	62,534	36,564
Other inventories	3,089	3,408
Total	68,626	42,370

#### INVENTORIES BY SEGMENT

1,000 EUR	2021	2020
ESL Shipping	2,870	1,937
Telko	52,403	26,384
Leipurin	13,353	14,049
Total	68,626	42,370

ESL Shipping's inventories include the fuels of vessels. Leipurin's inventories consist of raw materials for the bakery and food industries, and to a lesser extent of machinery, equipment, and spare parts. Telko has plastic and chemical raw materials and lubricants in stock.

An expense of EUR 0.3 (0.3) million was recognized during the financial year for a write down of inventories to net realizable value.

## **ACCOUNTING ESTIMATES AND** MANAGEMENT JUDGEMENT

For inventories the estimation uncertainty relates mainly to the recoverability and measurement of slow-moving inventories. Uncertainties over demand for products increase as products become older, and some products also become outdated. The slow-moving inventory also includes spare parts that must be kept available. According to the management's estimate, the value of inventories of more than one year should be set to zero. As a result of the coronavirus pandemic, the turnover rate of inventories extended from normal, due to which a temporary change was made in measurement principles at the management's judgement starting from 31 March 2020, according to which the full write down is recognized only when the inventory items are more than 18 months old. This measurement principle has been valid also during 2021.

#### **INVENTORIES**

Inventories are measured at cost or at net realizable value, if lower. The cost is determined using the FIFO (first-in, firstout) principle. Net realizable value is the actual sales price in the ordinary course of business less the costs of completion and sale. The measurement and recognition principles for construction projects are discussed in Note 3.1 Net sales.

In normal operating conditions Aspo Group recognizes a 100% allowance for slow-moving inventories of more than 12 months. Exception is made for such inventory, which relates to a binding sales agreement. However, during the coronavirus pandemic the abovementioned period of 18 months is used.

#### ACCOUNTS RECEIVABLE AND OTHER RECEIVABLES

1,000 EUR	2021	2020
Accounts receivable	58,911	47,929
Accounts receivable on non-delivered projects		1,207
Refund from the Ministry of Transport and Communications	3,106	3,392
Advance payments	2,414	2,129
VAT receivable	1,110	1,275
Loan receivables	22	61
Other deferred receivables	8,472	6,535
Total	74,035	62,528

## **ACCOUNTING ESTIMATES AND** MANAGEMENT JUDGEMENT

The recoverability of accounts receivable always involves the risk that the counterparty becomes insolvent and is unable to pay its debts. See also "Credit and counterparty risks" in Note 5.1 Financial risks and the management of financial risks.

Businesses make sales- and customer-specific assessment based on the nature of sales and the credit rating of customers, as well as their service history, to define to whom products and

services are sold, and which payment terms are used. If necessary, an advance payment is used as the payment term. Allowance for expected credit losses is recognized proactively based on each segment's credit loss history. In addition, emphasis has been placed on the monitoring and evaluation of each customer's payment ability due to the coronavirus pandemic, as the management sees that the pandemic has an impact on customers' payment behavior and solvency.

### AGEING ANALYSIS OF ACCOUNTS RECEIVABLE

2021			
1,000 EUR	Accounts receivable	Allowance for credit losses	Carrying amount
Not matured	54,036	-33	54,003
Matured 1–30 days ago	4,486	-18	4,468
Matured 31–60 days ago	239	-2	237
Matured 61–90 days ago	57	-1	56
Matured 91–180 days ago	188	-20	168
Matured more than 181 days ago	1,864	-1,885	-21
Total	60,870	-1,959	58,911

2020			
1,000 EUR	Accounts receivable	Allowance for credit losses	Carrying amount
Not matured	41,207	-28	41,179
Matured 1–30 days ago	5,570	-17	5,553
Matured 31–60 days ago	487	-4	483
Matured 61–90 days ago	347	-4	343
Matured 91–180 days ago	342	-27	315
Matured more than 181 days ago	2,087	-2,031	56
Total	50,040	-2,111	47,929

According to management's judgement accounts receivable do not involve significant credit loss risks. During the year, a total of EUR 0.3 (1.0) million was recognized as credit losses from accounts receivable. The amount includes the change in the expected credit loss allowance.

Accounts receivable and other receivables are measured at amortized cost. When measuring accounts receivable, Aspo applies the simplified segment-specific model to determine expected credit losses, as permitted by IFRS 9 standard. The Group estimates expected credit losses using an experience-based matrix which takes into account the age structure of receivables, each segment's credit loss history from previous years, the market area and the customer base.

Accounts receivable and contract assets are derecognized as final credit losses when it is determined that it is reasonably certain that no payment will be obtained due to for example the bankruptcy of the client. Credit losses are included in operating profit on net basis. If subsequently payments relating to final credit losses are received, they are credited from the same profit and loss account.

## 4.6 Accounts payable and other liabilities

### ACCOUNTS PAYABLE AND OTHER LIABILITIES.

1,000 EUR	2021	2020
Accounts payable	48,218	32,065
Advances received	1,695	6,709
Salaries and social security contributions	10,921	8,805
Employer contributions	1,370	1,448
Accrued interest	1,450	1,698
VAT liability	3,987	3,508
Other current liabilities	1,011	847
Other current deferred liabilities	9,425	8,200
Total	78,077	63,280

## 4.7 Provisions

## NON-CURRENT PROVISIONS

1,000 EUR	Tax provisions	Restoration provisions	Pension provisions	Total
December 31, 2020			112	112
Change in provisions	10	466	-2	474
December 31, 2021	10	466	110	586

### CURRENT PROVISIONS

1,000 EUR	Warranties and maintenance services	Other provisions	Total
December 31, 2020	59		59
Change in provisions	-59	77	18
December 31, 2021	0	77	77

During the 2021 financial year, a restoration provision was recognized in non-current provisions relating to the Rauma terminal area and reported in the Telko segment. Rauma Terminal Services Oy, a company belonging to Aspo Group, is obligated to restore the land areas leased from the Town of Rauma, so that they are in the same condition as before the lease. The obligation is expected to be realized in 2030, when the land lease agreement ends.

Other provisions are related to the discontinuation of Telko's operations in Azerbaijan.

Warranty provisions are mainly associated with the Group's product warranties and pension provisions to direct pension liabilities granted by the Group. Warranty provisions include the cost of product repair or replacement if the warranty period is still effective at the reporting date. Warranty and maintenance obligations usually extend over 1-2 years. Warranty provisions are determined based on historical experience and the estimates are based on the best knowledge at year-end.

A provision is recognized in the balance sheet if the Group has, as a result of a past event, a present legal or constructive obligation that will probably have to be settled, and the amount of the obligation can be reliably estimated. The amount recognized as a provision is the present value of the costs that are expected to occur when settling the obligation.

## 4.8 Deferred taxes

#### DEFERRED TAX ASSETS

1,000 EUR	2021	2020
Leases	87	70
Employee benefits	21	
Allowance for credit losses	108	117
Other provisions	100	4
Losses carried forward	145	84
Other temporary differences	184	166
Total	645	441

#### CHANGES IN DEFERRED TAX ASSETS

1,000 EUR 2021		2020
Deferred tax assets, Jan 1	441	382
Items recognized in the statement of comprehensive income		
Employee benefits	21	
Leases	17	26
Allowance for credit losses	-9	98
Other provisions	96	-22
Losses carried forward	61	
Other temporary differences	18	-43
Deferred tax assets, Dec 31	645	441

During the 2021 financial year, the most significant change in deferred tax assets of EUR 93 thousand related to the recognition of the restoration provision for the Rauma terminal. In 2020, the change in deferred tax assets mainly related to the increase in the expected credit loss allowance.

No deferred tax assets have been recognized on the losses carried forward of EUR 48.7 million incurred by the Finnish Group companies. The utilization period of these losses is 10 years, and a portion of them expires each year.

The Group had EUR 2.8 (2.4) million losses carried forward in foreign subsidiaries, for which no deferred tax assets have been recognized because the Group is unlikely to accumulate taxable income against which the losses could be utilized before they expire. The loss expiry period varies from one country to another, while some losses do not expire within the scope of the current legislation.

## ACCOUNTING ESTIMATES AND MANAGEMENT JUDGEMENT

The recognition of deferred tax assets involves estimates because their realization during upcoming years requires taxable income, against which the benefit can be used.

On each closing date, the Group estimates whether taxable income against which deferred tax assets can be used will be accumulated in the future at a sufficient probability. The estimate is based on a long-term plan and profit forecast prepared by the management. The realization of the tax benefit and the recognition of deferred tax assets are affected by the future profitability of

the Group's business operations and any changes in the tax legislation. Deferred tax assets have not been recognized for tax losses, the use of which involves uncertainties.

Deferred tax liabilities have not been recognized from the undistributed profits of the Finnish Group companies, because this profit can be distributed without any tax consequences. Furthermore, the Group does not recognize deferred tax liabilities from the undistributed profit of its foreign subsidiaries, insofar as it is not probable that the temporary difference is not dissolved in the foreseeable future.

#### DEFERRED TAX LIABILITIES

1,000 EUR	2021	2020
Depreciation in excess of plan and Swedish tax reserves	1,461	1,443
Tangible and intangible assets	2,700	2,808
Retained earnings of foreign subsidiaries	1,042	
Other temporary differences	38	68
Total	5,241	4,319

#### CHANGES IN DEFERRED TAX LIABILITIES

1,000 EUR	2021	2020
Deferred tax liabilities, Jan 1	4,319	4,849
Items recognized in the statement of comprehensive income		
Depreciation in excess of plan and Swedish tax reserves	18	-172
Retained earnings of foreign subsidiaries	1,042	
Deferred tax liability due to tonnage taxation		-618
Tangible and intangible assets	-140	-237
Business combinations	32	469
Other temporary differences	-30	28
Deferred tax liabilities, Dec 31	5,241	4,319

During the financial year, a deferred tax liability of EUR 1.0 million in total was recognized based on the retained earnings of the Estonian subsidiaries of Telko and Leipurin. A deferred tax liability of EUR 1.8 (2.4) million has not been recognized based on the retained earnings of foreign subsidiaries because they are permanently invested in the countries in question.

The deferred tax liability on the transition to tonnage taxation was relieved in form of government subsidies received during the validity period of the tonnage taxation, when the preconditions for the subsidy were met. The amount of the tax relief was EUR 0.6 million in 2020, and cumulatively EUR 6.0 million in 2011-2019. This tax benefit ended in year 2020, as it was fully utilized.

#### **DEFERRED TAXES**

Deferred tax assets and liabilities are calculated from temporary differences between accounting and taxation by applying the applicable tax rate at the reporting date or by using a future substantively enacted tax rate. Temporary differences arise e.g., from provisions,

differences in depreciation and from taxable losses carried forward. Deferred tax assets are recognized from taxable losses carried forward and other temporary differences only to the extent that it is likely that they can be utilized in the future.

## 5.1 Financial risks and the management of financial risks

#### FINANCIAL RISK MANAGEMENT PRINCIPLES AND ORGANIZATION

The function of Aspo Group's financial risk management is to protect the operating margin and cash flows, and effectively manage fund-raising and liquidity. The Group aims to develop the predictability of the results, future cash flows, and capital structure, and continuously adapt its operations to changes in the operating environment.

Financial risk management is based on the treasury policy approved by the Board of Directors, which defines the main principles for financial risk management in Aspo Group. The treasury policy defines general risk management objectives, the relationship between the Group's parent company and business units, the division of responsibility, and risk management-related reporting requirements. The treasury policy also defines the operating principles related to the management of currency risks, interest rate risks, and liquidity and refinancing risks.

Together with the Group Treasurer, Aspo's CEO is responsible for the implementation of financial risk management in accordance with the treasury policy approved by the Board of Directors. The business units are responsible for recognizing their own financial risks and managing them together with the parent company in accordance with the Group's treasury policy and more detailed instructions provided by the parent company.

Information about liquidity and refinancing risk can be found in Note 2.4 Maturity.

#### **MARKET RISKS**

#### **Currency risk**

Aspo Group has companies in 19 countries, and the operations take place in 14 different currencies. The Group's currency risk consists of foreign currency-denominated internal and external receivables and liabilities, estimated currency flows, derivative contracts and translation risks related to results and capital. The target of Aspo Group is to decrease the uncertainty related to fluctuations in results, cash flows and balance sheet items.

At the business unit level, currency risk mainly occurs when a unit sells products and services with its domestic currency, but the costs are realized in a foreign currency.

In Aspo Group, a significant part of the net sales of Telko and Leipurin come from the eastern markets, although the region's relative share of the Group's total net sales has decreased. Up to half of Leipurin's purchases in the eastern markets are made in the local currency. For Telko, euro-denominated imports account for the majority of purchases in the eastern markets. Aspo's highest exchange rate risk concerns the Russian ruble. If the ruble weakened against the euro, the net sales of the Telko and Leipurin segments generated in Russia would decrease. Then again, if the ruble strengthened, net sales would increase. The Russian ruble has remained weak in relation to the euro, even though the price of oil has increased markedly.

In previous years, ESL Shipping's exchange rate risks were mainly associated with the USD-denominated vessel investments. In 2021 and 2020, the shipping company did not have any significant investments denominated in foreign currencies. ESL Shipping's new electric hybrid vessel investments are denominated in euro.

At the reporting date, Aspo Group's currency position mainly consisted of internal and external interest-free and interest-bearing receivables and liabilities denominated in foreign currencies. Interest-bearing liabilities are mainly denominated in euro.

#### LOANS AND OVERDRAFT FACILITIES IN USE BY CURRENCY

1,000 EUR	2021	2020
EUR	162,165	180,056
USD	886	813
PLN	795	768
Total	163,846	181,637

Most of Aspo Group's accounts receivable are denominated in euro. Ruble- and hryvnia-denominated receivables together comprise the second largest item because a significant part of the operations of Telko and Leipurin takes place in Russia and Ukraine. The share of accounts receivable and accounts payable denominated in USD is also significant, especially in the Telko segment, because part of raw materials are purchased in USD. In addition, part of ESL Shipping's transactions are carried out in USD, and certain fuel purchases are denominated in USD.

1,000 EUR	2021	2020
EUR	41,442	33,870
SEK	2,514	1,878
DKK	2,441	1,546
PLN	366	222
RUB	3,665	3,132
UAH	3,353	3,925
USD	2,770	1,364
Other	2,360	1,992
Total	58,911	47,929

#### ACCOUNTS PAYABLE AND ADVANCES RECEIVED BY CURRENCY

1,000 EUR	2021	2020
EUR	37,788	30,254
SEK	2,255	2,110
DKK	368	1,179
PLN	59	22
RUB	2,576	1,317
UAH	564	689
USD	5,082	2,380
Other	1,221	823
Total	49,913	38,774

## ITEMS DENOMINATED IN FOREIGN CURRENCIES

Transactions denominated in foreign currencies are recorded at the exchange rates at the transaction dates. Receivables and liabilities denominated in foreign currencies, outstanding at the end of the financial year are translated using the exchange rates at the reporting date. The gains and losses arisen from foreign currency denominated transactions and the translation of monetary items are recognized in profit and loss. Foreign exchange gains and losses

related to business operations are included in the corresponding items in operating profit. Foreign exchange gains and losses arisen from loans denominated in foreign currencies are included in financial income and expenses.

Aspo has internal non-current loans to subsidiaries, which have been classified as net investments in foreign operations, in accordance with IAS 21 standard. The unrealized foreign exchange gains and losses arising from these net investments are recognized in other comprehensive income.

## EQUITY OF FOREIGN SUBSIDIARIES BY CURRENCY

1,000 EUR	Equity 2021	Equity 2020
EUR	27,330	18,341
SEK	5,166	1,139
DKK	6,410	6,297
RUB	16,605	13,052
NOK	451	264
UAH	5,020	1,719
PLN	3,180	2,129
BYN	362	-1,203
CNY	1,790	1,249
KZT	81	-363
AZN	-338	-219
IRR	-176	-163
UZS	219	-219
RON	-91	-37
Total	66,009	41,986

Aspo Group has made investments in foreign subsidiaries. The equity of the foreign subsidiaries changes based on their business results. The total equity of the Group's foreign subsidiaries at the reporting date was EUR 66.0 (42.0) million. Ruble-denominated investments of EUR 16.6 (13.1) million in subsidiaries operating in Russia were the biggest foreign currency investment. Despite the significant share of equity being denominated in the Russian ruble, the Group deems that diversification is at a sufficient level, and there is no need to hedge the translation position associated with the equities of its foreign subsidiaries. The table shows the Group's share in the subsidiaries' equity by currency.

In addition, Group internal non-current loan receivables from Telko's Belarusian, Ukrainian and Kazakhstani subsidiaries have been classified as non-current net investments in foreign operations. The total amount of these loan receivables is EUR 8.1 (12.5) million. During the 2021 financial year, non-current internal loan receivables from Ukraine were repaid by EUR 3.6 million, and EUR 0.8 million of the non-current loan receivables from Belarus were converted into the Belarusian company's equity.

#### Interest rate risk

To finance its operations, Aspo Group uses both fixed-rate and floating-rate borrowings the latter of which causes an interest rate risk in Aspo Group's cash flow and profit when changes in the interest rate level take place. In addition to fixed-rate borrowings, Aspo Group uses interest rate derivatives to decrease a possible growth in future cash outflows caused by an increase in short-term market interest rates. On December 31, 2021, the Group's interest-bearing liabilities totaled EUR 185.1 (201.4) million and cash and cash equivalents stood at EUR 17.7 (32.3) million. The share of lease liabilities included in the amount of interest-bearing liabilities was EUR 21.3 (20.6) million. Aspo Group's debt portfolio is reviewed with regard to average interest rate, the duration of interest rate position and average loan maturity. On the balance sheet date, the average interest rate on interest-bearing liabilities, excluding lease liabilities, was 1.4% (1.5), the duration of interest rate position was 0.6 years (0.8), the average loan maturity was 2.7 years (2.6).

#### **SENSITIVITY TO MARKET RISKS**

Aspo Group is exposed to interest rate and currency risks via financial assets and liabilities, in the balance sheet on the reporting date. Market risks may also have an impact on Aspo Group through items other than financial instruments. The oil price has an impact on Aspo Group's financial performance through transportation costs. The Group has hedged against this risk by means of contractual clauses. The fluctuations in raw material prices for chemicals and food also affect the Group's financial performance.

The currency position varies during the financial year and, accordingly, the position included in the balance sheet on the reporting date does not necessarily reflect the situation during the financial year. The profit and loss impact of foreign currency denominated sales and purchase transactions made during the financial year is not taken into account in the sensitivity analysis.

## SENSITIVITY ANALYSIS FOR FOREIGN CURRENCY AND INTEREST RATE RISK

		2021		2020
1,000 EUR	Profit and loss	Equity	Profit and loss	Equity
Currency risk				
+ 30 % strengthening of EUR against RUB	-735	-3,809	-32	-3,012
- 30 % weakening of EUR against RUB	396	7,074	17	5,594
Interest rate risk				
Change of +100 basic points in the market interest rates	-1,469		-1,475	
Change of -100 basic points in the market interest rates	1,472		1,477	

The sensitivity analysis is used to analyze the impact of market trends on measurements. The fluctuation between the Russian ruble and euro is the most significant factor causing currency risks to the Group. In the sensitivity analysis, the effects in the statement of comprehensive income are calculated as before taxes.

The sensitivity analysis regarding changes in the euro/Russian ruble exchange rate is based on the following assumptions:

- The exchange rate change of +/-30 percentage.
- The position includes the ruble denominated financial assets and liabilities of companies that use the euro as their functional currency and the euro-denominated financial assets and liabilities of subsidiaries operating in Russia, i.e. accounts receivable and other receivables, loans and overdraft facilities used, accounts payable and other liabilities, as well as cash and cash equivalents on the reporting date.
- Future cash flows are not considered in the position.

The equity sensitivity analysis covers the equity of the Russian subsidiaries with regard to the currency risk.

The sensitivity calculation resulting from changes in interest rates is based on the following assumptions:

- The interest level changes by one percentage point.
- The position includes floating-rate interest-bearing financial liabilities and assets.
- The calculation is based on balance sheet values on the reporting date, and changes in capital during the year are not taken into account.

#### **CREDIT AND COUNTERPARTY RISKS**

The Group has credit risk from accounts receivable. Telko and Leipurin segments have an international and highly diversified customer base, and no considerable customer risk concentrations exist. ESL Shipping's accounts receivable derive from long-term customer relationships with creditworthy companies. The turnover rate of its accounts receivable is high. All segments hedge against credit risks by using, when necessary, payment terms based on advance payments and bank guarantees.

Aspo Group aims to have a low cash and cash equivalents balance. The counterparty risk is managed by selecting well-known and financially solvent domestic and international banks as counterparties. Excess funds are invested in bank deposits and short-term money market instruments. The derivative contract-based counterparty risk is managed by selecting wellknown and solvent Nordic banks as counterparties.

#### RELATED PARTIES AND MANAGEMENT COMPENSATION

The subsidiaries and associated companies, which are related parties of Aspo Group are presented in Note 1.1 Group structure, and further information about associated companies can be found in Note 3.3 Associated companies. The related parties also include key management personnel i.e., members of the Board of Directors and the Group Executive Committee and their close family members as well as any entities under their control. Information about the members of the Board and the Group Executive Committee is available in the Governance section, where also information on Aspo's hybrid bond subscribed by the related parties is presented.

#### EXPENSES FOR KEY MANAGEMENT COMPENSATION

1,000 EUR	2021	2020
Salaries and other short-term employee benefits	2,196	1,855
Post-employment benefits	518	466
Termination benefits	1,420	
Share-based payments	671	285
Total	4,805	2,606

Aki Ojanen was Aspo Group's CEO until August 15, 2021. Expenses of EUR 1.4 million were recognized in 2021 regarding Ojanen's retirement, and they are presented under Termination benefits in the table above.

The current CEO is entitled to a statutory pension, and the retirement age is determined according to the statutory earnings-related pension scheme. The period of notice applied to the employment relationship of the CEO is six months. If notice is given by the company, a severance pay corresponding to six months' salary will be paid in addition to the salary for the notice period.

#### SALARIES AND BENEFITS OF BOARD MEMBERS AND CEO

		2021		2020
1,000 EUR	Salaries and remunerations	Pensions	Salaries and remunerations	Pensions
CEO Jansson Rolf, salaries	157	26		
CEO Ojanen Aki, salaries	445		438	
CEO Ojanen Aki, bonuses	141		85	
CEO Ojanen Aki, pensions		198		188
CEO Ojanen Aki, share-based payments			468	
CEO Ojanen Aki, termination benefits	1,420			
Board of Directors:				
Westerlund Heikki, Chairman of the Board	61		26	
Nyberg Gustav, Chairman of the Board	19		70	
Kaario Mammu, Vice Chairman of the Board	53		52	
Laine Mikael	36		36	
Pöyry Salla	37		39	
Salo Risto****			12	
Vehmas Tatu	40		40	
Allam Patricia***	26			
Total	2,435	224	1,266	188

<sup>\*</sup>Chairman of the Board since April 8, 2021. Member of the Board from May 4, 2020 until April 8, 2021.

Pension benefits include both statutory and voluntary pension payments.

Aspo's former CEO Aki Ojanen had a supplementary defined contribution pension plan in which the pension was determined in accordance with the accumulated insurance savings at the time of retirement. Aki Ojanen's pension expenses related to statutory pension amounting to EUR 95 thousand and voluntary pension of EUR 103 thousand.

<sup>\*\*</sup>Chairman of the Board until April 8, 2021.

<sup>\*\*\*</sup>Member of the Board since April 8, 2021

<sup>\*\*\*\*</sup>Member of the Board until May 4, 2020

## 5.3 Share-based payments

#### SHARE-BASED PAYMENT EXPENSES RECOGNIZED

1,000 EUR	2021	2020
Recognized in employee benefit expenses	1,126	307

#### Share-based incentive plan 2021-2023

On February 11, 2021, Aspo's Board of Directors decided to continue the share-based incentive plan for the Group's key personnel and to establish a new share-based incentive plan for 2021–2023. The aim of the plan is to align the objectives of the shareholders and key employees in order to increase the value of the company in the long term, to retain key employees in the company, and to offer them a competitive reward plan based on earnings and accumulating the company's shares.

The reward to be paid under the 2021–2023 share-based incentive plan is based on the Group's earnings per share (EPS) during the 2021 financial year. The shares paid as remuneration may not be transferred during the restriction period, which will end on December 31, 2023. Participation in the scheme and obtaining rewards require that participants allocate the freely transferable company shares they hold to the plan or acquire the company's shares up to the quantity determined by the Board of Directors. The share-based incentive plan is directed at around 20 people, including the members of the Group Executive Committee. The rewards payable based on the plan correspond to a maximum total value of 204,000 Aspo Plc shares, also including the proportion to be paid in cash. The share-based incentive plan began to accumulate costs from the second quarter.

The EPS target, acting as an earnings criterion for the share-based incentive plan, was fully met during the 2021 financial year. Based on the share-based incentive plan, a total of

67,100 of treasury shares will be transferred and a maximum amount equaling the value of the shares will be paid in cash to cover taxes.

#### Restricted Share Plan 2020

On June 18, 2020, Aspo Plc's Board of Directors resolved on a new share-based incentive plan for the Group's key personnel. The reward from the Restricted Share Plan 2020 is based on the participant's valid employment or service and continuation of employment during the vesting period of 36 months and is paid in company shares and a cash contribution not exceeding the value of the shares. The rewards payable under the plan correspond to a maximum total value of 340,000 Aspo Plc shares including the proportion to be paid in cash.

The cash proportion to be paid in addition to the company's shares is intended to cover taxes and tax-like payments arising from the remuneration to the key personnel, in addition to which no other cash contributions are paid to the key personnel. If a key person resigns during the vesting period, he or she must, as a general rule, return the shares issued as a reward to the company free of charge. The shares paid as a reward may not be transferred during the vesting period, which ends three years after the transfer of the shares to the key employee. The Restricted Share Plan 2020 is directed to approximately 10 people, including the members of the Group Executive Committee.

Based on the share issue authorization of the Annual Shareholders' Meeting, Aspo Plc granted 130,000 treasury shares on June 29, 2020, and 5,000 treasury shares on August 14, 2020 to employees included in the Restricted Share Plan 2020. The shares have been transferred according to the terms of the share-based incentive plan without compensation.

### SHARE-BASED INCENTIVE PLAN

	Board decision date	Grant date	Transfer date	Number of shares granted	Share price on grant date, EUR	Share price on transfer date, EUR
Restricted share plan 2020	18.6.2020					
		24.6.2020	29.6.2020	130,000	5.84	5.85
		7.8.2020	14.8.2020	5,000	5.92	5.88
Share-based incentive plan 2021–2023	11.2.2021					
		1.4.2021		67,100	8.99	

#### Share-based incentive plans 2018-2020

The 2018–2020 share-based incentive plans have ended. There were three plans:

- Share-based incentive plan 2018–2020
- Executive Committee share-based incentive plan 2018–2020
- Restricted share-based incentive plan 2018

With regard to these plans, no treasury shares were transferred during the reporting period or comparative period as the earning criteria were not met.

#### **SHARE-BASED PAYMENTS**

The Group has share-based management incentive plans, where part of the reward is settled in shares and part in cash. These plans include net payment features for meeting withholding tax obligations. Assigned shares are measured at fair value at the time of assignment and recognized in the statement of comprehensive income as costs over the vesting period of the incentive plan. Other than market-based conditions

(e.g. profitability and profit growth target) are not included in the fair value but taken into account when determining the number of shares to which a right is assumed to be generated by the end of the vesting period. For the portion settled in shares the expense is recognized as an employee benefits expense, with a corresponding increase in equity. Also the portion paid in cash is classified as equity settled and recognized in equity at the grant date market value.

# 5.4 Contingent assets and liabilities, and other commitments

#### **OTHER COMMITMENTS**

#### Collaterals and Commitments

As part of their ordinary business activities, Aspo and some of its subsidiaries sign different kinds of agreements under which guarantees are offered to third parties on behalf of these subsidiaries. Such agreements are primarily made in order to support or improve Group companies' creditworthiness and facilitate the availability of sufficient financing.

ASPO'S YEAR 2021

### COLLATERAL FOR OWN DEBT AND OTHER COMMITMENTS

1,000 EUR	2021	2020
Mortgages given	129,000	129,000
Guarantees	12,456	16,252
Total	141,456	145,252
Other commitments	22,917	24,685

Other commitments consist mainly of commitments relating to temporary maritime personnel of time-chartered vessels.

The mortgages given are associated with loan agreements to finance certain vessel investments of ESL Shipping, and they represent the amount of mortgages as at the loan agreements' signing date. On the closing date, the corresponding loan capital was EUR 64.5 (70.3) million.

#### **CONTINGENT ASSETS AND LIABILITIES**

#### Tax positions

Due to local tax audits or clarification requests, Aspo has some uncertain tax positions, as the tax authority has summoned the company's claims for deductible items in tax returns. Concerning each case, Aspo has assessed whether the tax authority's interpretations are justified and, if necessary, adjusted the recognized amounts to correspond with the expected payable amounts. Although management believes that these cases will not result in any significant additional recognitions in addition to previously recognized amounts, the final amounts may differ from the estimated amounts.

### Legal proceedings

Aspo Group companies are parties to some legal proceedings and disputes associated with regular business operations. The financial impact of these proceedings and disputes cannot be estimated for certain but, on the basis the information available and taking into account the existing insurance cover and provisions made, Aspo management believes that they do not have any material adverse impact on the Group's financial position.

## 5.5 Events after the financial year

After the end of the financial year, ESL Shipping sold Espa, its smallest towed barge of 9,000 tonnes, built in 1987, to an Estonian buyer as part of the strategic modernization of its fleet. Sales gains of EUR 1.5 million will be recognized during the first quarter of 2022.

## 5.6 Changes in IFRS standards

#### NEW AND AMENDED STANDARDS ADOPTED DURING THE FINANCIAL YEAR

No new standards or amendments to standards have been adopted by the Group for the first time in the annual reporting period commencing January 1, 2021.

Also, the Group has not adopted the COVID 19 Related Rent Concessions Amendment to IFRS 16, which became effective on June 1, 2020, nor the related IFRS 16 standard amendment which was issued in March 2021.

## CHANGES IN IFRS STANDARDS AND IFRIC INTERPRETATIONS, THAT BECOME **EFFECTIVE EARLIEST IN THE NEXT FINANCIAL YEAR**

The Group will adopt the following changes in standards when they become effective:

- Classification of Liabilities as Current or Non-Current Amendment to IAS 1, which will become effective on January 1, 2023. The amendment clarifies that the classification of loans as current or non-current should be based on rights that are in existence at the end of the reporting period and that the classification is unaffected by management's expectations or events after the reporting date. The amendment may have an impact on the classification of Aspo's loans as current and non-current.
- Amendments to IFRS 3: Reference to the Conceptual Framework, which will become effective on January 1, 2022. The amendments update IFRS 3 so that it refers to the 2018 Conceptual Framework instead of the 1989 Framework. They also add to IFRS 3 a requirement that, for obligations within the scope of IAS 37, an acquirer applies IAS 37 to determine whether at the acquisition date a present obligation exists as a result of past events. In addition, the amendments add an explicit statement that an acquirer does not recognise contingent assets acquired in a business combination. The change may have an impact on consolidated financial statements in future financial years when business acquisitions are made.
- Amendments to IFRS 10 and IAS 28 Sale or Contribution of Assets between an Investor and its Associate or Joint Venture. The amendments to IFRS 10 and IAS 28 deal with situations where there is a sale or contribution of assets between an investor and its associate or joint venture. The effective date of the amendments has yet to be set by the IASB. Management expects that the adoption of the amendments may have an impact on the consolidated financial statements in future financial years, if such transactions occur.

- Small amendments to IAS 16 and IAS 37 standards, which become effective on January 1, 2022. Amendments to IAS 16 *Proceeds before Intended Use*, clarifies how proceeds from selling items produced before that asset is available for use should be accounted for. Amendments to IAS 37 *Onerous Contracts—Cost of Fulfilling a Contract*, clarifies the composition of costs of fulfilling a contract. These changes are not expected to have an impact on the consolidated financial statements of Aspo.
- Annual Improvements to IFRS Standards 2018–2020, most of which will become
  effective on January 1, 2022: IFRS 9 Financial instruments and IFRS 16 Leases. The
  changes are not expected to have a significant impact on the consolidated financial
  statements of Aspo.
- Amendments to IAS 1 and IFRS Practice Statement 2 Disclosure of Accounting Policies:
   A description of material accounting policy information is added to the standard.

   Accounting policy information is material when, it can reasonably be expected to influence decisions that the primary users make on the basis of those financial statements.
   Accounting policy information that relates to immaterial transactions, other events or conditions is immaterial and need not be disclosed. The Board has also developed guidance and examples to explain and demonstrate the application of the 'four-step materiality process' described in IFRS Practice Statement 2. The amendments to IAS 1 are effective on 1 January 2023. The amendments to IFRS Practice Statement 2 do not contain an effective date or transition requirements.
- Amendments to IAS 8 Definition of Accounting Estimates, which become effective on January 1, 2023. The amendments replace the definition of a change in accounting estimates with a definition of accounting estimates. Under the new definition, accounting estimates are "monetary amounts in financial statements that are subject to measurement uncertainty". However, the change will concern the following: a change in accounting estimate that results from new information or new developments is not a correction of an error, and that the effects of a change in an input or a measurement technique used to develop an accounting estimate are changes in accounting estimates if they do not result from the correction of prior period errors. These terminological changes are not expected to have any impact on Aspo's consolidated financial statements.

• Amendments to IAS 12 Deferred Tax related to Assets and Liabilities Arising from a Single Transaction. Under the amendments, an entity does not apply the initial recognition exemption for transactions that give rise to equal taxable and deductible temporary differences. The amendment may have an impact on the consolidated financial statements upon recognition of a lease liability and the corresponding right-of-use asset applying IFRS 16 at the commencement date of a lease. However, the change is not expected to have any particularly significant impact on Aspo, as the Group's lease agreements are mainly related to vessels that are within the scope of tonnage taxation, and no deferred taxes are therefore recognized on them. For Aspo Plc and the Leipurin segment, the recoverability criteria are not met regarding deferred tax receivables, which means that the amendment only concerns Telko's lease agreements. The amendments are effective on January 1, 2023, and comparative period's information is restated.

# Parent company's financial statements

# Parent company's income statement

EUR	Note	Jan 1–Dec 31, 2021	Jan 1–Dec 31, 2020
Net sales	1.1	600,500.00	600,500.00
Other operating income	1.2	671,340.89	694,585.08
Employee benefit expenses	1.3	-3,865,217.34	-2,679,933.39
Depreciation and amortization	1.4	-36,264.21	-48,021.54
Other operating expenses	1.5	-4,090,695.34	-3,236,035.38
Operating loss		-6,720,336.00	-4,668,905.23
Financial income and expenses	1.6	19,609,939.70	9,525,503.41
Profit before appropriations and taxes		12,889,603.70	4,856,598.18
Appropriations	1.7	3,030,000.00	2,360,000.00
Profit for the period		15,919,603.70	7,216,598.18

# Parent company's balance sheet

## **ASSETS**

EUR	Notes	Dec 31, 2021	Dec 31, 2020
Non-current assets			
Intangible assets	2.1	55,329.08	81,275.84
Tangible assets	2.1	80,150.78	90,468.23
Investments	2.2	83,404,469.90	83,404,469.90
Total non-current assets		83,539,949.76	83,576,213.97
Current assets			
Receivables from Group companies, non-current	2.3	102,038,786.00	113,223,786.00
Receivables from Group companies, current	2.3	15,644,787.11	10,146,054.20
Other current receivables	2.3	330,861.25	431,811.56
Cash and cash equivalents		6,040,476.12	11,884,427.87
Total current assets		124,054,910.48	135,686,079.63
		207,594,860.24	219,262,293.60

## **EQUITY AND LIABILITIES**

EUR	Notes	Dec 31, 2021	Dec 31, 2020
Equity			
Share capital	2.4	17,691,729.57	17,691,729.57
Share premium reserve	2.4	4,351,173.64	4,351,173.64
Invested unrestricted equity reserve	2.4	21,324,170.25	21,324,170.25
Retained earnings	2.4	12,363,542.64	16,087,289.61
Profit for the period		15,919,603.70	7,216,598.18
Total equity		71,650,219.80	66,670,961.25
Provisions	2.5	253,328.00	0.00
Liabilities			
Non-current liabilities			
Bonds	2.6	14,973,158.75	25,963,348.75
Hybrid bond	2.6	20,000,000.00	20,000,000.00
Loans from financial institutions	2.6	75,000,000.00	67,500,000.00
Loans from Group companies	2.6	854,000.00	2,284,571.36
Total non-current liabilities		110,827,158.75	115,747,920.11
Current liabilities			
Liabilities to Group companies	2.7	14,008,818.94	21,083,647.26
Loans from financial institutions	2.7	7,500,000.00	13,500,000.00
Accounts payable		213,911.07	174,516.62
Other liabilities		75,932.89	52,684.05
Deferred liabilities	2.7	3,065,490.79	2,032,564.31
Total current liabilities		24,864,153.69	36,843,412.24
Total liabilities		135,691,312.44	152,591,332.35
Total equity and liabilities		207,594,860.24	219,262,293.60

# Parent company's cash flow statement

EUR	Jan 1–Dec 31, 2021	Jan 1–Dec 31, 2020
Cash flows from/used in operating activities		
Operating loss	-6,720,336.00	-4,668,905.23
Adjustments to operating loss	288,247.82	46,235.94
Change in working capital	1,326,107.36	227,131.15
Interest paid	-4,240,585.92	-4,332,066.70
Interest received	1,826,814.97	1,947,089.45
Dividends received	20,900,000.00	18,100,004.80
Net cash from operating activities	13,380,248.23	11,319,489.41
Cash flows from/used in investing activities		
Investments in tangible and intangible assets		-3,075.00
Net cash used in investing activities		-3,075.00

EUR	Jan 1–Dec 31, 2021	Jan 1–Dec 31, 2020
Cash flows from/used in financing activities		
Repayment of non-current loans from Group companies	-1,430,571.36	-3,369,002.82
Proceeds from non-current loans	25,000,000.00	
Repayment of non-current loans	-17,500,000.00	
Change in non-current receivables from Group companies	11,185,000.00	7,200,000.00
Change in current receivables from Group companies	-3,828,732.91	-207,653.00
Change in current liabilities to Group companies	-7,069,550.56	12,698,536.41
Repayment of a bond loan	-11,000,000.00	
Proceeds from issuance of commercial papers	28,000,000.00	54,000,000.00
Repayment of commercial papers	-34,000,000.00	-64,000,000.00
Proceeds from Hybrid bond issue		20,000,000.00
Repayment of Hybrid bond		-25,000,000.00
Group contributions received	2,360,000.00	2,630,000.00
Dividends paid	-10,940,345.15	-6,861,938.38
Proceeds from sale of treasury shares		263,602.00
Net cash used in financing activities	-19,224,199.98	-2,646,455.79
Change in cash and cash equivalents	-5,843,951.75	8,669,958.62
Cash and cash equivalents Jan 1	11,884,427.87	3,214,469.25
Cash and cash equivalents at year-end	6,040,476.12	11,884,427.87

# Notes to the parent company's financial statements

#### **ACCOUNTING PRINCIPLES**

### **Basis of accounting**

Aspo Plc's financial statements have been compiled in accordance with Finnish Accounting Standards (FAS). The accounting principles have not changed from the previous year. Aspo Plc is the parent company of Aspo Group. All figures in the financial statements are presented in full values. When appropriate, the financial statements of Aspo Plc comply with the Group's accounting principles based on IFRS. Below are described those accounting principles in which the financial statements of Aspo Plc differ from the accounting principles of the Group. The accounting principles for the consolidated financial statements are presented in the notes to the consolidated financial statements. When compiling the financial statements, the management of the company must, in accordance with valid regulations and good accounting practice, make estimates and assumptions that affect the measurement and accruing of financial statement items. The outcome may differ from the estimates.

#### Investments

Subsidiary shares in investments in the company's non-current assets, as well as other shares and participations, are measured at the lower of the acquisition cost or the fair value.

#### Leasing

Lease payments are recognized as rent expenses during the lease period and included in other operating expenses.

#### **Provisions**

Provisions include items that are either based on contracts or otherwise binding obligations but have not yet realized. Changes in provisions are recognized in the income statement.

#### Share-based payments

In the parent company's financial statements, share-based payment expenses are recognized as expenses for the financial year, during which the obligation to pay remunerations is generated. Share-based payment expenses are recognized as provisions if the shares have not been transferred yet. The right to tax deductibility is established when the shares are transferred. The reward is settled partly in shares of the company and partly in cash, with cash being paid to fulfil the withholding tax obligation. The settlement of the reward in shares does not give rise to an accounting transaction.

#### Income taxes

The income taxes in the income statement include taxes calculated on profit for the period based on Finnish tax legislation and considering losses carried forward, as well as adjustment of taxes from previous financial years.

#### Hybrid bond

The hybrid bond is presented in the parent company's balance sheet as liabilities and the related interest is presented as financial expenses in the income statement.

ASPO'S YEAR 2021

#### Cash pool arrangement

The Group has a cash pool arrangement, to facilitate an efficient liquid asset management between the parent and its subsidiaries. The cash pool balances of the subsidiaries are presented in the parent company's balance sheet as either cash pool receivables or liabilities.

#### Measurement of financial instruments

Fair value measurement compliant with Chapter 5, section 2a of the Accounting Act is applied to the accounting treatment of financial derivatives, and changes in their fair value are entered in the income statement. Financial derivatives are measured at the market prices at the balance sheet date.

### NET SALES

EUR	2021	2020
Net sales	600,500.00	600,500.00
Distribution of net sales by market area %		
Finland	100	100

## 1.2 Other operating income

### OTHER OPERATING INCOME

EUR	2021	2020
Rental income from Group companies	625,633.46	599,145.95
Exchange rate gains	4.97	_
Other operating income	45,702.46	95,439.13
Total	671,340.89	694,585.08

## 1.3 Information about personnel and management

## EMPLOYEE BENEFIT EXPENSES

EUR	2021	2020
Wages and salaries	2,853,243.03	1,625,395.13
Share-based payments	253,328.00	526,941.00
Profit bonus paid to the personnel fund	4,704.12	9,395.39
Pension expenses	651,337.65	432,980.95
Other social security expenses	102,604.54	85,220.92
Total	3,865,217.34	2,679,933.39

## MANAGEMENT COMPENSATION

EUR	2021	2020
CEOs, salaries	604,592.91	437,654.60
CEO, share-based payments		468,392.00
CEO, bonuses	140,820.88	84,952.18
Members of the Board of Directors, remunerations	242,400.00	274,500.00
Total	987,813.79	1,265,498.78

The CEO is entitled to a statutory pension, and the retirement age is determined according to the statutory earnings-related pension scheme.

## AVERAGE NUMBER OF PERSONNEL DURING THE FINANCIAL YEAR

	2021	2020
Office staff	9	6

## DEPRECIATION AND AMORTIZATION

EUR	2021	2020
Amortization, other long-term expenditure	25,946.76	25,946.76
Depreciation, machinery and equipment	10,317.45	22,074.78
Total	36,264.21	48,021.54

## 1.5 Other operating expenses

FINANCIAL STATEMENTS

## OTHER OPERATING EXPENSES

EUR	2021	2020
Rents	881,807.87	871,838.56
Administration and consultancy services	2,261,134.39	1,628,243.09
Other expenses	947,753.08	735,953.73
Total	4,090,695.34	3,236,035.38

## AUDITOR'S FEES

EUR	2021	2020
Audit fees	37,000.00	37,000.00
Other services	125,900.00	
Total	162,900.00	37,000.00

The authorized public accountant firm Deloitte Oy is the company's auditor. The audit fee was EUR 37 (37) thousand. Other fees consist of services related to sustainability.

## FINANCIAL INCOME AND EXPENSES

EUR	2021	2020
Financial income		
Dividend income		
From Group companies	21,900,000.00	12,100,000.00
From others		4.80
Total	21,900,000.00	12,100,004.80
Other interest and financial income		
From Group companies	1,826,616.38	1,937,186.12
Exchange rate gains	547.63	
From others	241.46	1,067.00
Total	1,827,405.47	1,938,253.12
Total financial income	23,727,405.47	14,038,257.92
Financial expenses		
Impairment loss on non-current investments		
Impairment loss on shares		-22,200.81
Interest expenses and other financial expenses		
To Group companies	-29,817.49	-61,728.46
To others	-4,087,648.28	-4,428,825.24
Total	-4,117,465.77	-4,490,553.70
Total financial expenses	-4,117,465.77	-4,512,754.51
Total financial income and expenses	19,609,939.70	9,525,503.41

## 1.7 Appropriations

## APPROPRIATIONS

EUR	2021	2020
Group contributions received	3,030,000.00	2,360,000.00
Total	3,030,000.00	2,360,000.00

## **INTANGIBLE AND TANGIBLE ASSETS 2021**

EUR	Intangible rights	Other long-term expenditure	Total intangibles	Land	Buildings	Machinery and equipment	Other tangible assets	Total tangibles
Acquisition cost, Jan. 1	201,058.04	135,459.44	336,517.48	1,387.55	12,142.02	170,841.18	73,097.83	257,468.58
Additions								
Acquisition cost, Dec. 31	201,058.04	135,459.44	336,517.48	1,387.55	12,142.02	170,841.18	73,097.83	257,468.58
Accumulated depreciation, Jan. 1	-201,058.04	-54,183.60	-255,241.64		-12,142.02	-154,858.33		-167,000.35
Depreciation and amortization for the period		-25,946.76	-25,946.76			-10,317.45		-10,317.45
Accumulated depreciation, Dec. 31	-201,058.04	-80,130.36	-281,188.40		-12,142.02	-165,175.78		-177,317.80
Carrying amount, Dec. 31, 2021	0.00	55,329.08	55,329.08	1,387.55	0.00	5,665.40	73,097.83	80,150.78

## **■ INTANGIBLE AND TANGIBLE ASSETS 2020**

EUR	Intangible rights	Other long-term expenditure	Total intangibles	Land	Buildings	Machinery and equipment	Other tangible assets	Total tangibles
Acquisition cost, Jan. 1	201,058.04	135,459.44	336,517.48	1,387.55	12,142.02	167,766.52	73,097.83	254,393.92
Additions					-	3,075.00		3,075.00
Acquisition cost, Dec. 31	201,058.04	135,459.44	336,517.48	1,387.55	12,142.02	170,841.52	73,097.83	257,468.92
Accumulated depreciation, Jan. 1	-201,058.04	-28,236.84	-229,294.88		-12,142.02	-132,783.89		-145,138.69
Depreciation and amortization for the period		-25,946.76	-25,946.76			-22,074.78		-22,074.78
Accumulated depreciation, Dec. 31	-201,058.04	-54,183.60	-255,241.64		-12,142.02	-154,858.67		-167,000.69
Carrying amount, Dec. 31, 2020	0.00	81,275.84	81,275.84	1,387.55	0.00	15,982.85	73,097.83	90,468.23

## 2.2 Investments

## SIJOITUKSET

EUR	Subsidiary shares	Other shares	Total
Carrying amount, Jan. 1	83,243,469.45	161,000.45	83,404,469.90
Kirjanpitoarvo 31.12.2021	83,243,469.45	161,000.45	83,404,469.90
Carrying amount, Jan. 1	83,243,469.45	183,201.26	83,426,670.71
Impairment loss		-22,200.81	-22,200.81
Carrying amount, Dec. 31, 2020	83,243,469.45	161,000.45	83,404,469.90

Subsidiaries of Aspo Oyj	Share
ESL Shipping Ltd, Helsinki	100%
Telko Ltd, Espoo	100%
SuHi- Suomalainen Hiili Oy, Helsinki	100%
Leipurin Plc, Helsinki	100%
Kauko Ltd, Helsinki	100%
Aspo Services Ltd, Helsinki	100%

## NON-CURRENT RECEIVABLES

EUR	2021	2020
Receivables from Group companies		
Loan receivables	102,038,786.00	113,223,786.00
Total	102,038,786.00	113,223,786.00
Total non-current receivables	102,038,786.00	113,223,786.00

## CURRENT RECEIVABLES

EUR	2021	2020
Receivables from Group companies		
Dividend receivables	8,000,000.00	7,000,000.00
Group contribution receivables	3,030,000.00	2,360,000.00
Cash pool receivables	4,614,787.11	786,054.20
Total	15,644,787.11	10,146,054.20
Other receivables	128,145.77	140,003.20
Deferred receivables		
Interest	6,492.36	5,901.86
Personnel costs	1,335.81	
Other deferred receivables	194,887.31	285,906.50
Total	202,715.48	291,808.36
Total current receivables	15,975,648.36	10,577,865.76

## 2.4 Equity

## EQUITY

EUR	2021	2020
Share capital, Jan. 1	17,691,729.57	17,691,729.57
Share capital, Dec. 31	17,691,729.57	17,691,729.57
Share premium reserve, Jan. 1	4,351,173.64	4,351,173.64
Share premium reserve, Dec. 31	4,351,173.64	4,351,173.64
Invested unrestricted equity reserve, Jan. 1	21,324,170.25	21,316,587.98
Share-based payments, gain on sale of treasury shares		7,582.27
Invested unrestricted equity reserve, Dec. 31	21,324,170.25	21,324,170.25
Retained earnings, Jan. 1	23,303,887.79	22,693,208.26
Share-based payments		256,019.73
Dividend distribution	-10,940,345.15	-6,861,938.38
Retained earnings, Dec. 31	12,363,542.64	16,087,289.61
Profit for the period	15,919,603.70	7,216,598.18
	71,650,219.80	66,670,961.25

## CALCULATION REGARDING DISTRIBUTABLE EQUITY

EUR	2021	2020
Invested unrestricted equity reserve	21,324,170.25	21,324,170.25
Retained earnings	12,363,542.64	16,087,289.61
Profit for the period	15,919,603.70	7,216,598.18
Total	49,607,316.59	44,628,058.04

#### PROVISIONS

EUR	2021	2020
Share based incentive plan	253,328.00	
Total	253,328.00	

## 2.6 Non-current liabilities

#### NON-CURRENT LIABILITIES

EUR	2021	2020
Bonds	14,973,158.75	25,963,348.75
Hybrid bond	20,000,000.00	20,000,000.00
Loans from financial institutions	75,000,000.00	67,500,000.00
Yhteensä	109,973,158.75	113,463,348.75
Liabilities to Group companies		
Loans	854,000.00	2,284,571.36
Total	854,000.00	2,284,571.36
Total non-current liabilities	110,827,158.75	115,747,920.11

#### LIABILITIES MATURING AFTER FIVE YEARS

EUR	2021	2020
Loans	10,000,000.00	

On April 30, 2020, Aspo Plc issued a EUR 20 million hybrid bond. The bond has no maturity, but the company may exercise an early redemption option after two years. The coupon rate of the bond is 8.75% per annum.

On September 25, 2019, Aspo Plc issued a EUR 15 million unsecured private placement bond as part of the group bond of EUR 40 million guaranteed by Garantia Insurance Company. The bond pays fixed interest rate and matures on September 25, 2024.

Aspo Plc refinanced a bilateral bank loan of EUR 15 million, about to mature in 2022, with a new loan agreement which will mature in 2025. The agreement also includes a oneyear extension option. In addition, the company repaid an EUR 11 million private placement bond issued in 2015 and signed a new bilateral loan agreement of EUR 10 million. The loan period is six years, and the agreement includes a one-year extension option.

## CURRENT LIABILITIES

EUR	2021	2020
Loans from financial institutions	2,500,000.00	2,500,000.00
Commercial papers	5,000,000.00	11,000,000.00
Total	7,500,000.00	13,500,000.00

EUR	2021	2020
Liabilities to Group companies		
Loans	2,428,571.36	1,428,571.44
Cash pool accounts	11,508,185.73	19,644,520.19
Accounts payable	66,783.98	
Deferred liabilities	5,277.87	10,555.63
Total	14,008,818.94	21,083,647.26
Deferred liabilities		
Interest	1,297,483.95	1,425,136.34
Personnel expenses	787,194.52	481,030.93
Other	980,812.32	126,397.04
Total	3,065,490.79	2,032,564.31

## 2.8 Guarantees and contingent liabilities

## FUTURE LEASE PAYMENTS

EUR	2021	2020
Payable within one year	82,304.99	124,366.24
Payable later	89,585.06	164,087.69
Total	171,890.05	288,453.93

## OTHER RENTAL LIABILITIES

EUR	2021	2020
Payable within one year	1,049,882.04	1,038,929.12
Payable later	1,375,138.79	2,038,514.46
Total	2,425,020.83	3,077,443.58

## GUARANTEES ON OWN BEHALF

EUR	2021	2020
Guarantees	94,911.34	101,823.84
Total	94,911.34	101,823.84

## GUARANTEES ON BEHALF OF GROUP COMPANIES

EUR	2021	2020
Guarantees	76,869,557.36	86,128,408.77
Total	76,869,557.36	86,128,408.77

# Auditor's report

## To the Shareholders' Meeting of Aspo Oyi

### REPORT ON THE AUDIT OF FINANCIAL STATEMENTS

#### Opinion

We have audited the financial statements of Aspo Oyj (business identity code 1547798-7) for the year ended 31 December, 2021. The financial statements comprise the consolidated statement of financial position, statement of comprehensive income, statement of changes in equity, statement of cash flows and notes, including a summary of significant accounting policies, as well as the parent company's balance sheet, income statement, cash flow statement and notes to the financial statements.

#### In our opinion

• the consolidated financial statements give a true and fair view of the group's financial performance and financial position in accordance with International Financial Reporting Standards (IFRS) as adopted by the EU; and

• the financial statements give a true and fair view of the parent company's financial performance and financial position in accordance with the laws and regulations governing the preparation of financial statements in Finland and comply with statutory requirements.

Our opinion is consistent with the additional report submitted to the Audit Committee.

### Basis for opinion

We conducted our audit in accordance with good auditing practice in Finland. Our responsibilities under good auditing practice are further described in the Auditor's Responsibilities for the Audit of Financial Statements section of our report.

We are independent of the parent company and of the group companies in accordance with the ethical requirements that are applicable in Finland and are relevant to our audit, and we have fulfilled our other ethical respon-

sibilities in accordance with these requirements.

According to our best knowledge and understanding all services other than the statutory audit we have provided for parent company and group companies comply with regulations governing the services other than the statutory audit in Finland. We have not provided any prohibited non-audit services re-ferred to in Article 5(1) of regulation (EU) 537/2014. All services other than the statutory audit which we have provided have been disclosed in note 3.5. to the consolidated financial statements and in note 1.5 to the parent company's financial statements.

We believe that the audit evidence we have obtained is sufficient and appropriate to provide a basis for our opinion.

#### **Key audit matters**

Key audit matters are those matters that, in our professional judgment, were of most significance in our audit of the financial statements of the current period. These matters were addressed in the context of our audit of the financial statements as a whole, and in forming our opinion thereon, and we do not provide a separate opinion on these matters.

(Translation from the Finnish original)

We have also addressed the risk of management override of internal controls. This includes consideration of whether there was evidence of management bias that represented a risk of material misstatement due to fraud.

#### Key audit matter How our audit addressed the key audit matter

#### Goodwill impairment testing

We refer to the Aspo Oyj's consolidated financial statements' note 4.3.

Consolidated financial statements as of 31.12.2021 includes Goodwill amounting to EUR 38,3 million (EUR 46,2 million). Management has conducted goodwill impairment testing and as a result of the testing conducted has accounted for impairment over goodwill amounting EUR 7,8 million as at 31.12.2021.

Goodwill impairment testing requires substantial management judgment over the recoverable amounts which are for example associated to following assumptions and estimates:

- estimations over the projected future cash flow:
- long term growth assumptions; and
- applied discount rate.

Further details over the goodwill impairment testing conducted by the management is presented in the note 4.3. within the consolidated financial statements.

This matter is regarded as significant risk of material misstatement in accordance with EU Audit Regulation (537/2014) Article 10 paragraph 2 c.

As part of our audit procedures we have critically evaluated the estimates over the future recoverable cash flows and we have compared. that the forecasts used in the impairment tests are based on approved long-term forecast and budgets approved. We have assessed appropriateness of impairment testing calculations.

We have assessed the impairment testing of goodwill booked to the consolidated financial statements as at 31.12.2021 by:

- evaluating the key assumptions applied per segment
- assessing the growth estimates and comparing them to historical performance
- comparing applied discount rates to independent third party sources
- assessing the sensitivity analysis over the long term assumptions and discount rate.
- We have used Deloitte's fair value specialist to ensure that the discount rates and longterm growth assumptions are in line with the market information.

We have also assessed the sensitivity analysis, which is disclosed in the consolidated financial statements note 4.3, for the factors where a reasonably possible change in certain variables could lead to significant impairment.

## Key audit matter

## How our audit addressed the key audit matter

## Revenue recognition (continuing operations)

We refer to the consolidated financial statements' note 3.1

In the financial year 2021 Aspo Group's revenue from continuing operations amounted to EUR 573,3 million (EUR 474,3 million), which mainly consists of sale of goods, but also from services sold to customers.

Minor part of the revenue consists of revenue recognized from order customer specific projects on which revenue is recognized over time in Leipurin-segment.

Revenue from sale of goods is recognized when the control of the underlying products have been transferred to the customer. Revenue from services is recognized after the service has been rendered.

Revenue is the Group's key performance indicator, which may be an incentive for premature revenue recognition.

We have assessed the internal controls of Aspo Group's information technology systems relating to sales process and revenue recognition focusing of access controls and change management controls.

We have assessed the design of main controls relating to major revenue streams and assessed the operating effectiveness of these controls.

We have assessed the compliance of company's accounting policies over revenue recognition and comparison with applicable accounting standards.

We have audited correctness of timing and amounts of revenue recognized based on samples and substantive analytical audit procedures and comparison with applicable accounting standards.

As part of our audit of revenue recognition policies we have compared sales transactions in the bookkeeping records against customer contracts and verification of acceptance of deliveries.

We have assessed appropriateness and adequacy of consolidated financial statement notes related to revenue.

We have not identified significant risks of material misstatement in accordance with EU Audit Regulation (537/2014) Article 10 paragraph 2 c in the parent company's financial statements.

The Board of Directors and the Chief Executive Officer are responsible for the preparation of consolidated financial statements that give a true and fair view in accordance with International Financial Reporting Standards (IFRS) as adopted by the EU, and of financial statements that give a true and fair view in accordance with the laws and requlations governing the preparation of financial statements in Finland an comply with statutory requirements. The Board of Directors and the Chief Executive Officer are also responsible for such internal control as they determine is necessary to enable the preparation of financial statements that are free from material misstatement, whether due to fraud or error.

In preparing the financial statements, the Board of Directors and the Chief Executive Officer are responsible for assessing the parent company's and the group's ability to continue as going concern, disclosing, as applicable, matters relating to going concern and using the going concern basis of accounting. The financial statements are prepared using the going concern basis of accounting unless there is an intention to liquidate the parent company or the group or cease operations, or there is no realistic alternative but to do so.

## Auditor's responsibilities in the audit of financial statements

Our objectives are to obtain reasonable assurance on whether the financial statements as a whole are free from material misstatement, whether due to fraud or error, and to issue an auditor's report that includes our opinion. Reasonable assurance is a high level of assurance, but is not a guarantee that an audit conducted in accordance with good auditing practice will always detect a material misstatement when it exists. Misstatements can arise from fraud or error and are considered material if, individually or in aggregate, they could reasonably be expected to influence the economic decisions of users taken on the basis of the financial statements.

As part of an audit in accordance with good auditing practice, we exercise professional judgment and maintain professional skepticism throughout the audit. We also:

- Identify and assess the risks of material misstatement of the financial statements. whether due to fraud or error, design and perform audit procedures responsive to those risks, and obtain audit evidence that is sufficient and appropriate to provide a basis for our opinion. The risk of not detecting a material misstatement resulting from fraud is higher than for one resulting from error, as fraud may involve collusion, forgery, intentional omissions, misrepresentations, or the override of internal control.
- Obtain an understanding of internal control relevant to the audit in order to design audit procedures that are appropriate in

- the circumstances, but not for the purpose of expressing an opinion on the effectiveness of the parent company's or the group's internal control.
- Evaluate the appropriateness of accounting policies used and the reasonableness of accounting estimates and related disclosures made by management.
- Conclude on the appropriateness of the Board of Directors' and the Chief Executive Officer use of the going concern basis of accounting and based on the audit evidence obtained, whether a material uncertainty exists related to events or conditions that may cast significant doubt on the parent company's or the group's ability to continue as a going concern. If we conclude that a material uncertainty exists, we are required to draw attention in our auditor's report to the related disclosures in the financial statements or, if such disclosures are inadequate, to modify our opinion. Our conclusions are based on the audit evidence obtained up to the date of our auditor's report. However, future events or conditions may cause the company to cease to continue as a going concern.
- Evaluate the overall presentation, structure and content of the financial statements, including the disclosures, and whether the financial statements represent the underlying transactions and events so that the financial statements give a true and fair view.
- Obtain sufficient appropriate audit evidence regarding the financial information of the entities or business activities within the group to express an opinion on the consolidated financial statements. We are responsible for the direction, supervision and per-

formance of the group audit. We remain solely responsible for our audit opinion.

We communicate with those charged with governance regarding, among other matters, the planned scope and timing of the audit and significant audit findings, including any significant deficiencies in internal control that we identify during our audit. We also provide those charged with governance with a statement that we have complied with relevant ethical requirements regarding independence, and communicate with them all relationships and other matters that may reasonably be thought to bear on our independence, and where applicable, related safeguards.

From the matters communicated with those charged with governance, we determine those matters that were of most significance in the audit of the financial statements of the current period and are therefore the key audit matters. We describe these matters in our auditor's report unless law or regulation precludes public disclosure about the matter or when, in extremely rare circumstances, we determine that a matter should not be communicated in our report because the adverse consequences of doing so would reasonably be expected to outweigh the public interest benefits of such communication.

### OTHER REPORTING REQUIREMENTS

## Information on our audit engagement

We have been appointed as auditors by the Shareholders' Meeting of Aspo Oyj on 4 May 2020, and our appointment represents a total period of uninterrupted engagement of 2 years.

#### Other information

The Board of Directors and the Chief Executive Officer are responsible for the other information. The other information comprises information included in the report of the Board of Directors and in the Aspo's Year 2021 publication but does not include the financial statements and our report thereon. We obtained the report of the Board of Directors prior to the date of the auditor's report, and the Aspo's Year 2021 publication is expected to be made available to us after the date of the auditor's report.

Our opinion on the financial statements does not cover the other information.

In connection with our audit of the financial statements, our responsibility is to read the other information identified above and, in doing so, consider whether the other information is materially inconsistent with the financial statements or our knowledge obtained in the audit, or otherwise appears

to be materially misstated. With respect to report of the Board of Directors, our responsibility also includes considering whether the report of the Board of Directors has been prepared in accordance with the applicable laws and regulations.

In our opinion, the information in the report of the Board of Directors is consistent with the information in the information in the financial statements and the report of the Board of Directors has been prepared in accordance with the applicable laws and regulations.

If, based on the work we have performed, we conclude that there is a material misstatement in of the information included in the report of the Board of Directors, we are required to report this fact. We have nothing to report in this regard.

Helsinki, 16 February 2022

Deloitte Oy Audit Firm

Jukka Vattulainen Authorised Public Accountant (KHT)

# Information for investors

#### ASPO PLC'S INVESTOR RELATIONS

The disclosure policy of Aspo Plc describes the general principles and procedures that the Company adheres to in its communication with the capital markets and its main stakeholders. The disclosure policy can be found on company's website.

The key principles of Aspo's investor communications are transparency, accuracy and fairness. Aspo meets and proactively interacts with the capital markets and the media. The aim of Aspo's communications is to support the fair value of the Company's shares by providing the capital markets with correct, sufficient and relevant information on Aspo's operations, strategy, targets, operational environment and financial position.

Aspo's Investor communications manages the arrangements of the Capital Markets Days and other events for investors and analysts, and analyzes market information and investor feedback for the use of Aspo Group's management and Board of Directors.

#### SILET PERIOD

Aspo has adopted a silent period of 30 days prior to the publication of results. During this period, no comments on the financial situation, company's outlook or estimates will be made. During this period, the company does not meet investors, analysts or media in events where these issues are discussed.

#### **FURTHER INVESTOR INFORMATION**

Aspo's website at www.aspo.com offers also versatile further investor information, such as the latest share information and consensus

estimates based on expectations and predictions by the analysts following Aspo. At the web address www.aspo.com it is also possible to order all stock exchange releases and press releases to your e-mail.

#### **ANNUAL SHAREHOLDERS' MEETING**

The Annual Shareholders' Meeting will be held on Wednesday, April 6, 2022 at 10 a.m. at FliK Studio Eliel at Sanomatalo, Helsinki. The shareholders can only participate in the Annual Shareholders' Meeting and exercise shareholder's rights by voting in advance and by submitting counterproposals and/or asking questions in advance. It is not be possible to attend in the meeting in person. More detailed instructions for shareholders are provided in the notice of the meeting which was released on March 9, 2022.

A shareholder wishing to participate in the Annual Shareholders' Meeting by voting in advance shall register for the Annual Shareholders' Meeting and vote in advance no later than on March 30, 2022, at 4.00 p.m. by which time the registration and votes must be received. A proxy form and advance voting form will be available on the company's website at www.aspo.com/shareholdersmeeting on March 15, 2022, at the latest.

#### **DIVIDEND PAYMENTS**

The Board of Directors proposes to the Annual Shareholders' Meeting of Aspo Plc to be held on April 6, 2022, that EUR 0.23 per share be distributed in dividends for the 2021 financial year, and that no dividend will be paid for shares held by Aspo Plc. The dividend EUR

0.23 per share will be paid to shareholders who are registered in the shareholders' register maintained by Euroclear Finland Oy on the record date of April 8, 2022. The Board of Directors proposes that the dividend will be paid on April 19, 2022.

Furthermore, the Board of Directors proposes that the Annual Shareholders' Meeting authorizes the Board of Directors to decide, at a later date, on the distribution of an aggregate maximum of EUR 0.22 per share as dividend and/or as equity repayment from the invested unrestricted equity reserve. The authorization shall be in force until the next Annual Shareholders' Meeting. The Board of Directors will decide in its meeting agreed to be held on November 2, 2022, of the second dividend distribution and/or equity repayment, an aggregate maximum of EUR 0.22 per share, which would be paid in November 2022 to shareholders who are registered in the shareholders' register maintained by Euroclear Finland Oy on the record date...

#### **FINANCIAL REPORTING IN 2022**

- Financial Statement Release on February 16, 2022
- Financial Statements and Sustainability report 2021 on March 11, 2022
- Interim Report for January–March on Wednesday, May 4, 2022
- Half Year Financial Report for January–June on Wednesday, August 10, 2022
- Interim Report for January–September on Wednesday, November 2, 2022

Aspo's financial information is published on the company's website at www.aspo.com, including financial statements, interim reports, half year financial reports and stock exchange releases in Finnish and in English. Reports can also be ordered by phone +358 9 521 41 00 or by e-mail from viestinta@aspo.com.

#### CONTACT INFORMATION

For any further information concerning Aspo's investor relations issues, please contact:

Rolf Jansson, CEO Tel. +358 9 521 40 00 rolf.jansson@aspo.com

Keijo Keränen, Group Treasurer Tel. +358 9 521 40 35 keijo.keranen@aspo.com

Arto Meitsalo, CFO Tel. +358 9 521 40 20 arto.meitsalo@aspo.com

#### **BASIC SHARE INFORMATION**

- Listed on: Nasdag Helsinki Ltd
- Industry sector: Industrials
- Category: Mid Cap
- Trading code: ASPO
- ISIN code: FI0009008072

## **ASPO PLC**

P.O. Box 499, Mikonkatu 13 A FI-00101 Helsinki Tel. +358 9 5211 Fax +358 9 521 49 99 www.aspo.com



## **ESL SHIPPING**

www.eslshipping.com

## **TELKO**

www.telko.com

## **LEIPURIN**

www.leipurin.com

## KAUKO

www.kauko.com

Print: Premedia Helsinki

Paper: Scandia White, cover 240 g and inner pages 120 g

Design: Avidly

FSC-certified paper has been used on the printed version of this document.